

Lane County

Tax Distribution Detail

For July 1 - 31, 2022

Funds Distributed on August 12, 2022





To all Lane County Taxing Districts:

Below is a summary, and detailed documents, showing the amount paid to your district either by LGIP deposit or by ACH on August 12, 2022 for taxes collected 07/01/22 through 07/31/22.

The summary sheets are in alphabetical order however you may notice we have combined information for those of you who collect for multiple districts.

To find your detailed Fund Revenue Distribution sheet(s), please do a search (Ctrl+F) for your specific identifying fund-code located to the left of your district name. If you need to search for multiple districts, utilize Adobe's prior screen navigation keyboard shortcut (Alt + Left Arrow) which acts as a browser "back" button.

These reports are also available on our website at https://lanecounty.org/cms/One.aspx?
portalId=3585881&pageId=4082568

If you have any questions please contact:

• Kozue Perrault at kozue.perrault@lanecountyor.gov

^{*}Please note: Since early 2017, Lane County has posted all tax distribution reports online. Please note that Lane County will no longer be providing year end summary reports. All distribution information will be available at our website anytime. Please contact us if you need any assistance navigating to our website or obtaining your districts detailed information.



	Fund-Code	District Name	Tax Distribution	CG UR Taxes	<u>Total</u>
45-4872 Rehal Schaml Dismict 52 73,078.05 73,079.05 <td>45-4114</td> <td>Alsea School District 7J</td> <td>48.97</td> <td>-</td> <td>48.97</td>	45-4114	Alsea School District 7J	48.97	-	48.97
47-429. Blachk School District S2 Bend 23,812.22 . 23,812.22 45-090. Bluck Pver Water District 87,55 . 13,966.6 57-0705. Bluc Rver Water District 87,55 . .87,55 50-900. Cloburg Urban Renewal 1,631.52 . .16,15.23 50-901. City of Cottage Grove 20,999.35 .12.9 .21,000.64 50-901. City of Cottage Grove 4,516.22 . .4516.22 50-903. City of Cottage Grove 4,516.22 . .4516.22 50-903. City of Engene .544.999.98 . .549.999.98 50-903. Engene Urban Renewal Riverfrost 11,815.24 . .01,608.79 50-903. Engene Urban Renewal Riverfrost 11,815.94 . .01,608.79 50-903. Engene II Dan Renewal Riverfrost 11,815.94 . .02,009.00 50-903. Engene ID Dan Ga .00,009.00 .00,009.00 .00,009.00 .00,009.00 .00,009.00 .00,009.00 .00,009.00 .00,009.00	60-6004	Bailey Spencer Rural Fire Protection District	616.89	-	616.89
45-4090 Blachly School District 1,306.66 0. 3,306.66 67-6705 Blee River Water District 87.55 - 87.55 5-0505 City of Cobung 3,409.34 - 3,409.34 5-0506 Cobung Urban Renewal 1,611.52 - 1,611.52 5-0506 Cobung Urban Renewal 4,516.22 - 4,516.22 5-0405 City of Corage Growe 20,999.35 1,29 20,000.64 5-0415 City of Flagues 44,162.2 - 4,162.2 5-0416 Creswell Urban Renewal 11,005.79 - 10,005.79 5-0410 Creswell Urban Renewal Downtown 10,005.79 - 10,005.79 5-0501 Eagene Urban Renewal Riverfront 11,815.94 - 11,815.94 5-0501 Eagene Urban Renewal Riverfront 11,815.94 - 10,005.79 5-0501 Eagene Urban Renewal Riverfront 11,815.94 - 1,007.79 5-0501 Eagene Urban Renewal Diversity 0,077 - 0,077 5-0502<	45-4052		73,078.05	-	,
67-6705 Blue River Water District 87.55 - 87.55 50-5005 City of Coburg 3.409.34 - 3.409.34 50-5006 City of Coburg 1,613.52 - 1,613.52 50-5010 City of Cottage Grove 20,999.35 1,29 21,000.64 50-5105 Ciewell 4,516.22 - 4,516.22 50-5106 Ciewell Urban Renewal 47.12 - 47.12 50-5307 Liegene Urban Renewal Downtown 10,005.79 - 10,005.79 50-5030 Liegene Urban Renewal Riverfront 11,815.94 - 10,005.79 50-5030 Liegene I Dagene	47-4521	Bethel School District 52 Bond	23,812.22	-	23,812.22
50.5005 City of Coburg 3,409.34 - 3,409.34 50.5000 Coburg Urban Renewal 1,631.52 - 1,631.52 50.5010 City of Cottage Grove 20,999.35 1,29 21,000.44 50.5105 City of Creswell 4,516.22 - 4,516.22 50.5100 Crewell Urban Renewal 47.12 - 4,516.22 50.5101 City of Engene 54.999.98 - 4,516.22 50.5010 Eugene Urban Renewal Downtown 11,000.579 - 11,000.579 50.5031 Eugene Urban Renewal Riverfront 11,815.94 - 11,815.94 50.5032 Eugene Urban Renewal Riverfront 0.36 - 0.07 50.5033 Eugene TD3-60 0.47 - 0.07 50.5036 Eugene TD3-60 0.47 - 0.07 50.5036 Eugene TD3-60 0.47 - 0.02 50.9037 City of Eugene-Eug9-30-6TD 0.01 - 0.02 50.9038 Eugene Tban Eugene-Eug9-30-6TD	45-4090	Blachly School District	1,396.66	-	1,396.66
50-5006 Coburg Urban Renewal 1,631.52 - 1,631.52 50-5010 City of Cotaseg Grove 20,999.55 1,29 21,000.44 50-5106 Cry of Creswell 45,162.22 - 4,516.22 50-5106 Cry of Creswell Urban Renewal 47,12 - 47,12 50-5106 Cry of Eugene 544,999.98 - 544,999.98 50-5013 Eugene Urban Renewal Downtown 10,605.79 - 10,605.79 50-5031 Eugene Urban Renewal Riverfront 11,815.94 - - 0,605.79 50-5030 Eugene Urban Renewal Riverfront 11,815.94 - 0,77 - 0,77 0,9 0,0 0,0 0,0 0,0 0,0 0,0 0,0 0,0 0,0 0,0 0,0 0,0 0,0	67-6705	Blue River Water District	87.55	-	87.55
50-5010 City of Cottage Grove 20,999.55 1.29 21,000.64 50-5015 City of Creswell 4,516.22 - 4,516.22 50-5016 Cive Creswell Urban Renewal 47.12 - 47.12 50-5030 City of Eugene 544,999.98 - 544,999.98 50-5031 Eugene Urban Renewal Riverfront 11,815.94 - 11,815.94 50-5033 Eugene Urban Renewal Riverfront 0.36 - 0.36 50-5036 Eugene Tax 13 0.77 - 0.73 50-5036 Eugene Tax 13 0.47 - 0.47 50-5039 City of Eugene-Euge9-05 0.01 - 0.00 50-5031 City of Eugene-Euge9-05 0.01 - 0.01 50-5032 City of Florence 12,149.13 - 12,149.13 50-5035 City of Florence 673.03 - 12,341.65 50-5035 City of Lowell 673.03 - 12,341.65 50-5035 City of Lowell 673.03	50-5005	City of Coburg	3,409.34	-	3,409.34
50-5015 City of Creswell Uban Renewal 4,516.22 - 4,516.22 - 4,516.22 - 4,516.22 - 4,516.22 50-160 Creswell Uban Renewal Downtown 471.22 - 4,718.22 - 4,718.22 - 4,718.29 50-503 Eugene Urhan Renewal Downtown 10,065.79 - 10,065.79 - 10,065.79 - 10,065.79 - 10,065.79 - 10,065.79 - 0.07 0.07 0.07 0.07 0.07	50-5006	Coburg Urban Renewal	1,631.52	-	1,631.52
50-5160 Cresswell Urban Renewal 47.12 - 47.12 50-5030 City of Eugene 544,999.98 - 544,999.98 50-5031 Eugene Urban Renewal Downtown 11,815.94 - 11,815.94 50-5032 Eugene Urban Renewal Riverfront 11,815.94 - 0.06 50-5036 Eugene In Comment - 0.077 - 0.077 50-5036 Eugene Tax 13 0.077 - 0.077 50-5038 City of Eugene-Eug93-06 0.01 - 0.01 50-5039 City of Florence 12,149.13 - 12,149.13 50-5040 City of Florence 12,149.13 - 12,149.13 50-5055 City of Lowell 673.03 - 6,231.65 50-5055 City of Suringfield 473.872 - 4,738.72 50-5055 City of Springfield Downtown UR 4,738.72 - 147.464.92 50-5057 Colven Rural Fire Protection District 110.11 - 110.11 50-5058	50-5010	City of Cottage Grove	20,999.35	1.29	21,000.64
50-5030 City of Eugene 544,999.98 - 544,999.98 50-5031 Eugene Urban Renewal Downtown 10,605.79 - 10,605.79 50-5032 Eugene IO 0.36 - 0.58 50-5035 Eugene Tosa 13 0.77 - 0.77 50-5038 Eugene TD93-06 0.47 - 0.47 50-5039 City of Eugene-Eug93-06TD 0.02 - 0.02 50-5040 City of Eugene-Eug93-06TD 0.01 - 0.01 50-5051 City of Eugene-Eug97-05 0.01 - 0.01 50-5052 City of Florence 12,141.33 - 12,141.31 50-5055 City of Junction City 12,341.65 - 12,341.65 50-5050 City of Cokridge 4,738.72 - 4,738.72 50-5055 City of Springfield Downtown UR 4,434.68 - 4,434.68 50-5056 City of Springfield Downtown UR 3,380.96 - 3,380.96 81-8101 Lane County Metropolitan Wester Date <td>50-5015</td> <td></td> <td>4,516.22</td> <td>-</td> <td>4,516.22</td>	50-5015		4,516.22	-	4,516.22
59-5031 Eugene Urban Renewal Riverfront 11,815.94 - 11,815.94	50-5160	Creswell Urban Renewal	47.12	-	47.12
59-0303 begine Urbain Renewal Riverfront 11,815.94 co. - 11,815.94 co. - 0.036 co. - 0.036 co. - 0.036 co. - 0.036 co. - 0.037 co. 0.077 co. 0.077 co. 0.077 co. 0.077 co. 0.077 co. 0.077 co. 0.000 c	50-5030		544,999.98	-	544,999.98
50-5037 Pagene 10 0.36 - 0.37 50-5036 Engene Tax 13 0.77 - 0.75 50-5036 Engene TD93-06 0.47 - 0.47 50-5039 City of Fagene-Eug93-06TD 0.01 - 0.00 50-5030 City of Fagene-Eug93-05 0.01 - 0.01 50-5040 City of Junction City 12,341.65 - 12,341.65 50-5040 City of Junction City 673.03 - 673.03 50-5050 City of Lowell 673.03 - 673.03 50-5050 City of Oakridge 4,738.72 - 4,738.72 50-5050 City of Springfield Downtown UR 3,380.96 - 4,738.72 50-5050 Springfield Downtown UR 3,380.96 - 3,380.96 81-8101 Lane County Metropolitan WN Ser District 10.10 - 0.10 50-5050 City of Venat 7,193.71 - 7,193.71 50-506 Springfield Downtown UR 3,380.96 - 3,380.96 81-8101 Lane County Metropolitan WN Ser District 10.10 - 0.10 50-5065 City of Ve		· · · · · · · · · · · · · · · · · · ·			
59-0306 Eugene Tax 13 0.77 - 0.77 90-0309 City of Eugene-Eug93-06TD 0.02 - 0.02 50-5034 City of Eugene-Eug97-05 0.01 - 0.02 50-5040 City of Florence 12,149,13 - 12,149,13 50-5040 City of Junction City 12,341.65 - 12,341.65 50-5045 City of Junction City 673.03 - 673.03 50-5050 City of Junction City 4,738.72 - 4,738.73 50-5050 City of Goldridge 4,738.72 - 4,736.73 50-5050 City of Springfield 147,464.92 - 147,464.92 50-5057 Gilenwood Urban Renewal Dist. 4,434.68 - 4,474.69 50-5058 Springfield Downtown UR 3,380.96 - 3,380.96 81-8101 Lanc County Metropolitan W Ser District 10.11 - 10.10 81-802 LANE COUNTY MWWSDIL 0.10 - 0.10 50-5065 City of Westfir 567.06 - 567.06 60-6008 Coburg REPD - Bond 2,937.41 - 2,937.41 62-					
59-0308 brack		Č .			
59-03091 Scholl City of Eugene-Eug97-05 0.01 - 0.02 50-5041 City of Eugene-Eug97-05 0.01 - 0.01 50-5055 City of Florence 12,149.13 - 12,149.13 50-5040 City of Junction City 12,341.65 - 12,341.65 50-5045 City of Lowell 673.03 - 673.03 50-5050 City of Oskridge 4,738.72 - 4,738.72 50-5055 City of Springfield 147,464.92 - 147,464.92 50-5057 Glenwood Urban Renewal Dist. 4,434.68 - 4,434.68 50-5056 Springfield Downtown UR 3,380.96 - 3,380.96 81-8101 Lane County Metropolitan WW Ser District 110.11 - 110.11 81-8102 LANE COUNTY MWWSDIL 0.10 - 0.10 50-5065 City of Westla 7,193.71 - 7,193.71 50-5065 City of Westla 567.06 - 567.06 60-6008 Coburg Rural Fire Protection District 2,937.41 - 2,937.41 62-6008 Coburg RyPD - Bond 21,691.02		Č .			
50-5041 City of Fugene-Eug97-05 0.01 - 0.01 50-5035 City of Florence 12,149.13 - 12,149.13 50-5040 City of Junction City 12,341.65 - 12,341.65 50-505 City of Lowell 673.03 - 6730.3 50-505 City of Oakridge 4,738.72 - 4,738.72 50-505 City of Springfield 147,464.92 - 147,464.92 50-505 Glenwood Urban Renewal Dist. 4,434.68 - 4,434.68 50-505 Glenwood Urban Renewal Dist. 4,434.68 - 4,434.68 81-8101 Lane County Metropolitan WW Ser District 110.11 - 110.11 81-8102 LANE COUNTY MWWSDIL 0.10 - 0.01 50-5060 City of Veneta 7,193.71 - 7,193.71 50-5065 City of Westfir 567.06 - 567.06 66-6008 Coburg RIPP D- Bond 2,77 - 2,277 45-4040 Creswell School District 40 </td <td></td> <td>E</td> <td></td> <td>-</td> <td></td>		E		-	
50-5040 City of Junction City 12,341.65 - 12,341.65 50-5045 City of Lowell 673.03 - 673.03 50-5050 City of Oakridge 4,738.72 - 4,738.72 50-5055 City of Springfield 147,464.92 - 147,464.92 50-5056 Glenwood Urban Renewal Dist. 4,434.68 - 3,380.96 81-8101 Lane County Metropolitan WW Ser District 110.11 - 110.11 81-8101 Lane County Metropolitan WW Ser District 110.11 - 0.10 50-5060 City of Veneta 7,193.71 - 7,193.71 50-5065 City of Westfir 567.06 - 567.06 60-6008 Coburg RIPT Brotection District 2,937.41 - 2,937.41 62-6008 Coburg RIPT Bend 21,691.02 - 21,691.02 67-6707 Creswell School District 40 21,691.02 - 21,691.02 67-6707 Creswell Water Control District 17.12 - 17.12			0.01	-	0.01
50-5045 City of Lowell 673.03 - 673.03 50-5050 City of Oakridge 4,738.72 - 4,738.72 50-5055 City of Springfield 147,464.92 - 147,464.92 50-5057 Glenwood Urban Renewal Dist. 4,434.68 - 4,434.68 50-5056 Springfield Downtown UR 3,380.96 - 3,380.96 81-8101 Lane County Metropolitan WW Ser District 110.11 - 1110.11 81-8102 LANE COUNTY MWWSDIL 0.10 - 0.10 50-5060 City of Veneta 7,193.71 - 7,193.71 50-5065 City of Westfir 567.06 - 567.06 60-6008 Coburg Rural Fire Protection District 2,937.41 - 2,937.41 62-6008 Coburg RFPD - Bond 2,77 - 2,77 45-4008 Coburg RFPD - Bond 2,77 2 2,77 45-4008 Coburg RFPD - Bond 2,71 2,71 45-4008 Coburg RFPD - Bond 2,71	50-5035	City of Florence	12,149.13	-	12,149.13
50-5050 City of Oakridge 4,738.72 - 4,738.72 50-5055 City of Springfield 147,464.92 - 147,464.92 50-5057 Glenwood Urban Renewal Dist. 4,434.68 - 4,434.68 50-5056 Springfield Downtown UR 3,380.96 - 3,380.96 81-8101 Lane County Metropolitan WW Ser District 110.11 - 110.11 81-8102 LANE COUNTY MWWSDIL 0.10 - 0.10 50-5060 City of Veneta 7,193.71 - 7,193.71 50-5065 City of Westfir 567.06 - 567.06 60-6008 Coburg Rural Fire Protection District 2,937.41 - 2,937.41 62-6008 Coburg RFPD - Bond 2,77 - 21,691.02 67-6707 Creswell School District 40 21,691.02 - 17,12 45-4004 Creswell Water Control District 7,850.39 - 7,850.39 95-5006 Crow-Applegate-Lorane School District 49 32,943.27 0.05 33,2943.27	50-5040	City of Junction City	12,341.65	-	12,341.65
50-5055 City of Springfield 147,464.92 - 147,464.92 50-5057 Glenwood Urban Renewal Dist. 4,434.68 - 3,380.68 50-5056 Springfield Downtown UR 3,380.96 - 3,380.98 81-8101 Lane County Metropolitan WW Ser District 110.11 - 0.10 81-8102 LANE COUNTY MWWSDIL 0.10 - 0.10 50-5060 City of Veneta 7,193.71 - 7,193.71 50-5065 City of Westfir 667.06 - 567.06 60-6008 Coburg Rural Fire Protection District 2,937.41 - 2,937.41 62-6008 Coburg RFPD - Bond 2,77 - 2,77 45-4040 Creswell School District 40 21,691.02 - 21,691.02 67-6707 Creswell Water Control District 17.12 - 17.12 45-4066 Crow-Applegate-Lorane School District 66 7,850.39 - 7,850.39 90-5000 Lane Education Service District 32,943.32 - 6,552.96 <td>50-5045</td> <td>City of Lowell</td> <td>673.03</td> <td>-</td> <td>673.03</td>	50-5045	City of Lowell	673.03	-	673.03
50-5057 Glenwood Urban Renewal Dist. 4,434.68 - 4,434.68 50-5056 Springfield Downtown UR 3,380.96 - 3,380.96 81-8101 Lane County Metropolitan WW Ser District 110.11 - 0.10 81-8102 LANE COUNTY MWWSDIL 0.10 - 0.10 50-5060 City of Veneta 7,193.71 - 7,193.71 50-5065 City of Westfir 567.06 - 567.06 60-6008 Coburg Rural Fire Protection District 2,937.41 - 2,937.41 62-6008 Coburg RFPD - Bond 2,77 - 2,277 45-4040 Creswell School District 40 21,691.02 - 21,691.02 67-6707 Creswell Water Control District 17.12 - 17.12 45-4066 Crow-Applegate-Lorane School District 66 7,850.39 - 7,850.39 05-20000 Lane Education Service District 32,943.27 0.05 32,943.32 45-4071 Lowell School District 791 5,685.94 - 5,885.94	50-5050	City of Oakridge	4,738.72	-	4,738.72
50-5056 Springfield Downtown UR 3,380.96 - 3,380.96 81-8101 Lane County Metropolitan WW Ser District 110.11 - 110.11 81-8102 LANE COUNTY MWWSDIL 0.10 - 0.10 50-5060 City of Veneta 7,193.71 - 7,193.71 50-5065 City of Westfir 567.06 - 567.06 60-6008 Coburg Rural Fire Protection District 2,937.41 - 2,937.41 62-6008 Coburg RFPD - Bond 2.77 - 2,77 45-4040 Creswell School District 40 21,691.02 - 21,691.02 67-6707 Creswell Water Control District 17.12 - 17.12 45-4066 Crow-Applegate-Lorane School District 66 7,850.39 - 7,850.39 05-0000 Lane Education Service District 32,943.27 0.05 32,943.32 45-4071 Lowell School District 71 6,552.96 - 6,552.96 45-4079 Marcola School District 791 5,685.94 - 1,685.56	50-5055	City of Springfield	147,464.92	-	147,464.92
81-8101 Lane County Metropolitan WW Ser District 110.11 - 110.11 81-8102 LANE COUNTY MWWSDIL 0.10 - 0.10 50-5060 City of Veneta 7,193.71 - 7,193.71 50-5065 City of Westfir 567.06 - 567.06 60-6008 Coburg Rural Fire Protection District 2,937.41 - 2,937.41 62-6008 Coburg RFPD - Bond 2.77 - 2,77 45-4040 Creswell School District 40 21,691.02 - 21,691.02 67-6707 Creswell Water Control District 17.12 - 17.12 45-4066 Crow-Applegate-Lorane School District 66 7,850.39 - 7,850.39 05-0000 Lane Education Service District 32,943.27 0.05 32,943.32 45-4071 Lowell School District 791 6,552.96 - 6,552.96 45-4079 Marcola School District 791 14.16 - 14.16 60-6020 Dexter Rural Fire Protection District 1,563.46 - 1,563.	50-5057	Glenwood Urban Renewal Dist.	4,434.68	-	4,434.68
81-8102 LANE COUNTY MWWSDIL 0.10 - 0.10 50-5060 City of Veneta 7,193.71 - 7,193.71 50-5065 City of Westfir 567.06 - 567.06 60-6008 Coburg Rural Fire Protection District 2,937.41 - 2,937.41 62-6008 Coburg RFPD - Bond 2.77 - 2.77 45-4040 Creswell School District 40 21,691.02 - 21,691.02 67-6707 Creswell Water Control District 17.12 - 17.12 45-4066 Crow-Applegate-Lorane School District 66 7,850.39 - 7,850.39 05-0000 Lane Education Service District 32,943.27 0.05 32,943.32 45-4071 Lowell School District 71 6,552.96 - 6,552.96 45-4079 Marcola School District 791 5,685.94 - 1,685.6 68-9010 Dearborn Island Water Control 14.16 - 1,563.46 7-40000 Dexter Rural Fire Protection District 1,563.46 - 1,563.46 <td></td> <td></td> <td></td> <td>-</td> <td></td>				-	
50.5060 City of Veneta 7,193.71 - 7,193.71 50.5065 City of Westfir 567.06 - 567.06 60-6008 Coburg Rural Fire Protection District 2,937.41 - 2,937.41 62-6008 Coburg RFPD - Bond 2.77 - 2.77 45-4040 Creswell School District 40 21,691.02 - 21,691.02 67-6707 Creswell Water Control District 17.12 - 17.12 45-4066 Crow-Applegate-Lorane School District 66 7,850.39 - 7,850.39 05-0000 Lane Education Service District 32,943.27 0.05 32,943.32 45-4071 Lowell School District 71 6,552.96 - 6,552.96 45-4079 Marcola School District 79J 5,685.94 - 1,563.46 68-9010 Dearborn Island Water Control 14.16 - 14.16 60-6020 Dexter Rural Fire Protection District 1,563.46 - 1,563.46 74-0000 Dexter Sanitary Dist. 57.11 - 57.11 </td <td></td> <td></td> <td></td> <td></td> <td></td>					
50-5065 City of Westfir 567.06 - 567.06 60-6008 Coburg Rural Fire Protection District 2,937.41 - 2,937.41 62-6008 Coburg RFPD - Bond 2.77 - 2.77 45-4040 Creswell School District 40 21,691.02 - 21,691.02 67-6707 Creswell Water Control District 17.12 - 17.12 45-4066 Crow-Applegate-Lorane School District 66 7,850.39 - 7,850.39 05-0000 Lane Education Service District 32,943.27 0.05 32,943.32 45-4071 Lowell School District 71 6,552.96 - 6,552.96 45-4079 Marcola School District 79J 5,685.94 - 5,685.94 68-9010 Dearborn Island Water Control 14.16 - 14.16 60-6020 Dexter Rural Fire Protection District 1,563.46 - 1,563.46 74-0000 Dexter Sanitary Dist. 57.11 - 57.11 60-6028 Eugene Rural Fire Protection District 4J 541,585.57 -				-	
60-6008 Coburg Rural Fire Protection District 2,937.41 - 2,937.41 62-6008 Coburg RPPD - Bond 2.77 - 2.77 45-4040 Creswell School District 40 21,691.02 - 21,691.02 67-6707 Creswell Water Control District 17.12 - 17.12 45-4066 Crow-Applegate-Lorane School District 66 7,850.39 - 7,850.39 05-0000 Lane Education Service District 32,943.27 0.05 32,943.32 45-4071 Lowell School District 71 6,552.96 - 6,552.96 45-4079 Marcola School District 79J 5,685.94 - 1,563.46 68-9010 Dearborn Island Water Control 14.16 - 14.16 60-6020 Dexter Rural Fire Protection District 1,563.46 - 1,563.46 74-0000 Dexter Sanitary Dist. 57.11 - 57.11 60-6028 Eugene Rural Fire Protection District 1,685.56 - 1,685.56 45-4004 Eugene School District 4J 541,555.57				-	
62-6008 Coburg RFPD - Bond 2.77 - 2.77 45-4040 Creswell School District 40 21,691.02 - 21,691.02 67-6707 Creswell Water Control District 17.12 - 17.12 45-4066 Crow-Applegate-Lorane School District 66 7,850.39 - 7,850.39 05-0000 Lane Education Service District 32,943.27 0.05 32,943.32 45-4071 Lowell School District 71 6,552.96 - 6,552.96 45-4079 Marcola School District 79J 5,685.94 - 5,685.94 68-9010 Dearborn Island Water Control 14.16 - 14.16 60-6020 Dexter Rural Fire Protection District 1,563.46 - 1,563.46 74-0000 Dexter Sanitary Dist. 57.11 - 57.11 60-6028 Eugene Rural Fire Protection District 1,685.56 - 1,685.56 45-4004 Eugene School District 4J 541,555.57 - 541,555.57 69-6925 Fern Ridge Library District 3,017.05 <t< td=""><td></td><td></td><td></td><td>-</td><td></td></t<>				-	
45-4040 Creswell School District 40 21,691.02 - 21,691.02 67-6707 Creswell Water Control District 17.12 - 17.12 45-4066 Crow-Applegate-Lorane School District 66 7,850.39 - 7,850.39 05-0000 Lane Education Service District 32,943.27 0.05 32,943.32 45-4071 Lowell School District 71 6,552.96 - 6,552.96 45-4079 Marcola School District 79J 5,685.94 - 5,685.94 68-9010 Dearborn Island Water Control 14.16 - 14.16 60-6020 Dexter Rural Fire Protection District 1,563.46 - 1,563.46 74-0000 Dexter Sanitary Dist. 57.11 - 57.11 60-6028 Eugene Rural Fire Protection District 1,685.56 - 1,685.56 45-4004 Eugene School District 4J 541,555.57 - 541,555.57 69-6925 Fern Ridge Library District 3,017.05 - 3,017.05 45-4028 Fern Ridge School District 28J 28,6					
67-6707 Creswell Water Control District 17.12 - 17.12 45-4066 Crow-Applegate-Lorane School District 66 7,850.39 - 7,850.39 05-000 Lane Education Service District 32,943.27 0.05 32,943.22 45-4071 Lowell School District 71 6,552.96 - 6,552.96 45-4079 Marcola School District 79J 5,685.94 - 5,685.94 68-9010 Dearborn Island Water Control 14.16 - 14.16 60-6020 Dexter Rural Fire Protection District 1,563.46 - 1,563.46 74-0000 Dexter Sanitary Dist. 57.11 - 57.11 60-6028 Eugene Rural Fire Protection District 1,685.56 - 1,685.56 45-4004 Eugene School District 4J 541,555.57 - 541,555.57 69-6925 Fern Ridge Library District 3,017.05 - 3,017.05 45-4028 Fern Ridge School District 28J 28,676.25 - 28,676.25				-	
45-4066 Crow-Applegate-Lorane School District 66 7,850.39 - 7,850.39 05-0000 Lane Education Service District 32,943.27 0.05 32,943.32 45-4071 Lowell School District 71 6,552.96 - 6,552.96 45-4079 Marcola School District 79J 5,685.94 - 5,685.94 68-9010 Dearborn Island Water Control 14.16 - 14.16 60-6020 Dexter Rural Fire Protection District 1,563.46 - 1,563.46 74-0000 Dexter Sanitary Dist. 57.11 - 57.11 60-6028 Eugene Rural Fire Protection District 1,685.56 - 1,685.56 45-4004 Eugene School District 4J 541,555.57 - 541,555.57 69-6925 Fern Ridge Library District 3,017.05 - 3,017.05 45-4028 Fern Ridge School District 28J 28,676.25 - 28,676.25				-	
05-0000 Lane Education Service District 32,943.27 0.05 32,943.32 45-4071 Lowell School District 71 6,552.96 - 6,552.96 45-4079 Marcola School District 79J 5,685.94 - 5,685.94 68-9010 Dearborn Island Water Control 14.16 - 14.16 60-6020 Dexter Rural Fire Protection District 1,563.46 - 1,563.46 74-0000 Dexter Sanitary Dist. 57.11 - 57.11 60-6028 Eugene Rural Fire Protection District 1,685.56 - 1,685.56 45-4004 Eugene School District 4J 541,555.57 - 541,555.57 69-6925 Fern Ridge Library District 3,017.05 - 3,017.05 45-4028 Fern Ridge School District 28J 28,676.25 - 28,676.25				_	
45-4071 Lowell School District 71 6,552.96 - 6,552.96 45-4079 Marcola School District 79J 5,685.94 - 5,685.94 68-9010 Dearborn Island Water Control 14.16 - 14.16 60-6020 Dexter Rural Fire Protection District 1,563.46 - 1,563.46 74-0000 Dexter Sanitary Dist. 57.11 - 57.11 60-6028 Eugene Rural Fire Protection District 1,685.56 - 1,685.56 45-4004 Eugene School District 4J 541,555.57 - 541,555.57 69-6925 Fern Ridge Library District 3,017.05 - 3,017.05 45-4028 Fern Ridge School District 28J 28,676.25 - 28,676.25				0.05	
45-4079 Marcola School District 79J 5,685.94 - 5,685.94 68-9010 Dearborn Island Water Control 14.16 - 14.16 60-6020 Dexter Rural Fire Protection District 1,563.46 - 1,563.46 74-0000 Dexter Sanitary Dist. 57.11 - 57.11 60-6028 Eugene Rural Fire Protection District 1,685.56 - 1,685.56 45-4004 Eugene School District 4J 541,555.57 - 541,555.57 69-6925 Fern Ridge Library District 3,017.05 - 3,017.05 45-4028 Fern Ridge School District 28J 28,676.25 - 28,676.25				-	
60-6020 Dexter Rural Fire Protection District 1,563.46 - 1,563.46 74-0000 Dexter Sanitary Dist. 57.11 - 57.11 60-6028 Eugene Rural Fire Protection District 1,685.56 - 1,685.56 45-4004 Eugene School District 4J 541,555.57 - 541,555.57 69-6925 Fern Ridge Library District 3,017.05 - 3,017.05 45-4028 Fern Ridge School District 28J 28,676.25 - 28,676.25				-	
74-0000 Dexter Sanitary Dist. 57.11 - 57.11 60-6028 Eugene Rural Fire Protection District 1,685.56 - 1,685.56 45-4004 Eugene School District 4J 541,555.57 - 541,555.57 69-6925 Fern Ridge Library District 3,017.05 - 3,017.05 45-4028 Fern Ridge School District 28J 28,676.25 - 28,676.25	68-9010	Dearborn Island Water Control	14.16	-	14.16
60-6028 Eugene Rural Fire Protection District 1,685.56 - 1,685.56 45-4004 Eugene School District 4J 541,555.57 - 541,555.57 69-6925 Fern Ridge Library District 3,017.05 - 3,017.05 45-4028 Fern Ridge School District 28J 28,676.25 - 28,676.25	60-6020	Dexter Rural Fire Protection District	1,563.46	-	1,563.46
45-4004 Eugene School District 4J 541,555.57 - 541,555.57 69-6925 Fern Ridge Library District 3,017.05 - 3,017.05 45-4028 Fern Ridge School District 28J 28,676.25 - 28,676.25	74-0000	Dexter Sanitary Dist.	57.11	-	57.11
69-6925 Fern Ridge Library District 3,017.05 - 3,017.05 45-4028 Fern Ridge School District 28J 28,676.25 - 28,676.25	60-6028	Eugene Rural Fire Protection District	1,685.56	-	1,685.56
45-4028 Fern Ridge School District 28J 28,676.25 - 28,676.25	45-4004	Eugene School District 4J	541,555.57	-	541,555.57
	69-6925	Fern Ridge Library District	3,017.05	-	3,017.05
68-6830 Fertile District Improvement 6.46 - 6.46	45-4028	Fern Ridge School District 28J	28,676.25	-	28,676.25
	68-6830	Fertile District Improvement	6.46	-	6.46



66-6710 Clemood Warer District 76-429 - 76-429 6-6012 Gushon Ruard Fire Protection District 2,723,14 - 2,723,14 6-6012 Pleasan Hall Ruard Fire Protection District 1,749,08 - 1,734,08 45-4155 Harrisburg School District Part 4814,13 - 814,13 47-111 HARRISBURG SCHOOL DISTRICT 283,86 - 262,88 6-6041 Haccild Hire District 69,92 - 6942,88 6-7-713 Hecka Water District 6,19 - 6,19 6-6036 Junction City Water District 5,960,02 - 5,600,02 6-6036 Junction City Water Control District 5,960,02 - 1,244,61 6-6037 Junction City Water Control District 150,51 - 1,505,60 8-6353 Junction City Water Control District 150,51 - 1,504,60 8-6483 Junction City Water Control District 150,40 - 1,504,60 8-6493 Junction City School District 150,40 <t< th=""><th>Fund-Code</th><th><u>District Name</u></th><th>Tax Distribution</th><th>CG UR Taxes</th><th><u>Total</u></th></t<>	Fund-Code	<u>District Name</u>	Tax Distribution	CG UR Taxes	<u>Total</u>
60-60-80 Pleasant Hill Rural Fire Protection District 1,749 08 1,749 08 1,841 13 1,814 13 4,814 13 1,814 13 4,947 14 4,947 14 1,814 13 1,814 13 4,947 14 4-4411 Harrisburg School District Ways 4,97 4,97 4-4411 Hazchdell Fire District 6,942.8 6 6-6304 Paccida Water District 6,90.02 5,960.02 4-6409 Junction City Rural Fire Protection District 1,960.02 3,955.07 3,955.07 8-8335 Junction City Water Control District 1,244.61 6 1,244.61 6-6368 Discion City Water Control District 1,244.61 1 1,059.55 8-8335 Junction City Water Control District 2,134.61 1 1,059.55 8-84380 Junction City Water Control District 2,134.61 1 4-44191 Abac Country Control District 1,134.52 1	67-6710	Glenwood Water District	764.29	-	764.29
45-155 Harrisburg School District 7 81413 . 81413 45-056 Harrisburg School District Wysti 497 . 4283 04-071 Harrisburg School District Wysti 69428 . 68438 05-0614 Heckeld Fire District 69428 . 69428 05-0715 Heckel Water District 596002 . 596002 4-4096 Junction City School District 9 31,955.07 . 31,955.07 4-4096 Junction City School District 9 13,955.07 . 1246.01 6-8485 Junction City Water Control District 15,158 . 1245.01 6-8495 Junction City Water Control District SPECHAL 150.51 . 151.58 6-8495 Junction City Water Control District 9 31,43.56 . . 151.58 4-1780 ANK COUNTY Center Front Control District 9 13,43.56 2-1790 LANE COUNTY Center Front Control District 9 18,561.22 	60-6032	Goshen Rural Fire Protection District	2,723.14	-	2,723.14
45-465 Harnsburg School District Wart 49.7 4.9 47-411 HARNSBURGUS CHOOL DISTRICT 28.38 - 28.38 06-034 Hazoldell Fire District 69428 - 69428 67-6715 Gecen Water District 6.19 - 6.19 6-6030 Junction City Water Protection District 3.95507 - 3.195507 4-6093 Junction City Water Centrol District 1.24461 - 1.24461 4-6093 Lake Creek Rural Fire Protection District 1.24461 - 1.24461 4-6193 Lake Creek Rural Fire Protection District 521.58 - 521.58 4-4190 Lake Country Central Instrict 181.43.56 0.8 131.443.7 4-4190 Lake Country Learn Hural 181.85.56 0.3 181.85.2 4-4191 Lake Country Learn Hural 181.85.13 - 1.69.75 4-4191 Lake Country Learn Option 18.56.12 - 1.69.75 4-4192 Lake Country Learn Lear	60-6048	Pleasant Hill Rural Fire Protection District	1,749.08	-	1,749.08
44-411 IARRISÉURO SCHOOL DÍSTRICT 283.86 - 283.86 66-634 Hazdeld Fire District 64.92 - 64.28 67-6715 Iacea Water District 6.19 - 6.70 68-636 Unction City Rural Fire Protection District 5.960.02 - 5.960.02 45-409 Junction City Water Control District State City Water Control Water Control City Water Control City Water Control	45-4155	Harrisburg School District 7	814.13	-	814.13
60-6034 Hazeldell Fire District 694.28 - 69428 67-6715 Receta Water District 6.19 - 6.19 67-6715 Jenetion City Rural Fire Protection District 5,960.02 - 5,960.02 45-4609 Junction City Water Control District 31,955.07 - 31,955.07 68-8383 Junction City Water Control District 12,444.61 - 12,446.91 68-8383 Junction City Water Control District 521.58 - 521.58 68-8483 Junction City Water Control District 521.58 - 521.58 44-180 Lake Creek Rural Fire Protection District 521.58 - 521.58 44-180 Lake Country Control Lance Base State Stat		,			
67-6715 Heceta Water District 6.19 - 6.19 66-6036 Junction City Rural Fire Protection District 5,960.02 - 5,960.02 4-6069 Junction City Water Centrol District 13,955.07 - 31,955.07 8-68353 Junction City Water Centrol District 150.15 - 150.18 6-6939 Lack Creek Rural Fire Protection District 521.58 - 221.88 4-1840 Lanc Community College 131,443.56 0.18 131,443.74 2-1790 LANE COUNTY General Fund 189,825.63 0.30 189,825.93 2-1901 LANE COUNTY General Fund (Lare file penalty) 16,597.75 16,				-	
60-6036 Junction City Rural Fire Protection District 5,960.02 - 5,960.02 45-4090 Junction City School District 69 31,955.07 - 31,955.07 66-6335 Junction City Water Control District 1,244.61 - 1,244.61 66-6336 Luction City Water Control District 150.51 - 521.58 66-6039 Lake Creek Rural Fire Protection District 521.58 - 521.58 4-4180 Lane Community College 131,445.56 0.18 111,445.74 4-1789 Lane County General Fund 1,859.75 - 1,659.75 24-1900 LANE COUNTY General Fund (sac file penalty) 1,659.75 - 1,659.75 24-1901 Lane County General Obligation Bonds 110.00 - 1,040.00 3-1070 Lane County General Obligation Bonds 110.00 - 2,862.49 4-4010 Lane County Exert Steel Seculation Security Exert Steel Security Exert Security Exert Steel Security Exert Steel Security Exert Security	60-6034	Hazeldell Fire District	694.28	-	694.28
45-4669 Junction City School District 69 31,955.07 - 31,955.07 68-6835 Junction City Water Control District 12,44.61 - 12,44.61 68-6836 Junction City Water Control District 150.51 - 150.51 60-6039 Lake Creek Rural Fire Protection District 251.58 - 521.58 48-4180 Lane Community College 131,443.56 0.18 131,443.74 24-1789 LANE COUNTY General Fund 18,655.75 - 1,659.75 24-1790 LANE COUNTY General Fund (Jast file penalty) 1,659.75 - 1,659.75 290-170 Lane County Local Option 81,561.82 - 1,659.75 20-170 Lane County Local Option Bods 110.40 - 0,159.13 36-170 Lane County Ext Sec (1,079.052.22) - 0,159.13 45-101 Lane County Ext Sec 1,000.00 2,862.49 - 2,862.49 45-201 Lane County Ext Sec Local Option - OSU 2,862.49 - 2,862.49 45-201 Lane Libra	67-6715	Heceta Water District	6.19	-	6.19
68-6835 66-6835 de Section City Water Control District 86-68-685 de Section City Water Control District 150-15 1,244-61 1,244-61 1,244-61 6.66-68-75 1,244-61 1,244-61 1,244-61 6.66-68-75 1,244-61 1,505-15 2 1,505-15 6.66-68-75 2 1,515-15 4.84-16 1,505-15 6 5,215-18 4.84-18 1,505-15 6 1,515-15 4.84-18 1,505-15 1,515-15 2 1,515-15 4.84-18 1,505-15 1,515-15 2 1,515-15 2 1,415-15 <	60-6036	Junction City Rural Fire Protection District	5,960.02	-	5,960.02
68-6836 Junction City Water Control District SPECIAL 150.51 - 150.51 60-6039 Lake Creek Rural Fire Protection District \$21.58 - \$21.58 84-4180 Lane Community Collegs \$13.144.35 0.18 \$13.144.37 24-1780 LANE COUNTY General Fund (Late file penalty) \$1.659.75 - \$1.659.75 24-190 LANE COUNTY General Pund (Late file penalty) \$1.659.75 - \$1.659.75 290-170 Lane County General Obligation Bonds \$110.40 - \$1.649.75 36-700 CRER Interest Tier 182 \$5.847.96 - \$1.847.06 5-6001 CAPER Interest Tier 182 \$5.847.96 - \$1.864.17 24-2576 Lane County Exit Sve Local Option -OSU \$2.862.49 - \$2.862.49 60-6040 Lane Fire Authority \$5.884.88 - \$6.884.88 80-6030 Lane County Exit Sve Local Option -OSU \$1.30 - \$1.30 45-4576 Lane Library District \$1.50 - \$1.86 60-6040 Lane County Exit District \$13 \$1.50 - \$1.86 45-4175 Linolo County School District \$15 \$1.52	45-4069	Junction City School District 69	31,955.07	-	31,955.07
60-6039 Lake Creek Rural Fire Protection District 521.58 - 521.58 48-4180 Lane Community College 131,443.56 0.18 131,443.74 24-1789 LANE COUNTY General Fund 189,825.63 0.30 189,825.93 24-1790 Lane County Local Option 81,561.82 - 81,561.82 26-170 Lane County Local Option 81,561.82 - 95,847.96 56-000 CAFE Interest Tier I&2 95,847.96 - 95,847.96 56-000 CAFE Interest Tier I&2 95,847.96 - 95,847.96 24-2010 Lane County Kier Fees (1079,025.22) - (1079,025.22) 24-276 Lane County Kier See (1079,025.22) - (1079,025.22) 24-376 Lane County Extress Cacl Option - OSU 2,862.49 - 2,862.49 60-6040 Lane County Fire District #1 51.30 - 51.84 60-6041 Lane County Fire District #1 1,864.17 - 1,864.17 45-4173 Lane Library District 16 13.19 <	68-6835	Junction City Water Control District	1,244.61	-	1,244.61
48.180 Lane Community College 131,443.56 0.18 131,443.74 24.1780 LANE COUNTY General Fund 189,825.63 0.30 189,825.63 24.1700 LANE COUNTY General Fund (Late file penalty) 1,659.75 - 1,659.75 290-170 Lane County General Obligation Bonds 81,561.82 - 81,561.82 36-170 Lane County General Obligation Bonds 110.40 - 95,847.96 24-190 Lane County Misc Fees (1,079,025.22) - (1,079,025.22) 242-576 Lane County Ext See Lead Option-OSU 2,862.49 - 2,668.48 60-6040 Lane Fire Authority 36,884.88 - 36,884.88 60-6040 Lane Library District 1,864.17 - 1,864.17 45-413 Lincoln County School District 143 1,864.17 - 1,864.17 45-414 Lincoln County School District 165 131.97 - 1,52 45-417 Linn-Benton-Lincoln ESD 131.97 - 1,79 60-6042 Loran Rural Fire Protection District	68-6836	Junction City Water Control District-SPECIAL	150.51	-	150.51
24-1789 LANE COUNTY General Fund 189,825.63 0.30 189,825.93 24-1900 LANE COUNTY General Fund (Late file penalty) 1,659.75 - 1,659.75 290-170 Lane County General Obligation Bonds 110.40 - 110.40 56-001 CAFR Interest Tier 182 95,847.96 - 95,847.96 24-010 Lane County Misc Fees (1,079,025.22) - (1,079,025.22) 242-576 Lane County Ext Svc Local Option - OSU 2,862.49 - 2,862.49 60-6040 Lane Fire Authority 36,884.88 - 36,884.81 60-6040 Lane County Fire District #1 1,864.17 - 1,864.17 45-4143 Linco County School District 143 1,087.84 - 1,864.17 45-4143 Lincol County School District 165 1,52 - 1,52 45-4170 Linn-Benton-Lincoln ESD 131.97 - 131.97 60-6042 Lorane Rural Fire Protection District 2,179.10 - 2,179.10 57-0000 Manufactured Structure Ombudsman Fee <td>60-6039</td> <td>Lake Creek Rural Fire Protection District</td> <td>521.58</td> <td>-</td> <td>521.58</td>	60-6039	Lake Creek Rural Fire Protection District	521.58	-	521.58
24-1900 LANE COUNTY General Fund (Late file penalty) 1,659.75 - 1,659.75 290-170 Lane County Local Option 81,561.82 - 81,561.82 30-1706 Lane County General Obligation Bonds 110.40 - 110.40 50-0001 CAFR Interest Tier 1&2 95,847.96 - 95,847.96 24-0109 Lane County Biss Fees (1079.025.22) - (1079.025.22) 24-2576 Lane County Ext Svc Local Option - OSU 2,862.49 - 2,862.49 60-6040 Lane Fire Authority 36,884.88 - 36,884.88 60-6040 Lane County Ext Svc Local Option - OSU 1,864.17 - 1,864.17 45-4143 Lincolen County School District #1 1,864.17 - 1,864.17 45-4143 Lincolen County School District 165 1,52 - 1,52 45-4170 Linn-Benton-Lincoln ESD 131.97 - 131.97 60-6042 Lorane Rural Fire Protection District 2,179.10 - 2,179.10 57-0000 Manula Cuture Structure Ombudsm	48-4180	Lane Community College	131,443.56	0.18	131,443.74
290.170 Lane County Loeal Option 81,561.82 - 81,561.82 36-1706 Lane County General Obligation Bonds 110.40 - 110.40 56-0001 CAPR Interest Tier I&2 95,847.96 - 95,847.96 24-0109 Lane County Ext Sve Local Option - OSU 2,862.49 - 2,862.49 24-2576 Lane County Ext Sve Local Option - OSU 36,884.88 - 36,884.88 60-6040 Lane Fire Authority 36,884.88 - 36,884.88 60-6030 Lane County Fire District #1 1,864.17 - 1,864.17 45-4143 Lincoln County School District 143 1,87.34 - 1,87.84 45-4155 Lincoln County School District 165 13.2 - 1,32 45-4165 Linn-Benton-Lincoln ESD 131.97 - 131.97 60-6042 Lorane Rural Fire Protection District 2,179.10 - 2,179.10 57-0000 Manufactured Structure Ombudsman Fee 197.05 - 392.12 45-4032 Mapleton School District 32 3,	24-1789		189,825.63	0.30	189,825.93
36-1706 Lane County General Obligation Bonds 110.40 - 110.40 56-0001 CAFR Interest Tier 1&2 95.847.96 95.847.96 95.847.96 24-0109 Lane County Misc Fees (1,079.025.22) - (1,079.025.22) 24-2576 Lane County Ext Sve Local Option - OSU 2,862.49 - 2,862.49 60-6040 Lane Fire Authority 36.884.88 - 36,884.88 60-6040 Lane County Fire District #1 51.30 - 51,30 69-6950 Lane Library District 1,864.17 - 1,864.17 45-4143 Lincoln County School District 143 1,087.84 - 1,087.84 45-4165 Lincoln County School District 165 1,52 - 1,52 45-4170 Linn-Benton-Lincoln ESD 131.97 - 1,52 60-60-42 Lorane Rural Fire Protection District 2,179.10 - 2,179.10 57-0000 Manufactured Structure Ombudsman Fee 197.05 - 197.05 60-604 Lowell Rural Fire Protection District 392.12 - 54.17 45-432 Mapleton School District 32 3,869.83 - 54.17 <td< td=""><td></td><td>\ 1 7/</td><td></td><td>-</td><td></td></td<>		\ 1 7/		-	
56-0001 CAFR Interest Tier 1&2 95,847.96 - 95,847.96 24-0109 Lane County Mise Fees (1,079,025.22) - (1,079,025.22) 24-2576 Lane County Ext Sve Local Option - OSU 2,862.49 - 2,862.49 60-6040 Lane Fire Authority 36,884.88 - 36,884.88 60-6030 Lane County Fire District #1 51.30 - 1,864.17 45-4143 Lincoln County School District 143 1,864.17 - 1,864.17 45-4143 Lincoln County School District 165 1,52 - 1,52 45-4170 Linn-Benton-Lincoln ESD 131.97 - 131.97 45-4170 Linn-Benton-Lincoln ESD 131.97 - 131.97 40-6042 Lorane Rural Fire Protection District 465.97 - 465.97 40-6043 Lowell Rural Fire Protection District 2,179.10 - 2,179.10 57-0000 Manufactured Structure Ombudsman Fee 197.05 - 197.05 60-6040 Mapleton Fire Department 32,869.83		, ,			
24-0109 Lane County Misc Fees (1,079,025.22) - (1,079,025.22) 242-576 Lane County Ext Svc Local Option - OSU 2,862.49 - 2,862.49 60-6040 Lane Fire Authority 36,884.88 - 36,884.88 60-6030 Lane County Fire District #1 51,30 - 1,864.17 69-6950 Lane Library District 1,864.17 - 1,864.17 45-4143 Lincoln County School District 143 1,087.84 - 1,087.84 45-4165 Lincoln County School District 165 1,52 - 1,52 45-4170 Linn-Benton-Lincoln ESD 131.97 - 131.97 60-6042 Lorane Rural Fire Protection District 2,179.10 - 2,179.10 57-0000 Manufactured Structure Ombudsman Fee 197.05 - 197.05 60-6040 Mapleton Fire Department 392.12 - 392.12 45-4032 Mapleton School District 32 3,869.83 - 3,869.83 67-6725 Marcola Water District 54.17 -					
60-6040 60-6040 60-6030 Lane County Fire District #1 36,884.88 5.130 - 36,884.88 6.60-6030 - 36,884.88 5.30.30 - 51,30 5.30 - 51,30 5.30 - 51,30 5.30 - 51,30 5.30 - 51,30 5.30 - 51,30 5.30 - 51,30 5.30 - 51,30 5.30 - 15,30 5.30 - 15,30 5.30 - 15,30 5.30 - 15,30 5.30 - 15,30 5.30 - 15,30 5.30 - 15,40 7.30 - 15,40 7.30 - 1,864.17 - 1,864.17 - 1,864.17 - 1,864.17 - 1,864.17 - 1,52 4.54 - 1,864.17 - 1,52 4.54 - 1,52 4.54 - 1,52 4.54 - 1,52 4.54 - 1,52 4.54 - 1,52 4.54 - 1,52 4.54 - 1,52 4.54 - 1,52 4.54 - 1,52 4.54 - 1,52 4.54 - 1,52 4.54 - 1,52 4.54 - 1,52 4.54 - 1,52 4.54 - 1,52 4.54 -				-	
60-6030 Lane County Fire District #1 51.30 - 51.30 69-6950 Lane Library District 1,864.17 - 1,864.17 45-4143 Lincoln County School District 143 1,087.84 - 1,087.84 45-4165 Lincoln County School District 165 1,52 - 1,52 45-4170 Linn-Benton-Lincoln ESD 131.97 - 131.97 60-6042 Lorane Rural Fire Protection District 465.97 - 465.97 60-6044 Lowell Rural Fire Protection District 2,179.10 - 2,179.10 57-0000 Manufactured Structure Ombudsman Fee 197.05 - 197.05 60-6060 Mapleton Fire Department 392.12 - 392.12 45-4032 Mapleton School District 32 3,869.83 - 3,869.83 67-6725 Marcola Water District 54.17 - 54.17 67-6727 McKenzie Fire & Rescue 6,430.35 - 6,430.35 62-6072 McKenzie Fire & Rescue 6,430.35 - 27.42 <td>242-576</td> <td>Lane County Ext Svc Local Option - OSU</td> <td>2,862.49</td> <td>-</td> <td>2,862.49</td>	242-576	Lane County Ext Svc Local Option - OSU	2,862.49	-	2,862.49
69-6950 Lane Library District 1,864.17 - 1,864.17 45-4143 Lincoln County School District 143 1,087.84 - 1,087.84 45-4165 Lincoln County School District 165 1,52 - 1,52 45-4170 Linn-Benton-Lincoln ESD 131.97 - 131.97 60-6042 Lorane Rural Fire Protection District 465.97 - 465.97 60-6044 Lowell Rural Fire Protection District 2,179.10 - 2,179.10 57-0000 Manufactured Structure Ombudsman Fee 197.05 - 197.05 60-6060 Mapleton Fire Department 392.12 - 392.12 45-4032 Mapleton School District 32 3,869.83 - 3,869.83 67-6725 Marcola Water District 54.17 - 54.17 60-6072 McKenzie Fire & Rescue 6,430.35 - 6,430.35 62-6072 McKenzie PD - Bond 1,41 - 1,41 67-6727 McKenzie Palisades Water Supply Corp 27.42 - 2,742 <td>60-6040</td> <td>Lane Fire Authority</td> <td>36,884.88</td> <td>-</td> <td>36,884.88</td>	60-6040	Lane Fire Authority	36,884.88	-	36,884.88
45-4143 Lincoln County School District 143 1,087.84 - 1,087.84 45-4165 Lincoln County School District 165 1.52 - 1.52 45-4170 Linn-Benton-Lincoln ESD 131.97 - 131.97 60-6042 Lorane Rural Fire Protection District 465.97 - 465.97 60-6044 Lowell Rural Fire Protection District 2,179.10 - 2,179.10 57-0000 Manufactured Structure Ombudsman Fee 197.05 - 197.05 60-6060 Mapleton Fire Department 392.12 - 392.12 45-4032 Mapleton School District 32 3,869.83 - 3,869.83 67-6725 Marcola Water District 54.17 - 54.17 60-6072 McKenzie Fire & Rescue 6,430.35 - 6,430.35 62-6072 McKenzie Palisades Water Supply Corp 27.42 - 27.42 73-6727 Water District Bond Retirement 0.07 - 0.07 45-4068 McKenzie School District 68 7,809.60 -	60-6030	Lane County Fire District #1	51.30	-	51.30
45-4165 Lincoln County School District 165 1.52 - 1.52 45-4170 Linn-Benton-Lincoln ESD 131.97 - 131.97 60-6042 Lorane Rural Fire Protection District 465.97 - 465.97 60-6044 Lowell Rural Fire Protection District 2,179.10 - 2,179.10 57-0000 Manufactured Structure Ombudsman Fee 197.05 - 197.05 60-6060 Mapleton Fire Department 392.12 - 392.12 45-4032 Mapleton School District 32 3,869.83 - 3,869.83 67-6725 Marcola Water District 54.17 - 54.17 60-6072 McKenzie Fire & Rescue 6,430.35 - 6,430.35 62-6072 McKenzie RFPD - Bond 1,41 - 1,41 67-6727 McKenzie Palisades Water Supply Corp 27.42 - 27.42 73-6727 Water District Bond Retirement 0.07 - 0.07 45-4068 McKenzie School District 68 7,809.60 - 7,809.60	69-6950	Lane Library District	1,864.17	-	1,864.17
45-4170 Linn-Benton-Lincoln ESD 131.97 - 131.97 60-6042 Lorane Rural Fire Protection District 465.97 - 465.97 60-6044 Lowell Rural Fire Protection District 2,179.10 - 2,179.10 57-0000 Manufactured Structure Ombudsman Fee 197.05 - 197.05 60-6060 Mapleton Fire Department 392.12 - 392.12 45-4032 Mapleton School District 32 3,869.83 - 3,869.83 67-6725 Marcola Water District 54.17 - 54.17 60-6072 McKenzie Fire & Rescue 6,430.35 - 6,430.35 62-6072 McKenzie RFPD - Bond 1.41 - 1.41 67-6727 McKenzie Palisades Water Supply Corp 27.42 - 27.42 73-6727 Water District Bond Retirement 0.07 - 0.07 45-4068 McKenzie School District 68 7,809.60 - 7,809.60 60-6045 Mohawk Valley Rural Fire Protection District 3,483.86 - 3,483.86 60-6046 Monroe Rural Fire Protection District <td< td=""><td></td><td></td><td></td><td>-</td><td></td></td<>				-	
60-6042 Lorane Rural Fire Protection District 465.97 - 465.97 60-6044 Lowell Rural Fire Protection District 2,179.10 - 2,179.10 57-0000 Manufactured Structure Ombudsman Fee 197.05 - 197.05 60-6060 Mapleton Fire Department 392.12 - 392.12 45-4032 Mapleton School District 32 3,869.83 - 3,869.83 67-6725 Marcola Water District 54.17 - 54.17 60-6072 McKenzie Fire & Rescue 6,430.35 - 6,430.35 62-6072 McKenzie RFPD - Bond 1.41 - 1.41 67-6727 McKenzie Palisades Water Supply Corp 27.42 - 27.42 73-6727 Water District Bond Retirement 0.07 - 0.07 45-4068 McKenzie School District 68 7,809.60 - 7,809.60 60-6045 Mohawk Valley Rural Fire Protection District 3,483.86 - 3,483.86 60-6046 Monroe Rural Fire Protection District 130.11 -	45-4165	Lincoln County School District 165	1.52	-	1.52
60-6044 Lowell Rural Fire Protection District 2,179.10 - 2,179.10 57-0000 Manufactured Structure Ombudsman Fee 197.05 - 197.05 60-6060 Mapleton Fire Department 392.12 - 392.12 45-4032 Mapleton School District 32 3,869.83 - 3,869.83 67-6725 Marcola Water District 54.17 - 54.17 60-6072 McKenzie Fire & Rescue 6,430.35 - 6,430.35 62-6072 McKenzie RFPD - Bond 1.41 - 1.41 67-6727 McKenzie Palisades Water Supply Corp 27.42 - 27.42 73-6727 Water District Bond Retirement 0.07 - 0.07 45-4068 McKenzie School District 68 7,809.60 - 7,809.60 60-6045 Mohawk Valley Rural Fire Protection District 3,483.86 - 3,483.86 60-6046 Monroe Rural Fire Protection District 130.11 - 130.11 45-4102 Monroe School District 1J 347.22 -	45-4170	Linn-Benton-Lincoln ESD	131.97	-	131.97
57-0000 Manufactured Structure Ombudsman Fee 197.05 - 197.05 60-6060 Mapleton Fire Department 392.12 - 392.12 45-4032 Mapleton School District 32 3,869.83 - 3,869.83 67-6725 Marcola Water District 54.17 - 54.17 60-6072 McKenzie Fire & Rescue 6,430.35 - 6,430.35 62-6072 McKenzie RFPD - Bond 1.41 - 1.41 67-6727 McKenzie Palisades Water Supply Corp 27.42 - 27.42 73-6727 Water District Bond Retirement 0.07 - 0.07 45-4068 McKenzie School District 68 7,809.60 - 7,809.60 60-6045 Mohawk Valley Rural Fire Protection District 3,483.86 - 3,483.86 60-6046 Monroe Rural Fire Protection District 130.11 - 130.11 45-4102 Monroe School District 1J 347.22 - 347.22	60-6042	Lorane Rural Fire Protection District	465.97	-	465.97
60-6060 Mapleton Fire Department 392.12 - 392.12 45-4032 Mapleton School District 32 3,869.83 - 3,869.83 67-6725 Marcola Water District 54.17 - 54.17 60-6072 McKenzie Fire & Rescue 6,430.35 - 6,430.35 62-6072 McKenzie RFPD - Bond 1.41 - 1.41 67-6727 McKenzie Palisades Water Supply Corp 27.42 - 27.42 73-6727 Water District Bond Retirement 0.07 - 0.07 45-4068 McKenzie School District 68 7,809.60 - 7,809.60 60-6045 Mohawk Valley Rural Fire Protection District 3,483.86 - 3,483.86 60-6046 Monroe Rural Fire Protection District 130.11 - 130.11 45-4102 Monroe School District 1J 347.22 - 347.22	60-6044	Lowell Rural Fire Protection District	2,179.10	-	2,179.10
45-4032 Mapleton School District 32 3,869.83 - 3,869.83 67-6725 Marcola Water District 54.17 - 54.17 60-6072 McKenzie Fire & Rescue 6,430.35 - 6,430.35 62-6072 McKenzie RFPD - Bond 1.41 - 1.41 67-6727 McKenzie Palisades Water Supply Corp 27.42 - 27.42 73-6727 Water District Bond Retirement 0.07 - 0.07 45-4068 McKenzie School District 68 7,809.60 - 7,809.60 60-6045 Mohawk Valley Rural Fire Protection District 3,483.86 - 3,483.86 60-6046 Monroe Rural Fire Protection District 130.11 - 130.11 45-4102 Monroe School District 1J 347.22 - 347.22	57-0000	Manufactured Structure Ombudsman Fee	197.05	-	197.05
67-6725 Marcola Water District 54.17 - 54.17 60-6072 McKenzie Fire & Rescue 6,430.35 - 6,430.35 62-6072 McKenzie RFPD - Bond 1.41 - 1.41 67-6727 McKenzie Palisades Water Supply Corp 27.42 - 27.42 73-6727 Water District Bond Retirement 0.07 - 0.07 45-4068 McKenzie School District 68 7,809.60 - 7,809.60 60-6045 Mohawk Valley Rural Fire Protection District 3,483.86 - 3,483.86 60-6046 Monroe Rural Fire Protection District 130.11 - 130.11 45-4102 Monroe School District 1J 347.22 - 347.22	60-6060	Mapleton Fire Department	392.12	-	392.12
60-6072 McKenzie Fire & Rescue 6,430.35 - 6,430.35 62-6072 McKenzie RFPD - Bond 1.41 - 1.41 67-6727 McKenzie Palisades Water Supply Corp 27.42 - 27.42 73-6727 Water District Bond Retirement 0.07 - 0.07 45-4068 McKenzie School District 68 7,809.60 - 7,809.60 60-6045 Mohawk Valley Rural Fire Protection District 3,483.86 - 3,483.86 60-6046 Monroe Rural Fire Protection District 130.11 - 130.11 45-4102 Monroe School District 1J 347.22 - 347.22	45-4032	Mapleton School District 32	3,869.83	-	3,869.83
62-6072 McKenzie RFPD - Bond 1.41 - 1.41 67-6727 McKenzie Palisades Water Supply Corp 27.42 - 27.42 73-6727 Water District Bond Retirement 0.07 - 0.07 45-4068 McKenzie School District 68 7,809.60 - 7,809.60 60-6045 Mohawk Valley Rural Fire Protection District 3,483.86 - 3,483.86 60-6046 Monroe Rural Fire Protection District 130.11 - 130.11 45-4102 Monroe School District 1J 347.22 - 347.22	67-6725	Marcola Water District	54.17	-	54.17
67-6727 McKenzie Palisades Water Supply Corp 27.42 - 27.42 73-6727 Water District Bond Retirement 0.07 - 0.07 45-4068 McKenzie School District 68 7,809.60 - 7,809.60 60-6045 Mohawk Valley Rural Fire Protection District 3,483.86 - 3,483.86 60-6046 Monroe Rural Fire Protection District 130.11 - 130.11 45-4102 Monroe School District 1J 347.22 - 347.22	60-6072	McKenzie Fire & Rescue	6,430.35	-	6,430.35
73-6727 Water District Bond Retirement 0.07 - 0.07 45-4068 McKenzie School District 68 7,809.60 - 7,809.60 60-6045 Mohawk Valley Rural Fire Protection District 3,483.86 - 3,483.86 60-6046 Monroe Rural Fire Protection District 130.11 - 130.11 45-4102 Monroe School District 1J 347.22 - 347.22	62-6072	McKenzie RFPD - Bond	1.41	-	1.41
45-4068 McKenzie School District 68 7,809.60 - 7,809.60 60-6045 Mohawk Valley Rural Fire Protection District 3,483.86 - 3,483.86 60-6046 Monroe Rural Fire Protection District 130.11 - 130.11 45-4102 Monroe School District 1J 347.22 - 347.22	67-6727			-	27.42
60-6045 Mohawk Valley Rural Fire Protection District 3,483.86 - 3,483.86 60-6046 Monroe Rural Fire Protection District 130.11 - 130.11 45-4102 Monroe School District 1J 347.22 - 347.22	73-6727	Water District Bond Retirement	0.07	-	0.07
60-6046 Monroe Rural Fire Protection District 130.11 - 130.11 45-4102 Monroe School District 1J 347.22 - 347.22	45-4068	McKenzie School District 68	7,809.60	-	7,809.60
45-4102 Monroe School District 1J 347.22 - 347.22	60-6045	Mohawk Valley Rural Fire Protection District	3,483.86	-	3,483.86
	60-6046	Monroe Rural Fire Protection District	130.11	-	130.11
64-0000 Noti Lighting (0.02) - (0.02)	45-4102	Monroe School District 1J	347.22	-	347.22
	64-0000	Noti Lighting	(0.02)	-	(0.02)



Fund-Code	District Name	Tax Distribution	CG UR Taxes	Total
45-4076	Oakridge School District 76	7,178.42	-	7,178.42
55-0000	Oregon Dept. of Forestry	1,252.04	-	1,252.04
55-0001	Oregon Dept. of Forestry	1,415.50	-	1,415.50
55-0002	Oregon Dept. of Forestry	2,057.28	<u>-</u>	2,057.28 2,605.91
55-0003	Oregon Dept. of Forestry	2,605.91	<u>-</u>	
45-4001	Pleasant Hill School District 1	19,058.30	-	19,058.30
75-0000	Port of Siuslaw	1,412.54	-	1,412.54
67-6735	Rainbow Water & Fire District	6,532.00	-	6,532.00
70-7010	River Road Park & Rec District	8,400.59	-	8,400.59
68-6845	River Road Water Control Subdistrict 1	58.38	-	58.38
67-6740	River Road Water District	4,388.79	-	4,388.79
60-6052	Santa Clara Rural Fire Protection District	4,605.03	-	4,605.03
67-6900	Shangri La Water District	234.43	-	234.43
69-6975	Siuslaw Public Library District	4,349.34	-	4,349.34
60-6056	Siuslaw Rural Fire Protection District	11,661.46	-	11,661.46
45-4097	Siuslaw School District 97J	38,982.76	-	38,982.76
60-6065	South Lane Co. Fire & Rescue	14,894.26	0.22	14,894.48
60-6064	South Lane Co. Fire Protection District	16.81	-	16.81
60-6012	South Lane Co. Fire & Rescue(Creswell RFPD)	9.86	-	9.86
45-4045	South Lane School District 45J	43,324.45	1.40	43,325.85
45-4019	Springfield School District 19	150,066.84	-	150,066.84
60-6068	Swisshome Deadwood Rural Fire Protection District	333.35	-	333.35
60-6075	Upper McKenzie Rural Fire Protection District	999.91	-	999.91
68-6885	Upper Willamette Soil and Water District	3,071.77	-	3,071.77
50-5043	Urban Renewal-City of Florence	2,349.44	-	2,349.44
50-5061	Veneta Urban Renewal Agency	3,366.12	-	3,366.12
65-0000	Western Lane Ambulance District	6,796.58	-	6,796.58
60-6080	Willakenzie Rural Fire Protection District	2,495.02	-	2,495.02
70-7020	Willamalane Park & Rec District	49,020.24	-	49,020.24
60-6084	Zumwalt Rural Fire Protection District	1,389.62	-	1,389.62
Total		1,473,272.90	3.44	1,473,276.34
Total Sched	luled Tax Distribution (Report Total):		1,473,276.34	

Amount to be Distributed	Current Pay Period		\$	3.44
	No Row River Urbar	n Renewal		
City of Cottage Grove Urba	n Renewal Distribution			
Taxing District		Percent of Total		Amount Distributed
Lane County Lane County Bond	24-1789	7.7604103% 0.9488338%	\$	0.27 0.03
City of Cottage Grove	50-5010	37.6645500%		1.29
Lane Community College LCC Bond	48-4180	3.7800708% 1.5868848%		0.13 0.05
Lane ESD	05-0000	1.3628038%		0.05
South Lane School Dist. South Lane SD Bond	45-4045	29.0218586% 11.5642936%		1.00 0.40
South Lane RFPD	60-6065	6.3102943%		0.22
			\$	3.44
Any amount collected for the l Has been added to the Fund l				
			1	





District Fund Account	Description	Year	Period Revenue
LANE COUNTY			
24-1789 LANE COUNTY			
24-1789-27101	Revenue	2021	\$59,030.13
		2020	\$10,408.83
		2019	\$109,539.07
		2018	\$2,317.24
		2017	\$564.60
		2016	(\$151.75)
		2015	(\$117.71)
		2014	\$9.98
		2013	\$5.05
		2012	\$8.45
		2011	\$0.13
		2010	\$0.82
		2009	\$8.23
		2008	\$49.28
		2007	\$1.21
		2006	\$39.88
		2003	\$46.89
		2001	\$12.27
		1999	\$8.58
		1994	\$72.02
		1993	\$66.75
		1992	\$52.66
		1991	\$37.61
24-1789-27102	Interest Revenue	2021	\$2,695.11
		2020	\$1,661.74
		2019	\$2,107.64
		2018	\$5,162.14
		2017	\$230.14
		2016	(\$63.72)
		2015	(\$56.96)
		2014	\$8.64
		2013	\$4.88
		2012	\$8.92
		2011	\$0.15
		2010	\$1.03
		2009	\$11.20
		2008	\$76.13
		2007	\$1.99
		2006	\$68.31
		2003	\$96.37
		2001	\$28.36
		1994	\$220.68
		1993	\$211.63
		1992	\$172.90 \$137.30
24-1789-27103	Refund Interest Revenue	1991 2022	\$127.30 (\$4,959.17)
		Fund Total:	\$189,825.63
24-1900 LATE FILING PENALTIES	_		
24-1900-27101	Revenue	2021	\$514.29
		2020	\$104.94
		2019	\$955.00





strict Fund	Account	Description	Year	Period Revenue
	24-1900-27101	Revenue	2018	\$18.75
			2017	\$4.02
			2016	(\$1.14)
			2015	(\$0.83)
			2014	\$0.07
			2013	\$0.03
			2012	\$0.06
			2010	\$0.01
			2009	\$0.08
			2008	\$0.43
			2007	\$0.01
			2006	\$0.29
			2003	\$0.25
	04 4000 07400	Internal December	2001	\$0.14
	24-1900-27102	Interest Revenue	2021	\$23.48
			2020	\$16.74
			2019	\$18.39
			2018	\$41.86
			2017	\$1.63
			2016	(\$0.48)
			2015	(\$0.38)
			2014	\$0.07
			2013	\$0.03
			2012	\$0.06
			2010	\$0.01
			2009	\$0.11
			2008	\$0.66
			2007	\$0.02
			2006	\$0.50
			2003	\$0.51
			2001	\$0.34
	24-1900-27103	Refund Interest Revenue	2022	(\$40.20)
242-5	5766015 LANE COUNTY EXT SV	IC LOCAL OPTION	Fund Total:	\$1,659.75
242-5	242-5766015-27101	Revenue	2021	\$1,302.85
	242-3766013-27101	Revenue		
			2020	\$123.21
			2019	\$1,295.81
			2018	\$27.37
			2017	\$6.70
			2016	(\$1.79)
	242-5766015-27102	Interest Revenue	2021	\$59.45
			2020	\$19.64
			2019	\$24.93
			2018	\$61.05
			2017	\$2.74
			2016	(\$0.76)
	242-5766015-27103	Refund Interest Revenue	2022	(\$58.71)
			Fund Total:	\$2,862.49
290-1	706 LANE COUNTY LOCAL OP	TION		
	290-1706-27101	Revenue	2021	\$25,592.52
			2020	\$4,518.01
			2019	\$47,513.60
			2018	\$940.71





From 07-01-2022 To 07-31-2022

District	Fund	Account	Description	Year	Period Revenue
		290-1706-27101	Revenue	2017	\$169.43
				2016	(\$45.47)
				2015	(\$50.76)
				2014	\$4.27
				2013	\$2.15
		290-1706-27102	Interest Revenue	2021	\$1,168.45
				2020	\$721.25
				2019	\$914.19
				2018	\$2,095.69
				2017	\$69.06
				2016	(\$19.08)
				2015	(\$24.56)
				2014	\$3.72
				2013	\$2.08
		200 1706 27102	Refund Interest Revenue	2013	
		290-1706-27103	Refund interest Revenue		(\$2,013.44)
	20 470	C LANE COUNTY DOND		Fund Total:	\$81,561.82
	36-170	6 LANE COUNTY - BOND 36-1706-27101	Revenue	2014	\$0.81
		30-1700-27101	Neveriue	2014	\$0.43
				2013	\$0.74
				2012	
					\$0.01
				2010	\$0.07
				2009	\$0.76
				2008	\$4.68
				2007	\$0.12
				2006	\$4.07
				2003	\$5.74
				2001	\$1.70
				1999	\$1.30
				1994	\$3.18
				1993	\$3.38
				1992	\$3.28
				1991	\$3.59
		36-1706-27102	Interest Revenue	2014	\$0.71
				2013	\$0.41
				2012	\$0.77
				2011	\$0.01
				2010	\$0.09
				2009	\$1.03
				2008	\$7.26
				2007	\$0.19
				2006	\$6.97
				2003	\$11.79
				2001	\$3.94
				1994	\$9.73
				1993	\$10.72
				1993	\$10.72 \$10.77
				1991	\$10.77 \$12.15
	64-0000	NOTI LIGHTING		Fund Total:	\$110.40
	J. 0000	64-0000-27101	Revenue	2018	(\$0.01)
				2016	(\$0.01)
				2015	(\$0.01)





From 07-01-2022 To 07-31-2022

District	Fund	Account	Description	Ye	ear	Period Revenue
		64-0000-27102	Interest Revenue	20	018	\$0.01
				20	003	\$0.01
				19	994	\$0.01
				19	993	\$0.01
					992	\$0.01
		64-0000-27103	Refund Interest Revenue	20	022	(\$0.04
				Fund To	otal:	(\$0.02
				District To	otal:	\$276,020.07
				Totals by Year: 20	022	(\$7,071.56
				20	021	\$90,386.28
				20	020	\$17,574.36
				20	019	\$162,368.63
				20	018	\$10,664.81
				20	017	\$1,048.32
				20	016	(\$284.20
				20	015	(\$251.2
				20	014	\$28.2
				20	013	\$15.00
				20	012	\$19.0
				20	011	\$0.3
				20	010	\$2.0
				20	009	\$21.4
					800	\$138.4
					007	\$3.54
					006	\$120.0
					003	\$161.50
					001	\$46.7
					999	\$9.8
					994	\$305.6
					993	\$292.49
					992	\$239.62
					991	\$180.65



From 07-01-2022 To 07-31-2022

District	Fund	Account	Description	Year	Period Revenue
LANE C	OUNTY -	- MISCELLANEOUS REVENUE			
	01-900	0 PREPAYMENTS			
		01-9000-27101-011	Prepay Suspense	2022	\$5,448.95
		01-9000-27101-022	Prepay Personal	2022	\$501.50
		01-9000-27101-023	Prepay Manufactured Structure	2022	\$2,370.71
		01-9000-27101-024	Prepay Plat	2022	\$176,296.01
		01-9000-27101-025	Prepay Farm Deferrals	2022	\$21,847.80
		01-9000-27101-033	Prepay Clerical Error	2022	\$11,140.73
				Fund Total:	\$217,605.70
	1001	REFUNDS & OVER/SHORT			
		01-0000-11002	Over and Short	2022	(\$4.99
		01-0000-27105	Refund	2022	(\$1,305,700.13
	24 000	O IC DEVENUE		Fund Total:	(\$1,305,705.12
	24-000		Payanua	2024	64 74E 47
		24-0000-27101	Revenue	2021	\$1,745.17 \$248.57
				2020	\$248.57
				2019	\$96.66
				2018	\$60.00
				2017	\$1.35
				2016	\$20.00
				2015	\$0.00
				2014	\$146.66
				2011	\$20.00
				2008	\$15.00
				2007	\$15.00
				2001	\$15.00
		24-2710450-46652	Warrant Recording Fee Revenue	2021	\$2,760.28
				2020	\$397.70
				2019	\$154.65
				2018	\$96.00
				2017	\$0.00
				2016	\$32.00
				2015	\$0.00
				2011	\$32.00
				2008	\$32.00
		24-2710460-46652	HCSD Recording Fee Revenue	2016	\$21.00
				2015	\$0.00
				2011	\$16.00
				Fund Total:	\$5,925.04
	24-010	9 LC - MISC FEES			
		24-0109-43350-020	Late Filing Fees	2022	\$1,764.93
		24-0109-43370-040	Foreclosure Fee	2017	\$50.00
				2014	\$225.00
		24-0109-44450-020	Public Information(PTM)	2022	\$172.00
		24-0109-44450-080	Public Information(Appraisal)	2022	\$595.00
		24-0109-46684-020	AT Application Fee	2022	\$100.00
		24-0109-48985-040	Bank Return Item Fee	2021	\$207.23
				2014	\$35.00
				Fund Total:	\$3,149.16



Description District Fund Year **Period Revenue** Account **District Total:** (\$1,079,025.22) Totals by Year: 2022 (\$1,085,467.49) 2021 \$4,712.68 \$646.27 2020 2019 \$251.31 2018 \$156.00 2017 \$51.35 2016 \$73.00 2015 \$0.00 2014 \$406.66

2011

2008

2007

2001

\$68.00

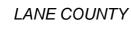
\$47.00

\$15.00

\$15.00



District Fun	d Account	Description	Year	Period Revenue
STATE OF OF	REGON			
56-0	0000 CAFR INTEREST TIER 1			
	56-0000-27102	Interest Revenue	2021	\$14,990.25
			2020	\$9,378.79
			2019	\$11,739.21
			2018	\$28,255.32
			2017	\$1,192.22
			2016	(\$361.39
			2015	(\$322.95
			2014	\$43.26
			2013	\$26.17
			2012	\$45.30
			2011	\$0.86
			2010	\$5.38
			2009	\$59.65
			2008	\$397.48
			2007	\$10.30
			2006	\$362.84
			2003	\$507.74
			2001	\$143.78
			1994	\$1,318.91 \$1,364.54
			1993	\$1,364.51
			1992 1991	\$1,413.12 \$1,128.87
				
56-0	0001 CAFR INTEREST TIER 2		Fund Total:	\$71,699.62
	56-0001-27102	Interest Revenue	2021	\$5,137.63
			2020	\$3,149.47
			2019	\$3,986.05
			2018	\$9,706.87
			2017	\$408.80
			2016	(\$133.09
			2015	(\$120.82
			2014	\$14.74
			2013	\$9.10
			2012	\$16.31
			2011	\$0.28
			2010	\$1.91
			2009	\$20.94
			2008	\$135.83
			2007	\$3.51
			2006	\$126.62
			2003	\$183.63
			2001	\$49.96
			1994	\$410.88
			1993	\$390.05
			1992	\$374.46
			1991	\$275.21
			Fund Total:	\$24,148.34





From 07-01-2022 To 07-31-2022

istrict	Fund	Account	Description	Year	Period Revenue
			District	Total:	\$95,847.96
			Totals by Year:	2021	\$20,127.88
				2020	\$12,528.26
				2019	\$15,725.26
				2018	\$37,962.19
				2017	\$1,601.02
				2016	(\$494.48)
				2015	(\$443.77)
				2014	\$58.00
				2013	\$35.27
				2012	\$61.61
				2011	\$1.14
				2010	\$7.29
				2009	\$80.59
				2008	\$533.31
				2007	\$13.81
				2006	\$489.46
				2003	\$691.37
				2001	\$193.74
				1994	\$1,729.79
				1993	\$1,754.56
				1992	\$1,787.58
					. ,

\$1,404.08

1991





District Fund	Account	Description	Year	Period Revenue
CITY OF COBUR	RG			
50-500	5 CITY OF COBURG			
	50-5005-27101	Revenue	2021	\$1,105.06
			2020	\$194.89
			2019	\$1,998.51
			2018	\$39.16
			2017	\$9.05
			2016	(\$2.44)
			2015	(\$1.87)
			2014	\$0.12
			2013	\$0.07
			2012	\$0.13
			2010	\$0.01
			2009	\$0.13
			2008	\$0.83
			2007	\$0.02
			2006	\$0.69
			2003	\$0.87
			2001	\$0.20
			1999	\$0.14
			1994	\$1.09
			1993	\$0.82
			1992	\$0.76
			1991	\$0.53
	50-5005-27102	Interest Revenue	2021	\$32.41
			2020	\$19.99
			2019	\$24.75
			2018	\$56.07
			2017	\$2.41
			2016	(\$0.60)
			2015	(\$0.54)
			2014	\$0.07
			2013	\$0.04
			2012	\$0.09
			2010	\$0.01
			2009	\$0.11
			2008	\$0.83
			2007	\$0.02
			2006	\$0.76
			2003	\$1.15
			2001	\$0.31
			1994	\$2.15
			1993	\$1.68
			1992	\$1.60
		5.4.11	1991	\$1.14
	50-5005-27103	Refund Interest Revenue	2022	(\$83.88)
			Fund Total:	\$3,409.34

LANE COUNTY



Fund Revenue Distribution For Period From 07-01-2022 To 07-31-2022

District Fund Year **Period Revenue** Account Description **District Total:** \$3,409.34 Totals by Year: 2022 (\$83.88) 2021 \$1,137.47 2020 \$214.88 2019 \$2,023.26 2018 \$95.23 2017 \$11.46 2016 (\$3.04) 2015 (\$2.41) 2014 \$0.19 2013 \$0.11 2012 \$0.22 2010 \$0.02 2009 \$0.24 2008 \$1.66 2007 \$0.04 2006 \$1.45 2003 \$2.02 2001 \$0.51 1999 \$0.14 1994 \$3.24

\$2.50

\$2.36

\$1.67

1993

1992

1991





District Fund	I Account	Description	Year	Period Revenue
CITY OF COTT	AGE GROVE			
50-50	010 CITY OF COTTAGE GROVE			
	50-5010-27101	Revenue	2021	\$6,744.96
			2020	\$1,179.90
			2019	\$12,345.89
			2018	\$260.84
			2017	\$63.53
			2016	(\$17.20)
			2015	(\$13.36)
			2014	\$1.14
			2013	\$0.58
			2012	\$0.96
			2011	\$0.01
			2010	\$0.10
			2009	\$0.95
			2008	\$5.73
			2007	\$0.14
			2006	\$4.49
			2003	\$4.12
			2001	\$1.27
			1999	\$0.93
			1994	\$10.05
			1993	\$9.16
			1992	\$7.55
			1991	\$5.34
	50-5010-27102	Interest Revenue	2021	\$197.82
			2020	\$121.01
			2019	\$152.89
			2018	\$373.29
			2017	\$16.97
			2016	(\$4.32)
			2015	(\$3.80)
			2014	\$0.66
			2013	\$0.36
			2012	\$0.66
			2011	\$0.01
			2010	\$0.08
			2009	\$0.83
			2008	\$5.67
			2007	\$0.15 \$4.95
			2006	\$4.95 \$5.44
			2003 2001	\$5.44 \$1.89
			1994	\$1.69 \$19.78
			1993	\$18.66
			1993	\$15.92
			1991	\$13.92 \$11.61
	50-5010-27103	Refund Interest Revenue	2022	(\$558.26)
			_	
			Fund Total:	\$20,999.35





District Fund Account Description Year Period Revenue

Distric	t Total:	\$20,999.35
Totals by Year:	2022	(\$558.26)
	2021	\$6,942.78
	2020	\$1,300.91
	2019	\$12,498.78
	2018	\$634.13
	2017	\$80.50
	2016	(\$21.52)
	2015	(\$17.16)
	2014	\$1.80
	2013	\$0.94
	2012	\$1.62
	2011	\$0.02
	2010	\$0.18
	2009	\$1.78
	2008	\$11.40
	2007	\$0.29
	2006	\$9.44
	2003	\$9.56
	2001	\$3.16
	1999	\$0.93
	1994	\$29.83
	1993	\$27.82
	1992	\$23.47
	1991	\$16.95





District	Fund	Account	Description	Year	Period Revenue
CITY OF	CRESW	/ELL			
	50-501	5 CITY OF CRESWELL			
		50-5015-27101	Revenue	2021	\$1,429.12
				2020	\$253.17
				2019	\$2,689.89
				2018	\$56.27
				2017	\$13.51
				2016	(\$3.62)
				2015	(\$2.78)
				2014	\$0.24
				2013	\$0.12
				2012	\$0.20
				2010	\$0.02
				2009	\$0.18
				2008	\$1.11
				2007	\$0.03
				2006	\$0.82
				2003	\$0.77
				2001	\$0.18
				1999	\$0.12
				1994	\$0.97
				1993	\$0.87
				1992	\$0.81
				1991	\$0.56
		50-5015-27102	Interest Revenue	2021	\$41.92
				2020	\$25.99
				2019	\$33.31
				2018	\$80.53
				2017	\$3.60
				2016	(\$0.91)
				2015	(\$0.79)
				2014	\$0.14
				2013	\$0.08
				2012	\$0.14
				2010	\$0.02
				2009	\$0.16
				2008	\$1.09
				2007	\$0.03
				2006	\$0.90
				2003	\$1.01
				2001	\$0.26
				1994	\$1.91
				1993	\$1.77
				1992	\$1.71
				1991	\$1.22
		50-5015-27103	Refund Interest Revenue	2022	(\$120.43)
				Fund Total:	\$4,516.22





District Fund Year **Period Revenue** Account Description **District Total:** \$4,516.22 Totals by Year: 2022 (\$120.43) 2021 \$1,471.04 2020 \$279.16 2019 \$2,723.20 2018 \$136.80 2017 \$17.11 2016 (\$4.53) 2015 (\$3.57)2014 \$0.38 2013 \$0.20 2012 \$0.34 2010 \$0.04 2009 \$0.34

2008

2007

2006

2003

2001

1999

1994

1993

1992

1991

\$2.20

\$0.06

\$1.72

\$1.78

\$0.44

\$0.12

\$2.88

\$2.64

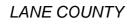
\$2.52

\$1.78





E0 E0	TY OF EUGENE			
50-50	030-27101	Revenue	2021	\$173,795.33
			2020	\$30,717.64
			2019	\$321,832.07
			2018	\$6,862.64
			2017	\$1,632.08
			2016	(\$440.37)
			2015	(\$339.45)
			2014	\$28.89
			2013	\$14.62
			2012	\$24.34
			2011	\$0.46
			2010	\$2.51
			2009	\$24.98
			2008	\$136.74
			2007	\$3.48
			2006	\$124.46
			2003	\$152.38
			2001	\$36.30
			1999	\$23.65
			1994	\$209.70
			1993	\$194.38
			1992	\$180.90
			1991	\$125.07
50-50	030-27102	Interest Revenue	2021	\$5,097.19
			2020	\$3,150.19
			2019	\$3,985.27
			2018	\$9,819.74
			2017	\$436.39
			2016	(\$110.52)
			2015	(\$96.52)
			2014	\$16.60
			2013	\$9.03
			2012	\$16.46
			2011	\$0.28
			2010	\$1.97
			2009 2008	\$21.78 \$136.59
			2007	\$3.62
			2007	\$136.77
			2003	\$201.10
			2003	\$53.80
			1994	\$412.79
			1993	\$395.87
			1993	\$381.53
			1991	\$271.97
50-50	030-27103	Refund Interest Revenue	2022	(\$14,684.72)
			Fund Total:	\$544,999.98





District Fund Account Description Year Period Revenue

District	Total:	\$544,999.98
Totals by Year:	2022	(\$14,684.72)
	2021	\$178,892.52
	2020	\$33,867.83
	2019	\$325,817.34
	2018	\$16,682.38
	2017	\$2,068.47
	2016	(\$550.89)
	2015	(\$435.97)
	2014	\$45.49
	2013	\$23.65
	2012	\$40.80
	2011	\$0.74
	2010	\$4.48
	2009	\$46.76
	2008	\$273.33
	2007	\$7.10
	2006	\$261.23
	2003	\$353.48
	2001	\$90.10
	1999	\$23.65
	1994	\$622.49
	1993	\$590.25
	1992	\$562.43
	1991	\$397.04





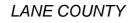
District	Fund	Account	Description	Year	Period Revenue
CITY OF	FLORE	NCE			
	50-503	5 CITY OF FLORENCE			
		50-5035-27101	Revenue	2021	\$3,850.53
				2020	\$682.16
				2019	\$7,186.65
				2018	\$151.94
				2017	\$37.35
				2016	(\$10.14)
				2015	(\$7.92)
				2014	\$0.71
				2013	\$0.38
				2012	\$0.56
				2011	\$0.01
				2010	\$0.06
				2009	\$0.63
				2008	\$3.76
				2007	\$0.09
				2006	\$3.04
				2003	\$3.52
				2001	\$0.95
				1999	\$0.75
				1994	\$6.98
				1993	\$4.66
				1992	\$4.71
				1991	\$3.27
		50-5035-27102	Interest Revenue	2021	\$112.93
				2020	\$69.94
				2019	\$88.99
				2018	\$217.46
				2017	\$9.98
				2016	(\$2.54)
				2015	(\$2.25)
				2014	\$0.42
				2013	\$0.24
				2012	\$0.39
				2011	\$0.01
				2010	\$0.05
				2009	\$0.55
				2008	\$3.72
				2007	\$0.10
				2006	\$3.35
				2003	\$4.65
				2001	\$1.41
				1994	\$13.74
				1993	\$9.49
				1992	\$9.93
				1991	\$7.11
		50-5035-27103	Refund Interest Revenue	2022	(\$325.19)
				Fund Total:	\$12,149.13






District Fund Account Description Year Period Revenue

District Total:		\$12,149.13
Totals by Year:	2022	(\$325.19)
	2021	\$3,963.46
	2020	\$752.10
	2019	\$7,275.64
	2018	\$369.40
	2017	\$47.33
	2016	(\$12.68)
	2015	(\$10.17)
	2014	\$1.13
	2013	\$0.62
	2012	\$0.95
	2011	\$0.02
	2010	\$0.11
	2009	\$1.18
	2008	\$7.48
	2007	\$0.19
	2006	\$6.39
	2003	\$8.17
	2001	\$2.36
	1999	\$0.75
	1994	\$20.72
	1993	\$14.15
	1992	\$14.64
	1991	\$10.38





District	Fund	Account	Description	Year	Period Revenue
CITY OF J	JUNCTI	ON CITY			
;	50-5040	CITY OF JUNCTION CITY			
		50-5040-27101	Revenue	2021	\$4,006.17
				2020	\$680.70
				2019	\$7,243.18
				2018	\$148.41
				2017	\$35.20
				2016	(\$9.40)
				2015	(\$7.25)
				2014	\$0.60
				2013	\$0.31
				2012	\$0.50
				2011	\$0.01
				2010	\$0.05
				2009	\$0.47
				2008	\$2.85
				2007	\$0.06
				2006	\$2.10
				2003	\$2.50
				2001	\$0.66
				1999	\$0.46
				1994	\$4.55
				1993	\$4.10
				1992	\$3.88
				1991	\$2.69
		50-5040-27102	Interest Revenue	2021	\$117.50
				2020	\$69.82
				2019	\$89.68
				2018	\$212.39
				2017	\$9.42
				2016	(\$2.37)
				2015	(\$2.05)
				2014	\$0.36
				2013	\$0.19
				2012	\$0.35
				2011	\$0.01
				2010	\$0.04
				2009	\$0.42 \$2.75
				2008 2007	\$2.75
				2007	\$0.07 \$2.32
				2003	\$3.30
				2003	\$0.97
				1994	\$8.95
				1993	\$8.34
				1992	\$8.18
				1991	\$5.85
		50-5040-27103	Refund Interest Revenue	2022	(\$317.64)
				Fund Total:	\$12,341.65





District Fund Account Description Year Period Revenue

Distric	t Total:	\$12,341.65
Totals by Year:	2022	(\$317.64)
	2021	\$4,123.67
	2020	\$750.52
	2019	\$7,332.86
	2018	\$360.80
	2017	\$44.62
	2016	(\$11.77)
	2015	(\$9.30)
	2014	\$0.96
	2013	\$0.50
	2012	\$0.85
	2011	\$0.02
	2010	\$0.09
	2009	\$0.89
	2008	\$5.60
	2007	\$0.13
	2006	\$4.42
	2003	\$5.80
	2001	\$1.63
	1999	\$0.46
	1994	\$13.50
	1993	\$12.44
	1992	\$12.06
	1991	\$8.54





District	Fund	Account	Description	Year	Period Revenue
CITY OF	LOWEL	L			
	50-504	5 CITY OF LOWELL			
		50-5045-27101	Revenue	2021	\$233.39
				2020	\$35.81
				2019	\$381.13
				2018	\$8.02
				2017	\$1.96
				2016	(\$0.53)
				2015	(\$0.41)
				2014	\$0.04
				2013	\$0.02
				2012	\$0.03
				2009	\$0.03
				2008	\$0.16
				2006	\$0.13
				2003	\$0.13
				2001	\$0.04
				1999	\$0.03
				1994	\$0.25
				1993	\$0.21
				1992	\$0.23
				1991	\$0.16
		50-5045-27102	Interest Revenue	2021	\$6.85
				2020	\$3.69
				2019	\$4.74
				2018	\$11.50
				2017	\$0.53
				2016	(\$0.14)
				2015	(\$0.12)
				2014	\$0.02
				2013	\$0.01
				2012	\$0.02
				2009	\$0.02
				2008	\$0.16
				2006	\$0.14
				2003	\$0.18
				2001	\$0.05
				1994	\$0.49
				1993	\$0.42
				1992	\$0.48
				1991	\$0.34
		50-5045-27103	Refund Interest Revenue	2022	(\$17.18)
				Fund Total:	\$673.03

LANE COUNTY

100

Fund Revenue Distribution For Period From 07-01-2022 To 07-31-2022

District Fund Description Year **Period Revenue** Account **District Total:** \$673.03 Totals by Year: 2022 (\$17.18) 2021 \$240.24 2020 \$39.50 2019 \$385.87 2018 \$19.52 2017 \$2.49 2016 (\$0.67) 2015 (\$0.53)2014 \$0.06 2013 \$0.03 2012 \$0.05 2009 \$0.05 2008 \$0.32 2006 \$0.27 2003 \$0.31 2001 \$0.09 1999 \$0.03 1994 \$0.74

\$0.63

\$0.71

\$0.50

1993

1992

1991





District	Fund	Account	Description	Year	Period Revenue
CITY OF	OAKRIE	DGE			
	50-5050	O CITY OF OAKRIDGE			
		50-5050-27101	Revenue	2021	\$1,504.23
				2020	\$263.79
				2019	\$2,800.35
				2018	\$58.52
				2017	\$14.36
				2016	(\$3.86)
				2015	(\$3.00)
				2014	\$0.28
				2013	\$0.14
				2012	\$0.24
				2010	\$0.02
				2009	\$0.24
				2008	\$1.42
				2007	\$0.03
				2006	\$1.13
				2003	\$1.38
				2001	\$0.38
				1999	\$0.28
				1994	\$2.69
				1993	\$2.42
				1992	\$2.08
				1991	\$1.55
		50-5050-27102	Interest Revenue	2021	\$44.13
				2020	\$27.07
				2019	\$34.66
				2018	\$83.79
				2017	\$3.83
				2016	(\$0.97)
				2015	(\$0.85)
				2014	\$0.17
				2013	\$0.09
				2012	\$0.16
				2010	\$0.02
				2009	\$0.21
				2008	\$1.40
				2007	\$0.04
				2006	\$1.24
				2003	\$1.82
				2001	\$0.56
				1994	\$5.29
				1993	\$4.92
				1992	\$4.39
				1991	\$3.37
		50-5050-27103	Refund Interest Revenue	2022	(\$125.29)
				Fund Total:	\$4,738.72

LANE COUNTY



Fund Revenue Distribution For Period From 07-01-2022 To 07-31-2022

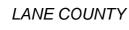
District Fund Account Description Year Period Revenue

Distric	t Total:	\$4,738.72
Totals by Year:	2022	(\$125.29)
	2021	\$1,548.36
	2020	\$290.86
	2019	\$2,835.01
	2018	\$142.31
	2017	\$18.19
	2016	(\$4.83)
	2015	(\$3.85)
	2014	\$0.45
	2013	\$0.23
	2012	\$0.40
	2010	\$0.04
	2009	\$0.45
	2008	\$2.82
	2007	\$0.07
	2006	\$2.37
	2003	\$3.20
	2001	\$0.94
	1999	\$0.28
	1994	\$7.98
	1993	\$7.34
	1992	\$6.47
	1991	\$4.92





District	Fund	Account	Description	Year	Period Revenue
CITY OF	SPRING	GFIELD			
	50-505	5 CITY OF SPRINGFIELD			
		50-5055-27101	Revenue	2021	\$46,301.60
				2020	\$8,185.59
				2019	\$88,141.03
				2018	\$1,749.21
				2017	\$420.52
				2016	(\$115.51)
				2015	(\$89.22)
				2014	\$8.15
				2013	\$4.08
				2012	\$6.81
				2011	\$0.10
				2010	\$0.66
				2009	\$6.66
				2008	\$39.79
				2007	\$0.85
				2006	\$27.31
				2003	\$32.44
				2001	\$7.00
				1999	\$5.13
				1994	\$44.12
				1993	\$43.89
				1992	\$41.33
				1991	\$29.34
		50-5055-27102	Interest Revenue	2021	\$1,357.98
				2020	\$839.44
				2019	\$1,091.44
				2018	\$2,503.23
				2017	\$112.42
				2016	(\$29.00)
				2015	(\$25.36)
				2014	\$4.74
				2013	\$2.54
				2012	\$4.61
				2011	\$0.08
				2010	\$0.53
				2009	\$5.82
				2008	\$37.80
				2007	\$0.90
				2006	\$30.05
				2003	\$42.83
				2001	\$10.40
				1994	\$86.84
				1993	\$89.38
				1992	\$87.17
				1991	\$63.79
		50-5055-27103	Refund Interest Revenue	2022	(\$3,743.59)
				Fund Total:	\$147,464.92





District Fund Account Description Year Period Revenue

Distric	t Total:	\$147,464.92
Totals by Year:	2022	(\$3,743.59)
	2021	\$47,659.58
	2020	\$9,025.03
	2019	\$89,232.47
	2018	\$4,252.44
	2017	\$532.94
	2016	(\$144.51)
	2015	(\$114.58)
	2014	\$12.89
	2013	\$6.62
	2012	\$11.42
	2011	\$0.18
	2010	\$1.19
	2009	\$12.48
	2008	\$77.59
	2007	\$1.75
	2006	\$57.36
	2003	\$75.27
	2001	\$17.40
	1999	\$5.13
	1994	\$130.96
	1993	\$133.27
	1992	\$128.50
	1991	\$93.13





District Fund	Account	Description	Year	Period Revenue
CITY OF VENET	·A			
50-506	0 CITY OF VENETA			
	50-5060-27101	Revenue	2021	\$2,335.89
			2020	\$402.26
			2019	\$4,217.54
			2018	\$89.18
			2017	\$22.12
			2016	(\$5.83)
			2015	(\$4.53)
			2014	\$0.37
			2013	\$0.19
			2012	\$0.34
			2011	\$0.01
			2010	\$0.03
			2009	\$0.30
			2008	\$1.80
			2007	\$0.04
			2006	\$1.31
			2003	\$1.23
			2001	\$0.30
			1999	\$0.22
			1994	\$2.48
			1993	\$2.22
			1992	\$1.59
			1991	\$1.20
	50-5060-27102	Interest Revenue	2021	\$68.52
			2020	\$41.26
			2019	\$52.22
			2018	\$127.64
			2017	\$5.90
			2016	(\$1.47)
			2015	(\$1.28)
			2014	\$0.23
			2013	\$0.12
			2012	\$0.23
			2010	\$0.03
			2009	\$0.27
			2008	\$1.76
			2007	\$0.04
			2006	\$1.45
			2003	\$1.62
			2001	\$0.45
			1994	\$4.89
			1993	\$4.52
			1992	\$3.35
			1991	\$2.60
	50-5060-27103	Refund Interest Revenue	2022	(\$190.90)
			Fund Total:	\$7,193.71



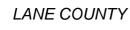


District Fund Account Description Year Period Revenue

District Total: \$7,193.71

Totals by Year: 2022 (\$190.90)

District Total:		\$7,193.71
Totals by Year:	2022	(\$190.90)
	2021	\$2,404.41
	2020	\$443.52
	2019	\$4,269.76
	2018	\$216.82
	2017	\$28.02
	2016	(\$7.30)
	2015	(\$5.81)
	2014	\$0.60
	2013	\$0.31
	2012	\$0.57
	2011	\$0.01
	2010	\$0.06
	2009	\$0.57
	2008	\$3.56
	2007	\$0.08
	2006	\$2.76
	2003	\$2.85
	2001	\$0.75
	1999	\$0.22
	1994	\$7.37
	1993	\$6.74
	1992	\$4.94
	1991	\$3.80





District	Fund	Account	Description	Year	Period Revenue
CITY OF	WESTF	IR			
	50-506	5 CITY OF WESTFIR			
		50-5065-27101	Revenue	2021	\$179.16
				2020	\$31.68
				2019	\$336.94
				2018	\$7.09
				2017	\$1.74
				2016	(\$0.51)
				2015	(\$0.40)
				2014	\$0.03
				2013	\$0.02
				2012	\$0.03
				2009	\$0.03
				2008	\$0.15
				2006	\$0.13
				2003	\$0.15
				2001	\$0.04
				1999	\$0.03
				1994	\$0.25
				1993	\$0.20
				1992	\$0.18
				1991	\$0.13
		50-5065-27102	Interest Revenue	2021	\$5.23
				2020	\$3.26
				2019	\$4.17
				2018	\$10.14
				2017	\$0.47
				2016	(\$0.13)
				2015	(\$0.12)
				2014	\$0.02
				2013	\$0.01
				2012	\$0.01
				2009	\$0.02
				2008	\$0.15
				2006	\$0.14
				2003	\$0.20
				2001	\$0.06
				1994	\$0.49
				1993	\$0.41
				1992	\$0.37
				1991	\$0.27
		50-5065-27103	Refund Interest Revenue	2022	(\$15.18)
				Fund Total:	\$567.06

LANE COUNTY



Fund Revenue Distribution For Period From 07-01-2022 To 07-31-2022

District Fund Description Year **Period Revenue** Account **District Total:** \$567.06 Totals by Year: 2022 (\$15.18) 2021 \$184.39 2020 \$34.94 2019 \$341.11 2018 \$17.23 2017 \$2.21 2016 (\$0.64)2015 (\$0.52)2014 \$0.05 2013 \$0.03 2012 \$0.04 2009 \$0.05 2008 \$0.30 2006 \$0.27 2003 \$0.35 2001 \$0.10 1999 \$0.03 1994 \$0.74

\$0.61

\$0.55

\$0.40

1993

1992

1991



District	Fund	Account	Description	Year	Period Revenue
EUG TA	X 13				
	50-5036	EUG TAX 13			
		50-5036-27101	Revenue	1994	\$0.07
				1993	\$0.07
			1992	\$0.07	
				1991	\$0.04
		50-5036-27102	Interest Revenue	1994	\$0.15
				1993	\$0.14
				1992	\$0.14
				1991	\$0.09
				Fund Total:	\$0.77
				District Total:	\$0.77
				Totals by Year: 1994	\$0.22
				1993	\$0.21
				1992	\$0.21
				1991	\$0.13



Fund Revenue Distribution For Period

From 07-01-2022 To 07-31-2022

District Fund	Account	Description	Year	Period Revenue
EUG93-06TD				
50-5039	EUG93-06TD			
	50-5039-27101	Revenue	1994	\$0.01
	50-5039-27102	Interest Revenue	1994	\$0.01
			Fund Total:	\$0.02
			District Total:	\$0.02
			Totals by Year: 1994	\$0.02

District Fund Account	Description	Year	Period Revenue
EUG97-05TD			
50-5041 EUG97-05TD			
50-5041-27102	Interest Revenue	1994	\$0.01
		Fund Total:	\$0.01
		District Total:	\$0.01
		Totals by Year: 1994	\$0.01



District	Fund	Account	Description	Year	Period Revenue
EUGENE	E 10				
	50-5037	7 EUGENE 10 - GENERAL FUND			
		50-5037-27101	Revenue	1994	\$0.04
				1993	\$0.04
				1992	\$0.03
				1991	\$0.01
	50-5037-27102	50-5037-27102	Interest Revenue	1994	\$0.07
			1993	\$0.07	
				1992	\$0.07
				1991	\$0.03
				Fund Total:	\$0.36
				District Total:	\$0.36
			Totals	s by Year: 1994	\$0.11
				1993	\$0.11
				1992	\$0.10
				1991	\$0.04

Fund Revenue Distribution For Period

From 07-01-2022 To 07-31-2022

District Fund	Account	Description	Year	Period Revenue
EUGENE TD93-06	5			_
50-5038	EUGENE TD93-06			
	50-5038-27101	Revenue	1994	\$0.13
			1993	\$0.03
	50-5038-27102	Interest Revenue	1994	\$0.26
			1993	\$0.05
			Fund Total:	\$0.47
			District Total:	\$0.47
		Tota	ls by Year: 1994	\$0.39
			1993	\$0.08





District	Fund	Account	Description	Year	Period Revenue
BAILEY	SPENCE	R RURAL FIRE PROTECTION DIS			
	60-6004	4 BAILEY SPENCER RFPD			
		60-6004-27101	Revenue	2021	\$195.06
				2020	\$34.40
				2019	\$365.97
				2018	\$7.76
				2017	\$1.89
				2016	(\$0.52)
				2015	(\$0.39)
				2014	\$0.03
				2013	\$0.02
				2012	\$0.03
				2009	\$0.03
				2008	\$0.15
				2006	\$0.13
				2003	\$0.15
				2001	\$0.04
				1999	\$0.03
				1994	\$0.32
				1993	\$0.26
				1992	\$0.23
				1991	\$0.16
		60-6004-27102	Interest Revenue	2021	\$5.69
				2020	\$3.55
				2019	\$4.54
				2018	\$11.14
				2017	\$0.49
				2016	(\$0.12)
				2015	(\$0.12) \$0.02
				2014 2013	\$0.02 \$0.01
				2013	\$0.01 \$0.02
				2009	\$0.02
				2008	\$0.02
				2006	\$0.14
				2003	\$0.20
				2001	\$0.06
				1994	\$0.62
				1993	\$0.53
				1992	\$0.49
				1991	\$0.36
		60-6004-27103	Refund Interest Revenue	2022	(\$16.65)
				Fund Total:	\$616.89



Fund Revenue Distribution For Period From 07-01-2022 To 07-31-2022

District Fund Description Year **Period Revenue** Account **District Total:** \$616.89 Totals by Year: 2022 (\$16.65) 2021 \$200.75 2020 \$37.95 2019 \$370.51 2018 \$18.90 2017 \$2.38 2016 (\$0.64)2015 (\$0.51) 2014 \$0.05 2013 \$0.03 2012 \$0.05 2009 \$0.05 2008 \$0.30 2006 \$0.27 2003 \$0.35 2001 \$0.10 1999 \$0.03 1994 \$0.94

\$0.79

\$0.72

\$0.52

1993

1992

1991





District Fund Account	Description	Year	Period Revenue
COBURG RURAL FIRE PROTECTION DISTF	RICT		
60-6008 COBURG RFPD			
60-6008-27101	Revenue	2021	\$950.42
		2020	\$166.82
		2019	\$1,728.36
		2018	\$35.12
		2017	\$7.14
		2016	(\$1.91)
		2015	(\$1.48)
		2014	\$0.12
		2013	\$0.06
		2012	\$0.10
		2010	\$0.01
		2009	\$0.10
		2008	\$0.65
		2007	\$0.02
		2006	\$0.51
		2003	\$0.63
		2001	\$0.15
		1999	\$0.11
		1994	\$0.46
		1993	\$0.65
		1992	\$0.39
		1991	\$0.27
60-6008-27102	Interest Revenue	2021	\$27.89
00 0000 27 102	interest Nevenue	2020	\$17.11
		2019	\$21.42
		2018	\$50.29
		2017	\$1.89
		2016	(\$0.48)
		2015	(\$0.42)
		2014	\$0.07
		2013	\$0.04
		2012	\$0.07
		2012	\$0.01
		2009	\$0.09
			\$0.64
		2008	
		2007 2006	\$0.02 \$0.57
		2003	\$0.83
		2003	\$0.23
			\$0.23
		1994	\$1.33
		1993	\$0.82
		1992	
60 6000 27102	Defund Internet Devenue	1991 2022	\$0.58 (\$75.40)
60-6008-27103	Refund Interest Revenue		(\$75.19)
	_	Fund Total:	\$2,937.41
62-6008 COBURG RFPD - BOND 62-6008-27101	Revenue	2017	\$0.91
02-0000-27 10 1	Nevellue		
		2016	(\$0.21) (\$0.18)
		2015	(\$0.18)
		2014	\$0.02 \$0.04
		2013	\$0.01





Fund Revenue Distribution For Period

COUNTY		From 07-01-2022 To 07-31-202	22	
District Fund	Account	Description	Year	Period Revenue
	62-6008-27101	Revenue	2012	\$0.02
			2009	\$0.02
			2008	\$0.13
			2006	\$0.13
			2003	\$0.21
			1999	\$0.01
			1994	\$0.11
			1993	\$0.08
			1992	\$0.08
		<u>-</u>	1991	\$0.06
	62-6008-27102	Interest Revenue	2017	\$0.23
			2016	(\$0.07)
			2015	(\$0.05)
			2013	\$0.01
			2012	\$0.01
			2009	\$0.02
			2008	\$0.14
			2006	\$0.14
			2003 1994	\$0.28 \$0.21
			1994	\$0.21
			1993	\$0.17
			1992	\$0.17
			Fund Total:	\$2.77
			District Total:	\$2,940.18
			Totals by Year: 2022	(\$75.19)
			2021	\$978.31
			2020	\$183.93
			2019	\$1,749.78
			2018	\$85.41
			2017	\$10.17
			2016	(\$2.67)
			2015	(\$2.13)
			2013	\$0.21
			2013 2012	\$0.12 \$0.20
			2010	\$0.02
			2009	\$0.23
			2008	\$1.56
			2007	\$0.04
			2006	\$1.35
			2003	\$1.95
			2001	\$0.38
			1999	\$0.12
			1994	\$1.68
			1993	\$2.22
			1992	\$1.46
			1991	\$1.03



District Fund Account	Description	Year	Period Revenue
CRESWELL RURAL FIRE PROTECTION DISTRIC	СТ		
60-6012 CRESWELL RFPD			
60-6012-27101	Revenue	2001	\$0.17
		1999	\$0.12
		1994	\$0.97
		1993	\$0.90
		1992	\$0.88
		1991	\$0.30
60-6012-27102	Interest Revenue	2001	\$0.25
		1994	\$1.92
		1993	\$1.84
		1992	\$1.85
		1991	\$0.66
		Fund Total:	\$9.86
		District Total:	\$9.86
		Totals by Year: 2001	\$0.42
		1999	\$0.12
		1994	\$2.89
		1993	\$2.74
		1992	\$2.73
		1991	\$0.96





District Fund Account	Description	Year	Period Revenue
DEXTER RURAL FIRE PROTECTION DISTRIC	т		
60-6020 DEXTER RFPD			
60-6020-27101	Revenue	2021	\$502.50
		2020	\$88.38
		2019	\$922.04
		2018	\$19.40
		2017	\$4.82
		2016	(\$1.30)
		2015	(\$1.01)
		2014	\$0.09
		2013	\$0.04
		2012	\$0.07
		2010	\$0.01
		2009	\$0.09
		2008	\$0.53
		2007	\$0.01
		2006	\$0.29
		2003	\$0.34
		2001	\$0.08
		1999	\$0.06
		1994	\$0.34
		1993	\$0.31
		1992	\$0.21
		1991	\$0.21
60-6020-27102	Interest Revenue	2021	\$14.71
		2020	\$9.07
		2019	\$11.43
		2018	\$27.82
		2017	\$1.28
		2016	(\$0.33)
		2015	(\$0.29)
		2014	\$0.06
		2013	\$0.03
		2012	\$0.05
		2010	\$0.01
		2009	\$0.08
		2008	\$0.53
		2007	\$0.01
		2006	\$0.33
		2003	\$0.45
		2001	\$0.12
		1994	\$0.67
		1993	\$0.63
		1992	\$0.44
		1991	\$0.46
60-6020-27103	Refund Interest Revenue	2022	(\$41.61)
		Fund Total:	\$1,563.46



Fund Revenue Distribution For Period From 07-01-2022 To 07-31-2022

District Fund Year **Period Revenue** Account Description **District Total:** \$1,563.46 Totals by Year: 2022 (\$41.61) 2021 \$517.21 2020 \$97.45 2019 \$933.47 2018 \$47.22 2017 \$6.10 2016 (\$1.63) 2015 (\$1.30)2014 \$0.15 2013 \$0.07 2012 \$0.12 2010 \$0.02 2009 \$0.17 2008 \$1.06 2007 \$0.02

2006

2003

2001

1999

1994

1993

1992

1991

\$0.62

\$0.79

\$0.20

\$0.06

\$1.01

\$0.94

\$0.65

\$0.67





District Fun	d Account	Description	Year	Period Revenue
EUGENE RUF	RAL FIRE PROTECTION DISTRIC	T 1		
60-6	028 EUGENE RFPD 1			
	60-6028-27101	Revenue	2021	\$533.09
			2020	\$95.67
			2019	\$1,001.63
			2018	\$21.28
			2017	\$5.13
			2016	(\$1.40)
			2015	(\$1.09)
			2014	\$0.09
			2013	\$0.04
			2012	\$0.06
			2010	\$0.01
			2009	\$0.06
			2008	\$0.36
			2007	\$0.01
			2006	\$0.35
			2003	\$0.41
			2001	\$0.11
			1999	\$0.08
			1994	\$0.44
			1993	\$0.40
			1992	\$0.37
			1991	\$0.26
	60-6028-27102	Interest Revenue	2021	\$15.61
			2020	\$9.81
			2019	\$12.43
			2018	\$30.48
			2017	\$1.38
			2016	(\$0.34)
			2015	(\$0.30)
			2014	\$0.06
			2013	\$0.03
			2012	\$0.04
			2009	\$0.05
			2008	\$0.38
			2007	\$0.01
			2006	\$0.39
			2003	\$0.55
			2001	\$0.16
			1994	\$0.87
			1993	\$0.81
			1992	\$0.79
	60 6029 27402	Refund Interest Devenue	1991	\$0.56 (\$45.57)
	60-6028-27103	Refund Interest Revenue	2022	(\$45.57)
			Fund Total:	\$1,685.56





District Fund Account Description Year Period Revenue

| District Total: \$1,685.56

District Total:		\$1,685.56
Totals by Year:	2022	(\$45.57)
	2021	\$548.70
	2020	\$105.48
	2019	\$1,014.06
	2018	\$51.76
	2017	\$6.51
	2016	(\$1.74)
	2015	(\$1.39)
	2014	\$0.15
	2013	\$0.07
	2012	\$0.10
	2010	\$0.01
	2009	\$0.11
	2008	\$0.74
	2007	\$0.02
	2006	\$0.74
	2003	\$0.96
	2001	\$0.27
	1999	\$0.08
	1994	\$1.31
	1993	\$1.21
	1992	\$1.16
	1991	\$0.82





District Fund	Account	Description	Year	Period Revenue
	FIRE PROTECTION DISTRICT			
60-603	2 GOSHEN RFPD			
	60-6032-27101	Revenue	2021	\$749.91
			2020	\$132.18
			2019	\$1,750.87
			2018	\$37.13
			2017	\$9.11
			2016	(\$2.49)
			2015	(\$1.93)
			2014	\$0.15
			2013	\$0.08
			2012	\$0.14
			2010	\$0.01
			2009	\$0.10
			2008	\$0.63
			2007	\$0.02
			2006	\$0.49
			2003	\$0.57
			2001	\$0.15
			1999	\$0.11
			1994	\$1.12
			1993	\$1.02
			1992	\$0.97
			1991	\$0.54
	60-6032-27102	Interest Revenue	2021	\$22.01
			2020	\$13.59
			2019	\$21.68
			2018	\$53.06
			2017	\$2.42
			2016	(\$0.63)
			2015	(\$0.54)
			2014	\$0.10
			2013	\$0.05
			2012	\$0.10
			2010	\$0.01
			2009	\$0.09
			2008	\$0.63
			2007	\$0.02
			2006	\$0.54
			2003	\$0.75
			2001	\$0.23
			1994	\$2.21
			1993	\$2.07
			1992	\$2.05
		5 () () ()	1991	\$1.17
	60-6032-27103	Refund Interest Revenue	2022	(\$79.35)
			Fund Total:	\$2,723.14



Fund Revenue Distribution For Period From 07-01-2022 To 07-31-2022

District Fund Year **Period Revenue** Account Description **District Total:** \$2,723.14 Totals by Year: 2022 (\$79.35) 2021 \$771.92 2020 \$145.77 2019 \$1,772.55 2018 \$90.19 2017 \$11.53 2016 (\$3.12) 2015 (\$2.47)2014 \$0.25 2013 \$0.13 2012 \$0.24 2010 \$0.02 2009 \$0.19 2008 \$1.26 2007 \$0.04 2006 \$1.03 2003 \$1.32 2001 \$0.38 1999 \$0.11 1994 \$3.33

\$3.09

\$3.02

\$1.71

1993

1992

1991





District	Fund	Account	Description	Year	Period Revenue
HAZELD		RAL FIRE PROTECTION DISTRICT			
	60-6034				
		60-6034-27101	Revenue	2021	\$223.93
				2020	\$39.31
				2019	\$410.18
				2018	\$8.66
				2017	\$2.14
				2016	(\$0.57)
				2015 2014	(\$0.44) \$0.03
				2014	\$0.03 \$0.02
				2012	\$0.02
				2009	\$0.03
				2008	\$0.19
				2006	\$0.15
				2003	\$0.16
		60-6034-27102	Interest Revenue	2021	\$6.60
				2020	\$4.02
				2019	\$5.08
				2018	\$12.46
				2017	\$0.57
				2016	(\$0.14)
				2015	(\$0.13)
				2014	\$0.01
				2013	\$0.01
				2012	\$0.02
				2009	\$0.03
				2008	\$0.18
				2006	\$0.17
		00 0004 07400	D (11)	2003	\$0.21
		60-6034-27103	Refund Interest Revenue	2022	(\$18.64)
				Fund Total:	\$694.28
				District Total:	\$694.28
				Totals by Year: 2022	(\$18.64)
				2021	\$230.53
				2020	\$43.33
				2019	\$415.26
				2018	\$21.12
				2017	\$2.71
				2016	(\$0.71)
				2015	(\$0.57)
				2014	\$0.04
				2013	\$0.03
				2012	\$0.06
				2009	\$0.06
				2008	\$0.37
				2006	\$0.32
				2003	\$0.37





District Fun	nd Account	Description	Year	Period Revenue
JUNCTION C	ITY RURAL FIRE PROTECTION DIST			
60-6	6036 JUNCTION CITY RFPD			
	60-6036-27101	Revenue	2021	\$1,922.65
			2020	\$332.42
			2019	\$3,519.16
			2018	\$72.83
			2017	\$17.57
			2016	(\$4.70)
			2015	(\$3.67)
			2014	\$0.37
			2013	\$0.19
			2012	\$0.33
			2010	\$0.02
			2009	\$0.23
			2008	\$1.38
			2007	\$0.04
			2006	\$1.18
			2003	\$0.88
			2001	\$0.12
			1999	\$0.10
			1994	\$0.90
			1993	\$0.81
			1992	\$0.76
			1991	\$0.52
	60-6036-27102	Interest Revenue	2021	\$56.37
			2020	\$34.10
			2019	\$43.57
			2018	\$104.24
			2017	\$4.70
			2016	(\$1.18)
			2015	(\$1.05)
			2014	\$0.23
			2013	\$0.12
			2012	\$0.23
			2010	\$0.02
			2009	\$0.20
			2008	\$1.41
			2007	\$0.04
			2006	\$1.31
			2003	\$1.16
			2001	\$0.19
			1994	\$1.77
			1993	\$1.65
			1992	\$1.61
			1991	\$1.14
	60-6036-27103	Refund Interest Revenue	2022	(\$155.90)
			Fund Total:	\$5,960.02





District Fund Year **Period Revenue** Account Description **District Total:** \$5,960.02 Totals by Year: 2022 (\$155.90) 2021 \$1,979.02 2020 \$366.52 2019 \$3,562.73 2018 \$177.07 2017 \$22.27 2016 (\$5.88) 2015 (\$4.72) 2014 \$0.60 2013 \$0.31 2012 \$0.56 2010 \$0.04 2009 \$0.43 2008 \$2.79

2007

2006

2003

2001

1999

1994

1993

1992

1991

\$0.08

\$2.49

\$2.04

\$0.31

\$0.10

\$2.67

\$2.46

\$2.37

\$1.66





District	Fund	Account	Description	Year	Period Revenue
LAKE C	REEK RU	IRAL FIRE PROTECTION DIST			
	60-6039	LAKE CREEK RFPD			
		60-6039-27101	Revenue	2021	\$167.12
				2020	\$29.12
				2019	\$308.14
				2018	\$6.45
				2017	\$1.61
				2016	(\$0.46)
				2015	(\$0.36)
				2014	\$0.03
				2013	\$0.01
				2012	\$0.03
				2009	\$0.02
				2008	\$0.14
				2006	\$0.12
				2003	\$0.14
				2001	\$0.04
				1999	\$0.03
				1994	\$0.14
				1993	\$0.14
				1992	\$0.13
				1991	\$0.09
		60-6039-27102	Interest Revenue	2021	\$4.86
				2020	\$2.98
				2019	\$3.83
				2018	\$9.26
				2017	\$0.44
				2016	(\$0.11)
				2015	(\$0.10)
				2014	\$0.02
				2013	\$0.01
				2012	\$0.01
				2009	\$0.02
				2008	\$0.14
				2006	\$0.13
				2003	\$0.19
				2001	\$0.06
				1994	\$0.27
				1993	\$0.28
				1992	\$0.27
		60-6039-27103	Refund Interest Revenue	1991 2022	\$0.19 (\$13.85)
				Fund Total:	\$521.58





District Fund Description Year **Period Revenue** Account **District Total:** \$521.58 Totals by Year: 2022 (\$13.85) 2021 \$171.98 2020 \$32.10 2019 \$311.97 2018 \$15.71 2017 \$2.05 2016 (\$0.57) 2015 (\$0.46)2014 \$0.05 2013 \$0.02 2012 \$0.04 2009 \$0.04 2008 \$0.28 2006 \$0.25 2003 \$0.33 2001 \$0.10 1999 \$0.03 1994 \$0.41

\$0.42

\$0.40

\$0.28

1993

1992

1991



District Fund	Account	Description	Year	Period Revenue
LANE FIRE AU	THORITY			
60-60	30 LANE COUNTY FIRE DISTRICT #1			
	60-6030-27101	Revenue	2016	(\$9.65)
			2015	(\$7.45)
			2014	\$0.63
			2013	\$0.32
			2012	\$0.53
			2011	\$0.01
			2010	\$0.05
			2009	\$0.50
			2008	\$3.12
			2007	\$0.07
			2006	\$2.47
			2003	\$2.80
			2001	\$0.72
			1999	\$0.52
			1994	\$4.86
			1993	\$4.42
			1992	\$4.03
	00 0000 07400	Internal December	1991	\$2.75
	60-6030-27102	Interest Revenue	2016	(\$2.41)
			2015	(\$2.11)
			2014 2013	\$0.37 \$0.20
			2013	\$0.20
			2012	\$0.01
			2010	\$0.04
			2009	\$0.45
			2008	\$3.08
			2007	\$0.08
			2006	\$2.71
			2003	\$3.70
			2001	\$1.07
			1994	\$9.57
			1993	\$9.01
			1992	\$8.49
			1991	\$5.98
			Fund Total:	\$51.30
60-60	040 LANE FIRE AUTHORITY			******
	60-6040-27101	Revenue	2021	\$22,975.23
			2020	\$1,146.13
			2019	\$12,106.66
			2018	\$257.00
			2017	\$63.15
			2016	(\$7.14)
			2015	(\$5.47)
			2014	\$0.42
			2013	\$0.22
			2012	\$0.36
			2011	\$0.01
			2010	\$0.04
			2009	\$0.36
			2008	\$2.14





District	Fund	Account	Description	Year	Period Revenue
		60-6040-27101	Revenue	2007	\$0.05
				2006	\$1.74
				2003	\$2.07
				2001	\$0.55
				1999	\$0.40
				1994	\$3.79
				1993	\$3.44
				1992	\$3.12
				1991	\$2.23
		60-6040-27102	Interest Revenue	2021	\$195.09
				2020	\$117.55
				2019	\$149.93
				2018	\$367.79
				2017	\$16.87
				2016	(\$1.80)
				2015	(\$1.57)
				2014	\$0.25
				2013	\$0.14
				2012	\$0.25
				2010	\$0.03
				2009	\$0.32
				2008	\$2.13
				2007	\$0.06
				2006	\$1.92
				2003	\$2.73
				2001	\$0.81
				1994	\$7.47
				1993	\$7.01
				1992	\$6.58
				1991	\$4.86
		60-6040-27103	Refund Interest Revenue	2022	(\$550.04)
				Fund Total:	\$36,884.88



Fund Revenue Distribution For Period From 07-01-2022 To 07-31-2022

 District
 Fund
 Account
 Description
 Year
 Period Revenue

 District Total:
 \$36,936.18

 Totals by Year: 2022 (\$550.04)

 2021 (\$23,170.32)
 \$23,170.32

 2020 (\$4,263.68)
 \$4,263.68

2021	\$23,170.32	
2020	\$1,263.68	
2019	\$12,256.59	
2018	\$624.79	
2017	\$80.02	
2016	(\$21.00)	
2015	(\$16.60)	
2014	\$1.67	
2013	\$0.88	
2012	\$1.50	
2011	\$0.03	
2010	\$0.16	
2009	\$1.63	
2008	\$10.47	
2007	\$0.26	
2006	\$8.84	
2003	\$11.30	
2001	\$3.15	
1999	\$0.92	
1994	\$25.69	
1993	\$23.88	
1992	\$22.22	
1991	\$15.82	





District Fund	Account	Description	Year	Period Revenue
LORANE RURAL	FIRE PROTECTION DISTRICT			
60-6042	LORANE RFPD			
	60-6042-27101	Revenue	2021	\$147.82
			2020	\$26.04
			2019	\$275.41
			2018	\$5.94
			2017	\$1.44
			2016	(\$0.46)
			2015	(\$0.35)
			2014	\$0.03
			2013	\$0.02
			2012	\$0.03
			2009	\$0.03
			2008	\$0.23
			2007	\$0.01
			2006	\$0.19
			2003	\$0.22
			2001	\$0.05
			1999	\$0.04
			1994	\$0.34
			1993	\$0.15
			1992	\$0.11
			1991	\$0.08
	60-6042-27102	Interest Revenue	2021	\$4.30
			2020	\$2.68
			2019	\$3.41
			2018	\$8.52
			2017	\$0.40
			2016	(\$0.11)
			2015	(\$0.10)
			2014	\$0.02 \$0.01
			2013 2012	\$0.01
			2009	\$0.01
			2009	\$0.02
			2007	\$0.22
			2006	\$0.21
			2003	\$0.30
			2001	\$0.07
			1994	\$0.67
			1993	\$0.30
			1992	\$0.23
			1991	\$0.17
	60-6042-27103	Refund Interest Revenue	2022	(\$12.74)
			Fund Total:	\$465.97





District Fund Description Year **Period Revenue** Account **District Total:** \$465.97 Totals by Year: 2022 (\$12.74) 2021 \$152.12 2020 \$28.72 2019 \$278.82 2018 \$14.46 2017 \$1.84 2016 (\$0.57) 2015 (\$0.45)2014 \$0.05 2013 \$0.03 2012 \$0.04 2009 \$0.05

2008

2007

2006

2003

2001

1999

1994

1993

1992

1991

\$0.45

\$0.02

\$0.40

\$0.52

\$0.12

\$0.04

\$1.01

\$0.45

\$0.34

\$0.25





LOWELL RURAL FIRE PROTECTION DISTRICT 60-6044 LOWELL RFPD 60-6044-27101 Revenue 2021 2020 2019 2018 2017 2016	\$717.60
60-6044-27101 Revenue 2021 2020 2019 2018 2017	\$717.60
2020 2019 2018 2017	\$717.60
2019 2018 2017	Ψ111.00
2018 2017	\$120.45
2017	\$1,265.93
	\$26.56
2016	\$6.50
	(\$1.75)
2015	(\$1.33)
2014	\$0.11
2013	\$0.06
2012	\$0.10
2010	\$0.01
2009	\$0.10
2008	\$0.65
2007	\$0.02
2006	\$0.53
2003	\$0.65
2001	\$0.18
1999	\$0.09
1994	\$0.87
1993	\$0.78
1992	\$0.74
1991	\$0.51
60-6044-27102 Interest Revenue 2021	\$21.04
2020	\$12.35
2019	\$15.69
2018	\$38.04
2017	\$1.74
2016	(\$0.45)
2015	(\$0.39)
2014	\$0.07
2013	\$0.04
2012	\$0.06
2010	\$0.01
2009	\$0.09
2008	\$0.65
2007	\$0.02
2006	\$0.59
2003	\$0.86
2001	\$0.27
1994	\$1.70 \$1.50
1993	\$1.59
1992	\$1.55 \$1.40
1991 60-6044-27103 Refund Interest Revenue 2022	\$1.10 (\$56.88)
Fund Total:	\$2,179.10





District Fund Account Description Year Period Revenue

Distric	t Total:	\$2,179.10
Totals by Year:	2022	(\$56.88)
	2021	\$738.64
	2020	\$132.80
	2019	\$1,281.62
	2018	\$64.60
	2017	\$8.24
	2016	(\$2.20)
	2015	(\$1.72)
	2014	\$0.18
	2013	\$0.10
	2012	\$0.16
	2010	\$0.02
	2009	\$0.19
	2008	\$1.30
	2007	\$0.04
	2006	\$1.12
	2003	\$1.51
	2001	\$0.45
	1999	\$0.09
	1994	\$2.57
	1993	\$2.37
	1992	\$2.29
	1991	\$1.61





District	Fund	Account	Description	Year	Period Revenue
MAPLE	TON FIRE	DEPARTMENT			
	60-6060	MAPLETON FIRE DISTRICT			
		60-6060-27101	Revenue	2021	\$122.67
				2020	\$21.82
				2019	\$233.01
				2018	\$5.05
				2017	\$1.82
			2016	(\$0.52)	
				2015	(\$0.39)
				2014	\$0.03
				2013	\$0.02
				2012	\$0.03
				2009	\$0.03
				2008	\$0.17
				2006	\$0.09
				2003	\$0.11
				2001	\$0.03
				1999	\$0.02
				1994	\$0.22
				1993	\$0.20
				1992	\$0.18
				1991	\$0.13
		60-6060-27102	Interest Revenue	2021	\$3.60
				2020	\$2.24
				2019	\$2.86
				2018	\$7.20
				2017	\$0.48
				2016	(\$0.12)
				2015	(\$0.12)
				2014	\$0.02
				2013	\$0.01
				2012	\$0.02
				2009	\$0.02
				2008	\$0.16
				2006	\$0.10
				2003	\$0.15
				2001	\$0.05
				1994	\$0.43
				1993	\$0.41
				1992	\$0.39
				1991	\$0.28
		60-6060-27103	Refund Interest Revenue	2022	(\$10.78)
				Fund Total:	\$392.12



District Fund Description Year **Period Revenue** Account **District Total:** \$392.12 Totals by Year: 2022 (\$10.78) 2021 \$126.27 2020 \$24.06 2019 \$235.87 2018 \$12.25 2017 \$2.30 2016 (\$0.64)2015 (\$0.51) 2014 \$0.05 2013 \$0.03 2012 \$0.05 2009 \$0.05 2008 \$0.33 2006 \$0.19 2003 \$0.26 2001 \$0.08 1999 \$0.02 1994 \$0.65

\$0.61

\$0.57

\$0.41

1993

1992

1991





District Fund	Account	Description	Year	Period Revenue
MCKENZIE RUF	RAL FIRE PROTECTION DISTRICT			
60-607	72 MCKENZIE RFPD			
	60-6072-27101	Revenue	2021	\$2,009.26
			2020	\$388.97
			2019	\$3,808.06
			2018	\$80.96
			2017	\$19.82
			2016	(\$5.37)
			2015	(\$4.16)
			2014	\$0.35
			2013	\$0.18
			2012	\$0.30
			2010	\$0.03
			2009	\$0.31
			2008	\$1.94
			2007	\$0.05
			2006	\$1.58
			2003	\$1.86
			2001	\$0.48
			1999	\$0.24
			1994	\$2.60
			1993	\$2.36
			1992	\$2.20
			1991	\$1.50
	60-6072-27102	Interest Revenue	2021	\$58.92
			2020	\$39.86
			2019	\$47.17
			2018	\$115.90
			2017	\$5.28
			2016	(\$1.34)
			2015	(\$1.18)
			2014	\$0.20
			2013	\$0.11
			2012	\$0.20
			2010	\$0.02
			2009	\$0.28
			2008	\$1.94
			2007 2006	\$0.05 \$1.73
			2003 2001	\$2.46 \$0.71
			1994	\$5.11
			1993	\$4.81
			1993	\$4.64
			1991	\$3.26
	60-6072-27103	Refund Interest Revenue	2022	(\$173.30)
	00-0072-27 103	Refulld litterest Revenue		(ψ173.30)
			Fund Total:	\$6,430.35
62-607	72 MCKENZIE RFPD - BOND 62-6072-27101	Revenue	100/	\$0.13
	02-0012-21 101	izeveriue	1994	
			1993	\$0.12 \$0.13
			1992	\$0.12 \$0.00
	62 6072 27102	Interest Payanus	1991	\$0.09 \$0.25
	62-6072-27102	Interest Revenue	1994	\$0.25





Fund Revenue Distribution For Period

From 07-01-2022 To 07-31-2022

District Fund	Account	Description	Year	Period Revenue
	62-6072-27102	Interest Revenue	1993	\$0.25
			1992	\$0.25
			1991	\$0.20
			Fund Total:	\$1.41
			District Total:	\$6,431.76
			Totals by Year: 2022	(\$173.30)
			2021	\$2,068.18
			2020	\$428.83
			2019	\$3,855.23
			2018	\$196.86
			2017	\$25.10
			2016	(\$6.71
			2015	(\$5.34
			2014	\$0.55
			2013	\$0.29
			2012	\$0.50
			2010	\$0.05
			2009	\$0.59
			2008	\$3.88
			2007	\$0.10
			2006	\$3.31
			2003	\$4.32
			2001	\$1.19
			1999	\$0.24
			1994	\$8.09
			1993	\$7.54
			1992	\$7.21

\$5.05

1991





District	Fund	Account	Description	Year	Period Revenue
MOHAW		EY RURAL FIRE PROTECTION DIST			
	60-604	MOHAWK VALLEY RFPD			
		60-6045-27101	Revenue	2021	\$1,111.01
				2020	\$195.37
				2019	\$2,062.75
				2018	\$43.40
				2017	\$8.73
				2016	(\$2.33)
				2015	(\$1.80)
				2014	\$0.14
				2013	\$0.07
				2012	\$0.13
				2010	\$0.01
				2009	\$0.12
				2008	\$0.93
				2007	\$0.02
				2006	\$0.76
				2003	\$0.94
				2001	\$0.27
				1999	\$0.19
				1994	\$1.05
				1993	\$0.95
				1992	\$0.89
				1991	\$0.61
		60-6045-27102	Interest Revenue	2021	\$32.62
				2020	\$20.04
				2019	\$25.54
				2018	\$62.11
				2017	\$2.33
				2016	(\$0.58)
				2015	(\$0.52)
				2014	\$0.09
				2013	\$0.05
				2012	\$0.09
				2010	\$0.01
				2009	\$0.10
				2008	\$0.92
				2007	\$0.02
				2006	\$0.84
				2003	\$1.24
				2001	\$0.40
				1994	\$2.07
				1993	\$1.94
				1992	\$1.88
				1991	\$1.33
		60-6045-27103	Refund Interest Revenue	2022	(\$92.87)
				Fund Total:	\$3,483.86



Fund Revenue Distribution For Period From 07-01-2022 To 07-31-2022

District Fund Account Description Year Period Revenue

District Total: \$3,483.86

Distric	t Total:	\$3,483.86
Totals by Year:	2022	(\$92.87)
	2021	\$1,143.63
	2020	\$215.41
	2019	\$2,088.29
	2018	\$105.51
	2017	\$11.06
	2016	(\$2.91)
	2015	(\$2.32)
	2014	\$0.23
	2013	\$0.12
	2012	\$0.22
	2010	\$0.02
	2009	\$0.22
	2008	\$1.85
	2007	\$0.04
	2006	\$1.60
	2003	\$2.18
	2001	\$0.67
	1999	\$0.19
	1994	\$3.12
	1993	\$2.89
	1992	\$2.77
	1991	\$1.94





District Fund Account	Description	Year	Period Revenue
MONROE RURAL FIRE PROTECTION DIST	RICT 5J		
60-6046 MONROE RFPD			
60-6046-27101	Revenue	2021	\$40.80
		2020	\$7.01
		2019	\$77.83
		2018	\$1.70
		2017	\$0.43
		2016	(\$0.12)
		2015	(\$0.09)
		2012	\$0.01
		2009	\$0.01
		2008	\$0.03
		2006	\$0.03
		2003	\$0.05
		2001	\$0.01
		1999	\$0.01
		1994	\$0.06
		1993	\$0.04
		1992	\$0.04
		1991	\$0.03
60-6046-27102	Interest Revenue	2021	\$1.18
		2020	\$0.72
		2019	\$0.96
		2018	\$2.47
		2017	\$0.12
		2016	(\$0.03)
		2015	(\$0.03)
		2009	\$0.01
		2008	\$0.03
		2006	\$0.04
		2003	\$0.07
		2001	\$0.02
		1994	\$0.13
		1993	\$0.08
		1992	\$0.08
		1991	\$0.06
60-6046-27103	Refund Interest Revenue	2022	(\$3.68)
		Fund Total:	\$130.11



1000

Fund Revenue Distribution For Period From 07-01-2022 To 07-31-2022

District Fund Description Year **Period Revenue** Account **District Total:** \$130.11 Totals by Year: 2022 (\$3.68) 2021 \$41.98 2020 \$7.73 2019 \$78.79 2018 \$4.17 2017 \$0.55 2016 (\$0.15) 2015 (\$0.12)2012 \$0.01 2009 \$0.02 2008 \$0.06 2006 \$0.07 2003 \$0.12 2001 \$0.03 1999 \$0.01 1994 \$0.19

\$0.12

\$0.12

\$0.09

1993

1992

1991





District Fund	Account	Description	Year	Period Revenue
OREGON DEPT	. OF FORESTRY			
55-000	00 OREGON DEPT. OF FORESTRY			
	55-0000-27101	Revenue	2021	\$392.24
			2020	\$68.95
			2019	\$711.23
			2018	\$15.80
			2017	\$3.06
			2016	(\$0.85)
			2015	(\$0.66)
			2014	\$0.05
			2013	\$0.03
			2012	\$0.05
			2009	\$0.05
			2008	\$0.35
			2007	\$0.01
			2006	\$0.26
			2003	\$0.30
			2001	\$0.08
			1999	\$0.06
			1994	\$3.66
			1993	\$4.08
			1992	\$3.99
			1991	\$2.35
	55-0000-27102	Interest Revenue	2021	\$11.51
			2020	\$7.08
			2019	\$8.81
			2018	\$22.57
			2017	\$0.81
			2016	(\$0.22)
			2015	(\$0.18)
			2014	\$0.03
			2013	\$0.02
			2012	\$0.04
			2009	\$0.05
			2008	\$0.34
			2007	\$0.01
			2006	\$0.28
			2003	\$0.40
			2001	\$0.11
			1994	\$7.20
			1993	\$8.31
			1992	\$8.41
			1991	\$5.12
	55-0000-27103	Refund Interest Revenue	2022	(\$33.75)
			Fund Total:	\$1,252.04
55-000	OT OREGON DEPT. OF FORESTRY			
	55-0001-27101	Revenue	2021	\$422.32
			2020	\$80.25
			2019	\$871.14
			2018	\$19.08
			2017	\$3.18
			2016	(\$0.90)
			2015	(\$0.71)
			2013	(ψυ./ 1)





District	Fund	Account	Description	Year	Period Revenue
		55-0001-27101	Revenue	2014	\$0.06
				2013	\$0.03
				2012	\$0.05
				2010	\$0.01
				2009	\$0.06
				2008	\$0.52
				2007	\$0.01
				2006	\$0.24
				2003	\$0.33
				2001	\$0.08
				1999	\$0.06
		55-0001-27102	Interest Revenue	2021	\$12.39
				2020	\$8.20
				2019	\$10.78
				2018	\$27.32
				2017	\$0.84
				2016	(\$0.21)
				2015	(\$0.19)
				2014	\$0.03
				2013	\$0.02
				2012	\$0.04
				2009	\$0.05
				2009	\$0.44
				2007	\$0.44
				2007	\$0.01
				2003	\$0.43
		55-0001-27103	Refund Interest Revenue	2001 2022	\$0.12 (\$40.85)
				Fund Total:	\$1,415.50
	55-0002	OREGON DEPT. OF FORESTRY			
		55-0002-27101	Revenue	2021	\$670.83
				2020	\$113.19
				2019	\$1,211.20
				2018	\$23.05
				2017	\$6.35
				2016	(\$1.70)
				2015	(\$1.30)
				2014	\$0.11
				2013	\$0.06
				2012	\$0.10
				2010	\$0.01
				2009	\$0.09
				2008	\$0.65
				2007	\$0.01
				2006	\$0.48
				2003	\$0.60
				2003	\$0.16
				1999	\$0.13
		55-0002-27102	Interest Revenue	2021	\$19.69
		JJ-UUUZ-Z1 IUZ	interest Revenue	2021	
					\$11.57 \$15.01
				2019	\$15.01
				2018	\$32.98
			2017 2016	\$1.69 (\$0.42)	





Fund Revenue Distribution For Period

From 07-01-2022 To 07-31-2022

55-0002-27102	Interest Revenue	2015	(\$0.37)
		2014	\$0.07
		2013	\$0.04
		2012	\$0.06
		2010	\$0.01
		2009	\$0.08
		2008	\$0.62
		2007	\$0.01
		2006	\$0.54
		2003	\$0.79
		2001	\$0.24
55-0002-27103	Refund Interest Revenue	2022	(\$49.35
		Fund Total:	\$2,057.28
55-0003 OREGON DEPT. OF FOR	RESTRY		
55-0003-27101	Revenue	2021	\$804.43
		2020	\$146.03
		2019	\$1,577.06
		2018	\$30.58
		2017	\$7.81
		2016	(\$2.18)
		2015	(\$1.64)
		2014	\$0.13
		2013	\$0.07
		2012	\$0.12
		2010	\$0.01
		2009	\$0.12
		2008	\$1.17
		2007	\$0.02
		2006	\$0.54
		2003	\$0.67
		2001	\$0.18
		1999	\$0.14
55-0003-27102	Interest Revenue	2021	\$23.59
		2020	\$14.98
		2019	\$19.55
		2018	\$43.77
		2017	\$2.09
		2016	(\$0.55)
		2015	(\$0.47)
		2014	\$0.08
		2013	\$0.05
		2012	\$0.09
		2010	\$0.01
		2009	\$0.01
		2009	\$1.00
		2007	\$0.02
		2007	\$0.02 \$0.60
			\$0.89
		2003	
55-0003-27103	Refund Interest Revenue	2001 2022	\$0.27 (\$65.43
33-0003-Z7 T03			



Fund Revenue Distribution For Period From 07-01-2022 To 07-31-2022

District Fund Year **Period Revenue** Account Description **District Total:** \$7,330.73 Totals by Year: 2022 (\$189.38) 2021 \$2,357.00 2020 \$450.25 2019 \$4,424.78 2018 \$215.15 2017 \$25.83 2016 (\$7.03) 2015 (\$5.52) 2014 \$0.56 2013 \$0.32 2012 \$0.55 2010 \$0.05 2009 \$0.61 2008 \$5.09

2007

2006

2003

2001

1999

1994

1993

1992

1991

\$0.10

\$3.21

\$4.41

\$1.24

\$0.39

\$10.86

\$12.39

\$12.40

\$7.47





District	Fund	Account	Description	Year	Period Revenue
PLEASA	ANT HILL	RURAL FIRE PROTECTION DIST			
	60-604	8 PLEASANT HILL RFPD			
		60-6048-27101	Revenue	2021	\$560.18
				2020	\$98.67
				2019	\$1,028.82
				2018	\$21.79
				2017	\$5.45
				2016	(\$1.46)
				2015	(\$1.13)
				2014	\$0.09
				2013	\$0.05
				2012	\$0.08
				2010	\$0.01
				2009	\$0.07
				2008	\$0.45
				2007	\$0.01
				2006	\$0.36
				2003	\$0.43
				2001	\$0.12
				1999	\$0.08
				1994	\$0.85
				1993	\$0.77
				1992	\$0.81
				1991	\$0.40
		60-6048-27102	Interest Revenue	2021	\$16.39
				2020	\$10.11
				2019	\$12.72
				2018	\$31.17
				2017	\$1.45
				2016	(\$0.37)
				2015	(\$0.32)
				2014	\$0.06
				2013	\$0.03
				2012	\$0.05
				2010	\$0.01
				2009	\$0.06
				2008	\$0.44
				2007	\$0.01
				2006	\$0.40
				2003	\$0.57
				2001	\$0.18
				1994	\$1.68
				1993	\$1.57
				1992	\$1.71
			5.6.11	1991	\$0.86
		60-6048-27103	Refund Interest Revenue	2022	(\$46.60)
				Fund Total:	\$1,749.08



Fund Revenue Distribution For Period From 07-01-2022 To 07-31-2022

District Fund Year **Period Revenue** Account Description **District Total:** \$1,749.08 Totals by Year: 2022 (\$46.60) 2021 \$576.57 2020 \$108.78 2019 \$1,041.54

2018

2017

2016

2015

2014

2013

2012

2010

2009

2008

2007

2006

2003

2001

1999

1994

1993

1992

1991

\$52.96

\$6.90

(\$1.83)

(\$1.45)

\$0.15

\$0.08

\$0.13

\$0.02

\$0.13

\$0.89

\$0.02

\$0.76

\$1.00

\$0.30

\$0.08

\$2.53

\$2.34

\$2.52

\$1.26





District Fund	Account	Description	Year	Period Revenue
SANTA CLARA	RURAL FIRE PROTECTION DIST			
60-605	52 SANTA CLARA RFPD			
	60-6052-27101	Revenue	2021	\$1,453.26
			2020	\$258.49
			2019	\$2,735.38
			2018	\$58.12
			2017	\$14.31
			2016	(\$3.87)
			2015	(\$3.00)
			2014	\$0.18
			2013	\$0.14
			2012	\$0.24
			2010	\$0.02
			2009	\$0.23
			2008	\$0.89
			2007	\$0.02
			2006	\$0.74
			2003	\$0.95
			2001	\$0.25
			1999	\$0.19
			1994	\$2.04
			1993	\$1.83
			1992	\$1.73
			1991	\$1.19
	60-6052-27102	Interest Revenue	2021	\$42.62
			2020	\$26.51
			2019	\$33.89
			2018	\$83.23
			2017	\$3.82
			2016	(\$0.97)
			2015	(\$0.85)
			2014	\$0.10
			2013	\$0.09
			2012	\$0.16
			2010	\$0.02
			2009	\$0.20
			2008	\$0.90
			2007	\$0.02
			2006	\$0.83
			2003	\$1.25
			2001	\$0.38
			1994	\$4.01
			1993	\$3.74
			1992	\$3.65
			1991	\$2.58
	60-6052-27103	Refund Interest Revenue	2022	(\$124.48)
			Fund Total:	\$4,605.03

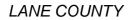




District Fund Account Description Year Period Revenue

District Total: \$4,605.03

Distric	t Total:	\$4,605.03
Totals by Year:	2022	(\$124.48)
	2021	\$1,495.88
	2020	\$285.00
	2019	\$2,769.27
	2018	\$141.35
	2017	\$18.13
	2016	(\$4.84)
	2015	(\$3.85)
	2014	\$0.28
	2013	\$0.23
	2012	\$0.40
	2010	\$0.04
	2009	\$0.43
	2008	\$1.79
	2007	\$0.04
	2006	\$1.57
	2003	\$2.20
	2001	\$0.63
	1999	\$0.19
	1994	\$6.05
	1993	\$5.57
	1992	\$5.38
	1991	\$3.77





District	Fund	Account	Description	Year	Period Revenue
SIUSLA	W VALLE	EY FIRE & RESCUE			_
	60-6056	SIUSLAW VALLEY FIRE & RESCUE			
		60-6056-27101	Revenue	2021	\$3,751.61
				2020	\$656.75
				2019	\$6,919.05
				2018	\$107.92
				2017	\$26.22
				2016	(\$7.10)
				2015	(\$5.52)
				2014	\$0.46
				2013	\$0.19
				2012	\$0.31
				2010	\$0.02
				2009	\$0.24
				2008	\$1.52
				2007	\$0.04
				2006	\$1.21
				2003	\$1.38
				2001	\$0.35
				1999	\$0.26
				1994	\$1.03
				1993	\$0.93
				1992	\$0.85
				1991	\$0.59
		60-6056-27102	Interest Revenue	2021	\$110.04
				2020	\$67.37
				2019	\$85.65
				2018	\$154.39
				2017	\$7.01
				2016	(\$1.78)
				2015	(\$1.57)
				2014	\$0.26
				2013	\$0.12
				2012	\$0.21
				2010	\$0.02
				2009	\$0.21
				2008	\$1.50
				2007	\$0.04
				2006	\$1.33
				2003	\$1.82
				2001	\$0.53
				1994	\$2.03
				1993	\$1.89
				1992	\$1.80
				1991	\$1.28
		60-6056-27103	Refund Interest Revenue	2022	(\$231.00)
				Fund Total:	\$11,661.46



Fund Revenue Distribution For Period From 07-01-2022 To 07-31-2022

District Fund Year **Period Revenue** Account Description **District Total:** \$11,661.46 Totals by Year: 2022 (\$231.00) 2021 \$3,861.65 2020 \$724.12 2019 \$7,004.70 2018 \$262.31

2017

2016

2015

2014

2013

2012

2010

2009

2008

2007

2006

2003

2001

1999

1994

1993

1992

1991

\$33.23

(\$8.88)

(\$7.09)

\$0.72

\$0.31

\$0.52

\$0.04

\$0.45

\$3.02

\$0.08

\$2.54

\$3.20

\$0.88

\$0.26

\$3.06

\$2.82

\$2.65

\$1.87





District	Fund	Account	Description	Year	Period Revenue
SOUTH	LANE C	OUNTY FIRE & RESCUE			
	60-606	5 SOUTH LANE COUNTY	FIRE & RESCUE		
		60-6065-27101	Revenue	2021	\$4,272.94
				2020	\$886.04
				2019	\$9,294.11
				2018	\$198.91
				2017	\$48.87
				2016	(\$13.15)
				2015	(\$8.41)
				2014	\$0.70
				2013	\$0.36
				2012	\$0.41
				2011	\$0.01
				2010	\$0.04
				2009	\$0.40
				2008	\$2.45
				2007	\$0.06
				2006	\$1.95
				2003	\$2.15
		60-6065-27102	Interest Revenue	2021	\$125.32
				2020	\$90.85
				2019	\$115.09
				2018	\$284.68
				2017	\$13.07
				2016	(\$3.31)
				2015	(\$2.38)
				2014	\$0.42
				2013	\$0.22
				2012	\$0.29
				2010	\$0.03
				2009	\$0.35
				2008	\$2.41
				2007	\$0.06
				2006	\$2.14
				2003	\$2.84
		60-6065-27103	Refund Interest Revenue	2022	(\$425.66)
				Fund Total:	\$14,894.26

100

Fund Revenue Distribution For Period From 07-01-2022 To 07-31-2022

District Fund Description Year **Period Revenue** Account **District Total:** \$14,894.26 Totals by Year: 2022 (\$425.66) 2021 \$4,398.26 2020 \$976.89 2019 \$9,409.20 2018 \$483.59 2017 \$61.94 2016 (\$16.46) 2015 (\$10.79)2014 \$1.12 2013 \$0.58 2012 \$0.70 2011 \$0.01 2010 \$0.07 2009 \$0.75

2008

2007

2006

2003

\$4.86

\$0.12

\$4.09

\$4.99



District	Fund	Account	Description	Year	Period Revenue
SOUTH	ERN LAN	E COUNTY FIRE PROTECTION	DIS		
	60-6064	SOUTHERN LANE COUNTY	FIRE PROTECTION DISTRICT		
		60-6064-27101	Revenue	2001	\$0.21
				1999	\$0.16
				1994	\$1.59
				1993	\$1.44
				1992	\$1.34
				1991	\$0.91
		60-6064-27102	Interest Revenue	2001	\$0.31
				1994	\$3.13
				1993	\$2.92
				1992	\$2.82
				1991	\$1.98
				Fund Total:	\$16.81
				District Total:	\$16.81
				Totals by Year: 2001	\$0.52
				1999	\$0.16
				1994	\$4.72
				1993	\$4.36
				1992	\$4.16
				1991	\$2.89





District Fund	Account	Description	Year	Period Revenue
SWISSHOME DE	ADWOOD RURAL FIRE PROTECTION			
60-6068	S SWISSHOME DEADWOOD RFPD			
	60-6068-27101	Revenue	2021	\$105.90
			2020	\$18.69
			2019	\$197.90
			2018	\$3.27
			2017	\$0.80
			2016	(\$0.21)
			2015	(\$0.17)
			2014	\$0.01
			2013	\$0.01
			2012	\$0.01
			2009	\$0.01
			2008	\$0.08
			2006	\$0.07
			2003	\$0.08
			2001	\$0.02
			1999	\$0.02
			1994	\$0.14
			1993	\$0.12
			1992	\$0.10
			1991	\$0.08
	60-6068-27102	Interest Revenue	2021	\$3.09
			2020	\$1.91
			2019	\$2.45
			2018	\$4.67
			2017	\$0.21
			2016	(\$0.07)
			2015	(\$0.05)
			2012	\$0.01
			2009	\$0.01
			2008	\$0.08
			2006	\$0.07
			2003	\$0.11
			2001	\$0.03
			1994	\$0.27
			1993	\$0.25
			1992	\$0.21
			1991	\$0.17
	60-6068-27103	Refund Interest Revenue	2022	(\$7.00)
			Fund Total:	\$333.35





 District
 Fund
 Account
 Description
 Year
 Period Revenue

 District Total:
 \$333.35

 Totals by Year:
 2022
 (\$7.00)

 2021
 \$108.99

Distric	t Total:	\$333.35
Totals by Year:	2022	(\$7.00)
	2021	\$108.99
	2020	\$20.60
	2019	\$200.35
	2018	\$7.94
	2017	\$1.01
	2016	(\$0.28)
	2015	(\$0.22)
	2014	\$0.01
	2013	\$0.01
	2012	\$0.02
	2009	\$0.02
	2008	\$0.16
	2006	\$0.14
	2003	\$0.19
	2001	\$0.05
	1999	\$0.02
	1994	\$0.41
	1993	\$0.37
	1992	\$0.31
	1991	\$0.25





District	Fund	Account	Description	Year	Period Revenue
UPPER	MCKENZ	ZIE RURAL FIRE PROTECTION DIS			
	60-607	UPPER MCKENZIE RFPD			
		60-6075-27101	Revenue	2021	\$291.21
				2020	\$60.11
				2019	\$616.53
				2018	\$12.99
				2017	\$3.29
				2016	(\$0.89)
				2015	(\$0.70)
				2014	\$0.06
				2013	\$0.03
				2012	\$0.04
				2009	\$0.03
				2008	\$0.17
				2006	\$0.08
				2003	\$0.16
				2001	\$0.04
				1999	\$0.03
				1994	\$0.35
				1993	\$0.32
				1992	\$0.11
				1991	\$0.08
		60-6075-27102	Interest Revenue	2021	\$8.55
				2020	\$6.15
				2019	\$7.62
				2018	\$18.66
				2017	\$0.85
				2016	(\$0.21)
				2015	(\$0.20)
				2014	\$0.03
				2013	\$0.02
				2012	\$0.02
				2009	\$0.02
				2008	\$0.16
				2006	\$0.09
				2003	\$0.21
				2001	\$0.06
				1994	\$0.68
				1993	\$0.65
				1992	\$0.23
				1991	\$0.16
		60-6075-27103	Refund Interest Revenue	2022	(\$27.88)
				Fund Total:	\$999.91



Fund Revenue Distribution For Period From 07-01-2022 To 07-31-2022

District Fund Account Description Year Period Revenue

	_	
Distric	t Total:	\$999.91
Totals by Year:	2022	(\$27.88)
	2021	\$299.76
	2020	\$66.26
	2019	\$624.15
	2018	\$31.65
	2017	\$4.14
	2016	(\$1.10)
	2015	(\$0.90)
	2014	\$0.09
	2013	\$0.05
	2012	\$0.06
	2009	\$0.05
	2008	\$0.33
	2006	\$0.17
	2003	\$0.37
	2001	\$0.10
	1999	\$0.03
	1994	\$1.03
	1993	\$0.97
	1992	\$0.34
	1991	\$0.24





District	Fund	Account	Description	Year	Period Revenue
WILLAKE	NZIE R	URAL FIRE PROTECTION DIST			
	60-6080	WILLAKENZIE RFPD			
		60-6080-27101	Revenue	2021	\$774.23
				2020	\$141.10
				2019	\$1,491.65
				2018	\$31.68
				2017	\$7.76
				2016	(\$2.10)
				2015	(\$1.63)
				2014	\$0.14
				2013	\$0.07
				2012	\$0.13
				2010	\$0.01
				2009	\$0.12
				2008	\$0.74
				2007	\$0.02
				2006	\$0.62
				2003	\$0.82
				2001	\$0.19
				1999	\$0.10
				1994	\$1.24
				1993	\$1.03
				1992	\$0.98
				1991	\$0.66
		60-6080-27102	Interest Revenue	2021	\$22.72
				2020	\$14.45
				2019	\$18.46
				2018	\$45.34
				2017	\$2.08
				2016	(\$0.52)
				2015	(\$0.46)
				2014	\$0.08
				2013	\$0.05
				2012	\$0.09
				2010	\$0.01
				2009	\$0.11
				2008	\$0.74
				2007	\$0.02
				2006	\$0.68
				2003	\$1.08
				2001	\$0.28
				1994	\$2.45
				1993	\$2.09
				1992	\$2.06
				1991	\$1.44
		60-6080-27103	Refund Interest Revenue	2022	(\$67.79)
				Fund Total:	\$2,495.02





 District
 Fund
 Account
 Description
 Year
 Period Revenue

 District Total:
 \$2,495.02

 Totals by Year:
 2022
 (\$67.79)

 2021
 \$796.95

 2020
 \$155.55

2019

2018

\$1,510.11

\$77.02





District Fund Ac	ccount	Description	Year	Period Revenue
ZUMWALT RURAL F	FIRE PROTECTION DISTRICT			
60-6084	ZUMWALT RFPD			
60)-6084-27101	Revenue	2021	\$444.58
			2020	\$77.07
			2019	\$817.63
			2018	\$17.82
			2017	\$4.32
			2016	(\$1.20)
			2015	(\$0.90)
			2014	\$0.07
			2013	\$0.04
			2012	\$0.06
			2010	\$0.01
			2009	\$0.06
			2008	\$0.37
			2007	\$0.01
			2006	\$0.31
			2003	\$0.39
			2001	\$0.10
			1999	\$0.06
			1994	\$0.82
			1993	\$0.74
			1992	\$0.69
			1991	\$0.44
60)-6084-27102	Interest Revenue	2021	\$13.04
			2020	\$7.91
			2019	\$10.11
			2018	\$25.46
			2017	\$1.16
			2016	(\$0.31)
			2015	(\$0.25)
			2014	\$0.05
			2013	\$0.02
			2012	\$0.04
			2009	\$0.05
			2008	\$0.37
			2007	\$0.01
			2006	\$0.35
			2003	\$0.51
			2001	\$0.15
			1994	\$1.61
			1993	\$1.51
			1992	\$1.46
04	0.6094.27102	Refund Interest Revenue	1991	\$0.95
60)-6084-27103	Refund interest Revenue	2022	(\$38.07)
			Fund Total:	\$1,389.62





District Fund Year **Period Revenue** Account Description **District Total:** \$1,389.62 Totals by Year: 2022 (\$38.07) 2021 \$457.62 2020 \$84.98 2019 \$827.74 2018 \$43.28 2017 \$5.48 2016 (\$1.51) 2015 (\$1.15) 2014 \$0.12 2013 \$0.06 2012 \$0.10 2010 \$0.01 2009 \$0.11 2008 \$0.74 2007 \$0.02 2006 \$0.66

\$0.90

\$0.25

\$0.06

\$2.43

\$2.25

\$2.15

\$1.39

2003

2001

1999

1994

1993

1992

1991





District	Fund	Account	Description	Year	Period Revenue
FERN R	IDGE LIE	BRARY DISTRICT			
	69-692	FERN RIDGE LIBRARY DISTRICT			
		69-6925-27101	Revenue	2021	\$974.13
				2020	\$169.93
				2019	\$1,780.32
				2018	\$37.56
				2017	\$9.20
				2016	(\$2.12)
				2015	(\$1.60)
				2014	\$0.13
				2013	\$0.06
				2012	\$0.11
				2010	\$0.01
				2009	\$0.11
				2008	\$0.69
				2007	\$0.02
				2006	\$0.53
				2003	\$0.36
				2001	\$0.14
				1999	\$0.10
				1994	\$0.74
		69-6925-27102	Interest Revenue	2021	\$28.60
				2020	\$17.43
				2019	\$22.04
				2018	\$53.73
				2017	\$2.47
				2016	(\$0.54)
				2015	(\$0.47)
				2014	\$0.07
				2013	\$0.04
				2012	\$0.08
				2010	\$0.01
				2009	\$0.10
				2008	\$0.68
				2007	\$0.02
				2006	\$0.60
				2003	\$0.47
				2001	\$0.21
				1994	\$1.45
		69-6925-27103	Refund Interest Revenue	2022	(\$80.36)
				Fund Total:	\$3,017.05



Fund Revenue Distribution For Period From 07-01-2022 To 07-31-2022

District Fund Description Year **Period Revenue** Account **District Total:** \$3,017.05 Totals by Year: 2022 (\$80.36) 2021 \$1,002.73 2020 \$187.36 2019 \$1,802.36 2018 \$91.29 2017 \$11.67 2016 (\$2.66) 2015 (\$2.07)2014 \$0.20 2013 \$0.10 2012 \$0.19 2010 \$0.02 2009 \$0.21 2008 \$1.37 2007 \$0.04 2006 \$1.13 2003 \$0.83

\$0.35


\$0.10

\$2.19

2001

1999

1994



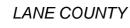


District	Fund	Account	Description	Yea	r Period Revenue
LANE LI	BRARY I	DISTRICT			
	69-6950	LANE LIBRARY DISTRICT			
		69-6950-27101	Revenue	202	\$594.86
				2020	\$105.01
				2019	\$1,109.51
				2018	\$23.41
				2017	7 \$5.65
				2016	5 (\$1.52)
				201	
				2014	
				2013	
				2012	
				2010	
				2009	
				2008	
				2007	
				2006	
		69-6950-27102	Interest Revenue	202	
				2020	
				2019	
				2018	
				2017	
				2016	
				201	
				2014	
				2013	
				2012	
				2010	
				2009 2008	
				2007	
				2000	
		69-6950-27103	Refund Interest Revenue	2022	
		03-0330-27 103	Reland interest Revenue	Fund Tota	
				District Tota	
				Totals by Year: 2022	
				202	
				2020	\$115.78
				2019	\$1,123.23
				2018	\$56.91
				2017	\$7.16
				2016	(\$1.89)
				201	
				2014	
				2013	
				2012	
				2010	
				2009	
				2008	
				2007	
				2006	\$0.76





District	Fund	Account	Description	Year	Period Revenue
SIUSLA	W PUBL	IC LIBRARY DISTRICT			
	69-697		TRICT		
		69-6975-27101	Revenue	2021	\$1,388.98
				2020	\$243.22
				2019	\$2,566.65
				2018	\$53.98
				2017	\$13.24
				2016	(\$3.57)
				2015	(\$2.77)
				2014	\$0.24
				2013	\$0.12
				2012	\$0.20
				2010	\$0.02
				2009	\$0.20
				2008	\$1.38
				2007	\$0.03
				2006	\$1.11
				2003	\$1.31
				2001	\$0.34
				1999	\$0.25
				1994	\$2.41
				1993	\$1.37
				1992	\$1.27
				1991	\$0.86
		69-6975-27102	Interest Revenue	2021	\$40.72
				2020	\$24.96
				2019	\$31.76
				2018	\$77.31
				2017	\$3.53
				2016	(\$0.90)
				2015	(\$0.79)
				2014	\$0.14
				2013	\$0.08
				2012	\$0.14
				2010	\$0.02
				2009	\$0.17
				2008	\$1.37
				2007	\$0.04
				2006	\$1.23
				2003	\$1.72
				2001	\$0.51
				1994	\$4.75
				1993	\$2.79
				1992	\$2.68
				1991	\$1.87
		69-6975-27103	Refund Interest Revenue	2022	(\$115.60)
				Fund Total:	\$4,349.34





District Fund Account Description Year Period Revenue

District Total:		\$4,349.34
Totals by Year:	2022	(\$115.60)
	2021	\$1,429.70
	2020	\$268.18
	2019	\$2,598.41
	2018	\$131.29
	2017	\$16.77
	2016	(\$4.47)
	2015	(\$3.56)
	2014	\$0.38
	2013	\$0.20
	2012	\$0.34
	2010	\$0.04
	2009	\$0.37
	2008	\$2.75
	2007	\$0.07
	2006	\$2.34
	2003	\$3.03
	2001	\$0.85
	1999	\$0.25
	1994	\$7.16
	1993	\$4.16
	1992	\$3.95
	1991	\$2.73





District	Fund	Account	Description	Year	Period Revenue
RIVER F	ROAD PA	RK & RECREATION DISTRIC	Т		
	70-7010	0 RIVER ROAD PARK & RE	CREATION DISTRICT		
		70-7010-27101	Revenue	2021	\$2,650.75
				2020	\$470.94
				2019	\$4,975.55
				2018	\$106.30
				2017	\$25.97
			2016	(\$7.05)	
				2015	(\$5.48)
				2014	\$0.50
				2013	\$0.27
				2012	\$0.44
				2011	\$0.01
				2010	\$0.04
				2009	\$0.41
				2008	\$2.31
				2007	\$0.06
				2006	\$1.94
				2003	\$2.46
				2001	\$0.67
				1999	\$0.52
				1994	\$4.67
				1993	\$4.29
				1992	\$4.02
				1991	\$2.79
		70-7010-27102	Interest Revenue	2021	\$77.69
				2020	\$48.30
				2019	\$61.63
				2018	\$152.13
				2017	\$6.93
				2016	(\$1.76)
				2015	(\$1.56)
				2014	\$0.30
				2013	\$0.16
				2012	\$0.30
				2011	\$0.01
				2010	\$0.03
				2009	\$0.36
				2008	\$2.29
				2007	\$0.06 \$3.43
				2006	\$2.13
				2003	\$3.24
				2001	\$0.99
				1994	\$9.19 \$8.74
				1993	\$8.74
				1992	\$8.47
		70-7010-27103	Refund Interest Revenue	1991 2022	\$6.06 (\$227.48)
		10-1010-21103	Return intelest Revenue		
				Fund Total:	\$8,400.59





District Fund Account Description Year Period Revenue

Distric	t Total:	\$8,400.59
Totals by Year:	2022	(\$227.48)
	2021	\$2,728.44
	2020	\$519.24
	2019	\$5,037.18
	2018	\$258.43
	2017	\$32.90
	2016	(\$8.81)
	2015	(\$7.04)
	2014	\$0.80
	2013	\$0.43
	2012	\$0.74
	2011	\$0.02
	2010	\$0.07
	2009	\$0.77
	2008	\$4.60
	2007	\$0.12
	2006	\$4.07
	2003	\$5.70
	2001	\$1.66
	1999	\$0.52
	1994	\$13.86
	1993	\$13.03
	1992	\$12.49
	1991	\$8.85





District	Fund	Account	Description	Year	Period Revenue
WILLAM	IALANE I	PARK & RECREATION DIST	TRICT		
	70-7020	WILLAMALANE PARK	& RECREATION DISTRICT		
		70-7020-27101	Revenue	2021	\$15,240.48
				2020	\$2,719.86
				2019	\$29,344.65
				2018	\$628.39
				2017	\$154.80
				2016	(\$42.28)
				2015	(\$32.70)
				2014	\$2.92
				2013	\$1.50
				2012	\$2.08
				2011	\$0.03
				2010	\$0.20
				2009	\$1.99
				2008	\$12.67
				2007	\$0.32
				2006	\$10.45
				2003	\$13.37
				2001	\$3.51
				1999	\$2.54
				1994	\$23.75
				1993	\$20.60
				1992	\$19.67
				1991	\$13.43
		70-7020-27102	Interest Revenue	2021	\$447.00
				2020	\$278.95
				2019	\$363.36
				2018	\$899.31
				2017	\$41.38
				2016	(\$10.61)
				2015	(\$9.29)
				2014	\$1.70
				2013	\$0.93
				2012	\$1.41
				2011	\$0.02
				2010	\$0.16
				2009	\$1.74
				2008	\$12.66
				2007	\$0.33
				2006	\$11.50
				2003	\$17.66
				2001	\$5.21
				1994	\$46.74
				1993	\$41.96
				1992	\$41.50
				1991	\$29.20
		70-7020-27103	Refund Interest Revenue	2022	(\$1,344.81)
				Fund Total:	\$49,020.24



Fund Revenue Distribution For Period From 07-01-2022 To 07-31-2022

Period Revenue District Fund Account Description Year **District Total:** \$49,020.24 Totals by Year: 2022 (\$1,344.81) 2021 \$15,687.48 2020 \$2,998.81 2019 \$29,708.01 2018 \$1,527.70

2017

2016

2015

2014

2013

2012

2011

2010

2009

2008

2007

2006

2003

2001

1999

1994

1993

1992

1991

\$196.18

(\$52.89)

(\$41.99)

\$4.62

\$2.43

\$3.49

\$0.05

\$0.36

\$3.73

\$25.33

\$21.95

\$31.03

\$8.72

\$2.54


\$70.49

\$62.56

\$61.17

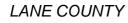
\$42.63

\$0.65





District	Fund	Account	Description		Year	Period Revenue
ALSEA	SCHOOL	DISTRICT 7J				
	45-4114	4 ALSEA SCHOOL DISTRICT 7J				
		45-4114-27101	Revenue		2021	\$18.02
					2020	\$2.34
					2019	\$25.19
					2018	\$0.52
					2017	\$0.13
					2016	(\$0.04)
					2015	(\$0.03)
					2008	\$0.01
					2006	\$0.01
					2003	\$0.01
					1994	\$0.05
					1993	\$0.06
					1992	\$0.07
					1991	\$0.06
		45-4114-27102	Interest Revenue		2021	\$0.83
					2020	\$0.38
					2019	\$0.47
					2018	\$1.19
					2017	\$0.05
					2016	(\$0.02)
					2015	(\$0.01)
					2008	\$0.02
					2006	\$0.02
					2003	\$0.03
					2001	\$0.01
					1994	\$0.15
					1993	\$0.18
					1992	\$0.22
		4F 4444 27402	Defund Interest Devenue		1991	\$0.19
		45-4114-27103	Refund Interest Revenue		2022	(\$1.14)
				Func	l Total:	\$48.97
				Distric	t Total:	\$48.97
				Totals by Year:	2022	(\$1.14)
					2021	\$18.85
					2020	\$2.72
					2019	\$25.66
					2018	\$1.71
					2017	\$0.18
					2016	(\$0.06)
					2015	(\$0.04)
					2008	\$0.03
					2006	\$0.03
					2003	\$0.04
					2001	\$0.01
					1994	\$0.20
					1993	\$0.24
					1992	\$0.29
				1	1991	\$0.25





District Fund	Account	Description	Year	Period Revenue
BETHEL SCHO	OL DISTRICT 52			
45-40				
	45-4052-27101	Revenue	2021	\$22,464.86
			2020	\$3,979.63
			2019	\$42,023.58
			2018	\$886.18
			2017	\$213.33
			2016	(\$56.07)
			2015	(\$58.13)
			2014	\$4.93
			2013	\$2.46
			2012	\$4.17
			2011	\$0.06
			2010	\$0.41
			2009	\$4.61
			2008	\$28.42
			2007	\$0.67
			2006	\$21.91
			2003	\$26.43
			2001	\$6.94
			1999	\$5.27
			1994	\$43.87
			1993	\$46.43
			1992	\$49.14
			1991	\$41.87
	45-4052-27102	Interest Revenue	2021	\$1,025.65
			2020	\$635.29
			2019	\$808.57
			2018	\$1,974.16
			2017	\$86.96
			2016	(\$23.57)
			2015	(\$28.12)
			2014	\$4.26
			2013	\$2.38
			2012	\$4.40
			2011	\$0.08
			2010	\$0.51
			2009	\$6.27
			2008	\$43.15
			2007	\$1.09
			2006	\$37.53
			2003	\$54.31
			2001	\$16.05
			1994	\$134.41
			1993	\$147.18
			1992	\$161.32
			1991	\$141.74
	45-4052-27103	Refund Interest Revenue	2022	(\$1,896.54)
4- 4-	04 DETUEL 0011001 DISTRICT TO DE	aup.	Fund Total:	\$73,078.05
47-45	21 BETHEL SCHOOL DISTRICT 52 BG 47-4521-27101	ND Revenue	2021	\$8,006.70
	71-4021-21 101	iveverine	2021 2020	\$8,006.70 \$1,458.87
			2020	\$1,458.87 \$13,127.19
			2019	φ13,121.19





Fund Revenue Distribution For Period

From 07-01-2022 To 07-31-2022

District Fund	Account	Description	Year	Period Revenue
	47-4521-27101	Revenue	2018	\$274.26
			2017	\$68.17
			2016	(\$18.13)
	47-4521-27102	Interest Revenue	2021	\$365.56
			2020	\$232.91
			2019	\$252.59
			2018	\$610.97
			2017	\$27.80
			2016	(\$7.60)
	47-4521-27103	Refund Interest Revenue	2022	(\$587.07)
			Fund Total:	\$23,812.22
			District Total:	\$96,890.27
			Totals by Year: 2022	(\$2,483.61)
			2021	\$31,862.77
			2020	\$6,306.70
			2019	\$56,211.93
			2018	\$3,745.57
			2017	\$396.26
			2016	(\$105.37)
			2015	(\$86.25)
			2014	\$9.19
			2013	\$4.84
			2012	\$8.57
			2011	\$0.14
			2010	\$0.92
			2009	\$10.88
			2008	\$71.57
			2007	\$1.76
			2006	\$59.44
			2003	\$80.74
			2001	\$22.99
			1999	\$5.27
			1994	\$178.28
			1993	\$193.61
			1992	\$210.46
			1991	\$183.61





District	Fund	Account	Description	Year	Period Revenue
BLACHL	Y SCHO	OL DISTRICT 90			_
	45-4090	BLACHLY SCHOOL DISTRICT			
		45-4090-27101	Revenue	2021	\$435.58
				2020	\$74.89
				2019	\$793.35
				2018	\$16.47
				2017	\$4.07
				2016	(\$1.09)
				2015	(\$0.86)
				2014	\$0.07
				2013	\$0.03
				2012	\$0.06
				2010	\$0.01
				2009	\$0.06
				2008	\$0.37
				2007	\$0.01
				2006	\$0.30
				2003	\$0.35
				2001	\$0.10
				1999	\$0.06
				1994	\$1.16
				1993	\$1.25
				1992	\$1.42
				1991	\$1.18
		45-4090-27102	Interest Revenue	2021	\$19.88
				2020	\$11.96
				2019	\$15.30
				2018	\$36.71
				2017	\$1.64
				2016	(\$0.46)
				2015	(\$0.41)
				2014	\$0.07
				2013	\$0.03
				2012	\$0.06
				2010	\$0.01
				2009	\$0.08
				2008	\$0.57
				2007	\$0.01
				2006	\$0.52
				2003	\$0.73
				2001	\$0.22
				1994	\$3.55
				1993	\$3.96
				1992	\$4.67
		45,4000,074.00	Defend latered B	1991	\$3.99
		45-4090-27103	Refund Interest Revenue	2022	(\$35.27)
				Fund Total:	\$1,396.66



Fund Revenue Distribution For Period From 07-01-2022 To 07-31-2022

District Fund Year **Period Revenue** Account Description **District Total:** \$1,396.66 Totals by Year: 2022 (\$35.27) 2021 \$455.46 2020 \$86.85 2019 \$808.65 2018 \$53.18 2017 \$5.71 2016 (\$1.55) 2015 (\$1.27) 2014 \$0.14 2013 \$0.06 2012 \$0.12 2010 \$0.02 2009 \$0.14 2008 \$0.94 2007 \$0.02 2006 \$0.82 2003 \$1.08 2001 \$0.32 1999 \$0.06

\$4.71

\$5.21

\$6.09

\$5.17

1994

1993

1992

1991





District	Fund	Account	Description	Year	Period Revenue
CRESW	ELL SCH	IOOL DISTRICT 40			
	45-4040	CRESWELL SCHOOL DISTRICT 40			
		45-4040-27101	Revenue	2021	\$6,549.20
				2020	\$1,161.94
				2019	\$12,706.30
				2018	\$277.46
				2017	\$67.81
				2016	(\$20.33)
				2015	(\$15.77)
				2014	\$1.37
				2013	\$0.69
				2012	\$1.16
				2011	\$0.02
				2010	\$0.11
				2009	\$1.11
				2008	\$6.97
				2007	\$0.16
				2006	\$4.41
				2003	\$5.72
				2001	\$1.41
				1999	\$0.64
				1994	\$7.60
				1993	\$8.22
				1992	\$9.07
				1991	\$7.66
		45-4040-27102	Interest Revenue	2021	\$299.04
				2020	\$185.48
				2019	\$244.50
				2018	\$618.09
				2017	\$27.64
				2016	(\$8.55)
				2015	(\$7.63)
				2014	\$1.19
				2013	\$0.67
				2012	\$1.23
				2011	\$0.02
				2010	\$0.14
				2009	\$1.51
				2008	\$10.60
				2007	\$0.27
				2006	\$7.56
				2003	\$11.76
				2001	\$3.25
				1994	\$23.29
				1993	\$26.06
				1992	\$29.78
				1991	\$25.93
		45-4040-27103	Refund Interest Revenue	2022	(\$593.74)
				Fund Total:	\$21,691.02






District Fund Account Description Year Period Revenue


District Total: \$21,691.02

Distric	t Total:	\$21,691.02
Totals by Year:	2022	(\$593.74)
	2021	\$6,848.24
	2020	\$1,347.42
	2019	\$12,950.80
	2018	\$895.55
	2017	\$95.45
	2016	(\$28.88)
	2015	(\$23.40)
	2014	\$2.56
	2013	\$1.36
	2012	\$2.39
	2011	\$0.04
	2010	\$0.25
	2009	\$2.62
	2008	\$17.57
	2007	\$0.43
	2006	\$11.97
	2003	\$17.48
	2001	\$4.66
	1999	\$0.64
	1994	\$30.89
	1993	\$34.28
	1992	\$38.85
	1991	\$33.59





District	Fund	Account	Description	Year	Period Revenue
CROW-	APPLEG	ATE-LORANE SCHOOL DISTRICT 6	6		
	45-406	6 CROW-APPLEGATE-LORANE S	CHOOL DISTRICT 66		
		45-4066-27101	Revenue	2021	\$2,499.87
				2020	\$430.88
				2019	\$4,439.74
				2018	\$93.42
				2017	\$21.99
				2016	(\$5.06)
				2015	(\$3.80)
				2014	\$0.31
				2013	\$0.16
				2012	\$0.26
				2010	\$0.03
				2009	\$0.30
				2008	\$1.89
				2007	\$0.05
				2006	\$1.53
				2003	\$1.64
				2001	\$0.56
				1999	\$0.36
				1994	\$4.03
				1993	\$4.85
				1992	\$4.67
				1991	\$3.80
		45-4066-27102	Interest Revenue	2021	\$114.14
				2020	\$68.79
				2019	\$85.40
				2018	\$208.21
				2017	\$8.96
				2016	(\$2.12)
				2015	(\$1.83)
				2014	\$0.28
				2013	\$0.15
				2012	\$0.28
				2011	\$0.01
				2010	\$0.04
				2009	\$0.41
				2008	\$2.93
				2007	\$0.08
				2006	\$2.62
				2003	\$3.38
				2001	\$1.30
				1994	\$12.36
				1993	\$15.39
				1992	\$15.32
				1991	\$12.86
		45-4066-27103	Refund Interest Revenue	2022	(\$200.05)
				Fund Total:	\$7,850.39





District Fund Account Description Year Period Revenue

District Total: \$7,850.39

Distric	t Total:	\$7,850.39
Totals by Year:	2022	(\$200.05)
	2021	\$2,614.01
	2020	\$499.67
	2019	\$4,525.14
	2018	\$301.63
	2017	\$30.95
	2016	(\$7.18)
	2015	(\$5.63)
	2014	\$0.59
	2013	\$0.31
	2012	\$0.54
	2011	\$0.01
	2010	\$0.07
	2009	\$0.71
	2008	\$4.82
	2007	\$0.13
	2006	\$4.15
	2003	\$5.02
	2001	\$1.86
	1999	\$0.36
	1994	\$16.39
	1993	\$20.24
	1992	\$19.99
	1991	\$16.66





District	Fund	Account	Description	Year	Period Revenue
EUGENE	E SCHOO	DL DISTRICT 4J			
	45-4004	EUGENE SCHOOL DISTRICT 4J			
		45-4004-27101	Revenue	2021	\$160,279.09
				2020	\$30,501.14
				2019	\$319,483.84
				2018	\$6,204.32
				2017	\$1,484.28
				2016	(\$393.21)
				2015	(\$302.55)
				2014	\$25.40
				2013	\$12.51
				2012	\$19.50
				2011	\$0.31
				2010	\$2.08
				2009	\$21.97
				2008	\$131.36
				2007	\$3.22
				2006	\$108.71
				2003	\$111.76
				2001	\$27.70
				1999	\$18.68
				1994	\$220.17
				1993	\$239.14
				1992	\$251.18
				1991	\$205.34
		45-4004-27102	Interest Revenue	2021	\$7,317.78
				2020	\$4,869.35
				2019	\$6,147.22
				2018	\$13,821.46
				2017	\$605.02
				2016	(\$165.11)
				2015	(\$146.40)
				2014	\$22.00
				2013	\$12.10
				2012	\$20.60
				2011	\$0.37
				2010	\$2.59
				2009	\$29.90
				2008	\$202.76
				2007	\$5.28 \$186.20
				2006 2003	\$186.20 \$229.70
				2003	\$229.70 \$64.04
				1994	\$674.68
				1993	\$758.15
				1992	\$824.61
				1991	\$695.32
		45-4004-27103	Refund Interest Revenue	2022	(\$13,277.99)
		.5 .50 . 27 .00	. to and intorost Novolido		
				Fund Total:	\$541,555.57





District Fund Period Revenue Account Description Year **District Total:** \$541,555.57 Totals by Year: 2022 (\$13,277.99) 2021 \$167,596.87 2020 \$35,370.49 2019 \$325,631.06 2018 \$20,025.78

2017

2016

2015

2014

20132012

2011

2010

2009

2008

2007

2006

2003

2001

1999

1994

1993 1992

1991

\$2,089.30

(\$558.32)

(\$448.95)

\$47.40 \$24.61

\$40.10

\$0.68

\$4.67

\$51.87

\$334.12

\$294.91

\$341.46

\$91.74

\$18.68

\$894.85 \$997.29

\$1,075.79 \$900.66

\$8.50





District	Fund	Account	Description	Year	Period Revenue
FERN R	IDGE SC	HOOL DISTRICT 28J			
	45-4028	FERN RIDGE SCHOOL DISTRICT 28.	J		
		45-4028-27101	Revenue	2021	\$8,689.58
				2020	\$1,555.76
				2019	\$16,740.66
				2018	\$351.40
				2017	\$85.65
				2016	(\$22.84)
				2015	(\$17.73)
				2014	\$1.50
				2013	\$0.76
				2012	\$1.26
				2011	\$0.02
				2010	\$0.12
				2009	\$1.20
				2008	\$7.33
				2007	\$0.17
				2006	\$5.93 \$7.08
				2003 2001	\$7.08 \$1.78
				1999	\$1.78 \$1.28
				1994	\$1.26 \$11.24
				1993	\$12.71
				1992	\$13.68
				1991	\$10.91
		45-4028-27102	Interest Revenue	2021	\$396.76
		10 1020 27 102	miorest Nevende	2020	\$248.36
				2019	\$322.11
				2018	\$782.94
				2017	\$34.93
				2016	(\$9.60)
				2015	(\$8.58)
				2014	\$1.29
				2013	\$0.74
				2012	\$1.32
				2011	\$0.02
				2010	\$0.15
				2009	\$1.63
				2008	\$11.16
				2007	\$0.28
				2006	\$10.15
				2003	\$14.54
				2001	\$4.11
				1994	\$34.45
				1993	\$40.31
				1992	\$44.91
				1991	\$36.92
		45-4028-27103	Refund Interest Revenue	2022	(\$752.10)
				Fund Total:	\$28,676.25





District Fund Account Description Year Period Revenue

		·
Distric	t Total:	\$28,676.25
Totals by Year:	2022	(\$752.10)
	2021	\$9,086.34
	2020	\$1,804.12
	2019	\$17,062.77
	2018	\$1,134.34
	2017	\$120.58
	2016	(\$32.44)
	2015	(\$26.31)
	2014	\$2.79
	2013	\$1.50
	2012	\$2.58
	2011	\$0.04
	2010	\$0.27
	2009	\$2.83
	2008	\$18.49
	2007	\$0.45
	2006	\$16.08
	2003	\$21.62
	2001	\$5.89
	1999	\$1.28
	1994	\$45.69
	1993	\$53.02
	1992	\$58.59
	1991	\$47.83





District	Fund	Account	Description	Year	Period Revenue
HARRIS	BURG S	CHOOL DISTRICT 7			
	45-4055	HARRISBURG SCHOOL	DISTRICT/WYATT		
		45-4055-27101	Revenue	2001	\$0.01
				1994	\$0.30
				1993	\$0.34
				1992	\$0.31
				1991	\$0.23
		45-4055-27102	Interest Revenue	2001	\$0.02
				1994	\$0.90
				1993	\$1.07
				1992	\$1.02
				1991	\$0.77
				Fund Total:	\$4.97
	45-4155	HARRISBURG SCHOOL	DISTRICT		
		45-4155-27101	Revenue	2021	\$250.83
				2020	\$44.28
				2019	\$466.57
				2018	\$12.69
				2017	\$2.99
				2016	(\$0.82)
				2015	(\$0.65)
				2014	\$0.05
				2013	\$0.03
				2012	\$0.05
				2009	\$0.04
				2008	\$0.28
				2007	\$0.01
				2006	\$0.23
				2003	\$0.30
				2001	\$0.08
				1999	\$0.04
				1994	\$0.33
				1993	\$0.37
				1992	\$0.42
		45 4455 07400	Interest Deves	1991	\$0.32
		45-4155-27102	Interest Revenue	2021	\$11.48
				2020	\$7.08 \$8.98
				2019 2018	\$6.96 \$28.32
				2017	\$1.22
				2017	
				2015	(\$0.35)
				2013	(\$0.31) \$0.05
				2013	\$0.03
				2012	\$0.05
				2012	\$0.03
				2009	\$0.06
				2008	\$0.43
				2007	\$0.43 \$0.01
				2006	\$0.40
				2003	\$0.40 \$0.62
				2001	\$0.18





Fund Revenue Distribution For Period

From 07-01-2022 To 07-31-2022

District	Fund	Account	Description	Year	Period Revenue
		45-4155-27102	Interest Revenue	1993	\$1.18
				1992	\$1.39
				1991	\$1.07
		45-4155-27103	Refund Interest Revenue	2022	(\$27.21)
				Fund Total:	\$814.13
	47-4111	HARRISBURG SCHOOL	DISTRICT		
		47-4111-27101	Revenue	2021	\$85.48
				2020	\$15.17
				2019	\$173.60
		47-4111-27102	Interest Revenue	2021	\$3.87
				2020	\$2.42
				2019	\$3.33
		47-4111-27103	Refund Interest Revenue	2022	(\$0.01)
				Fund Total:	\$283.86
				District Total:	\$1,102.96
				Totals by Year: 2022	(\$27.22)
				2021	\$351.66
				2020	\$68.95
				2019	\$652.48
				2018	\$41.01
				2017	\$4.21
				2016	(\$1.17)
				2015	(\$0.96)
				2014	\$0.10
				2013	\$0.06
				2012	\$0.10
				2010	\$0.01
				2009	\$0.10
				2008	\$0.71
				2007	\$0.02
				2006	\$0.63
				2008	\$0.63 \$0.92
				2003	\$0.92 \$0.29
					\$0.29 \$0.04
				1999 1994	\$0.04 \$2.53
				1993	\$2.96
				1992	\$3.14
				1991	\$2.39





District	Fund	Account	Description	Year	Period Revenue
JUNCTIO		SCHOOL DISTRICT 69			
	45-4069	JUNCTION CITY SCHOOL DISTRIC	T 69		
		45-4069-27101	Revenue	2021	\$9,990.46
				2020	\$1,728.29
				2019	\$18,313.91
				2018	\$383.90
				2017	\$93.26
				2016	(\$25.02)
				2015	(\$14.28)
				2014	\$1.21
				2013	\$0.59
				2012	\$0.98
				2011	\$0.01
				2010	\$0.10
				2009	\$0.97
				2008	\$5.89
				2007	\$0.14
				2006	\$4.63
				2003	\$7.31
				2001	\$1.87
				1999	\$1.36
				1994	\$17.88
				1993 1992	\$16.62 \$17.79
				1992	\$14.16
		45-4069-27102	Interest Revenue	2021	\$456.14
		45-4009-27 102	interest Nevenue	2020	\$275.87
				2019	\$352.38
				2018	\$855.23
				2017	\$38.02
				2016	(\$10.51)
				2015	(\$6.91)
				2014	\$1.05
				2013	\$0.57
				2012	\$1.04
				2011	\$0.02
				2010	\$0.12
				2009	\$1.32
				2008	\$9.01
				2007	\$0.23
				2006	\$7.92
				2003	\$15.02
				2001	\$4.33
				1994	\$54.78
				1993	\$52.69
				1992	\$58.40
				1991	\$47.94
		45-4069-27103	Refund Interest Revenue	2022	(\$821.62)
				Fund Total:	\$31,955.07





District Fund Account Description Year Period Revenue

District Total:		\$31,955.07
Totals by Year:	2022	(\$821.62)
	2021	\$10,446.60
	2020	\$2,004.16
	2019	\$18,666.29
	2018	\$1,239.13
	2017	\$131.28
	2016	(\$35.53)
	2015	(\$21.19)
	2014	\$2.26
	2013	\$1.16
	2012	\$2.02
	2011	\$0.03
	2010	\$0.22
	2009	\$2.29
	2008	\$14.90
	2007	\$0.37
	2006	\$12.55
	2003	\$22.33
	2001	\$6.20
	1999	\$1.36
	1994	\$72.66
	1993	\$69.31
	1992	\$76.19
	1991	\$62.10





District	Fund	Account	Description	Year	Period Revenue
LANE C	OMMUNI	TY COLLEGE			
	48-4180	LANE COMMUNITY COLLEGE			
		48-4180-27101	Revenue	2021	\$44,041.64
				2020	\$7,811.12
				2019	\$71,666.35
				2018	\$1,522.41
				2017	\$371.13
				2016	(\$98.92)
				2015	(\$74.63)
				2014	\$6.64
				2013	\$3.35
				2012	\$5.60
				2011	\$0.09
				2010	\$0.55
				2009	\$5.45
				2008	\$33.26
				2007	\$0.78
				2006	\$26.27
				2003	\$31.98
				2001	\$8.21
				1999	\$5.96
				1994	\$56.52
				1993	\$63.19
				1992	\$68.64
				1991	\$55.02
		48-4180-27102	Interest Revenue	2021	\$2,010.79
				2020	\$1,247.01
				2019	\$1,378.94
				2018	\$3,391.49
				2017	\$151.29
				2016	(\$41.53)
				2015	(\$36.12)
				2014	\$5.75
				2013	\$3.24 \$5.92
				2012	
				2011	\$0.10
				2010 2009	\$0.69 \$7.43
				2009	\$7.42 \$50.59
				2007	\$1.28
				2007	\$1.28 \$44.98
				2003	\$65.74
				2003	\$18.98
				1994	\$173.20
				1993	\$200.33
				1992	\$200.33 \$225.37
				1991	\$186.25
		48-4180-27103	Refund Interest Revenue	2022	(\$3,258.76)
				Fund Total:	\$131,443.56





District Fund Account Description Year Period Revenue

Distric	t Total:	\$131,443.56
Totals by Year:	2022	(\$3,258.76)
	2021	\$46,052.43
	2020	\$9,058.13
	2019	\$73,045.29
	2018	\$4,913.90
	2017	\$522.42
	2016	(\$140.45)
	2015	(\$110.75)
	2014	\$12.39
	2013	\$6.59
	2012	\$11.52
	2011	\$0.19
	2010	\$1.24
	2009	\$12.87
	2008	\$83.85
	2007	\$2.06
	2006	\$71.25
	2003	\$97.72
	2001	\$27.19
	1999	\$5.96
	1994	\$229.72
	1993	\$263.52
	1992	\$294.01
	1991	\$241.27





District	Fund	Account	Description	Year	Period Revenue
LANE E	DUCATIO	N SERVICE DISTRICT			
	05-0000	LANE EDUCATION SERVICE DISTRI	СТ		
		05-0000-27101	Revenue	2021	\$10,186.51
				2020	\$1,794.67
				2019	\$18,890.26
				2018	\$399.33
				2017	\$97.17
				2016	(\$26.01)
				2015	(\$20.16)
				2014	\$1.70
				2013	\$0.86
				2012	\$1.44
				2011	\$0.02
				2010	\$0.14
				2009	\$1.41
				2008	\$8.49
				2007	\$0.21
				2006	\$6.86
				2003	\$8.07
				2001	\$2.12
				1999	\$1.49
				1994	\$20.23
				1993	\$22.62
				1992	\$24.43
				1991	\$19.58
		05-0000-27102	Interest Revenue	2021	\$465.07
				2020	\$286.51
				2019	\$363.47
				2018	\$889.60
				2017	\$39.60
				2016	(\$10.92)
				2015	(\$9.74)
				2014	\$1.48
				2013	\$0.83
				2012	\$1.51
				2011	\$0.03
				2010	\$0.18
				2009	\$1.93
				2008	\$13.11
				2007	\$0.34
				2006	\$11.77
				2003	\$16.59
				2001	\$4.90
				1994	\$61.98
				1993	\$71.72
				1992	\$80.19
		05 0000 27402	Defund Interest Dever-	1991	\$66.29
		05-0000-27103	Refund Interest Revenue	2022	(\$854.61)
				Fund Total:	\$32,943.27





District Fund Account Description Year Period Revenue

Distric	t Total:	\$32,943.27
Totals by Year:	2022	(\$854.61)
	2021	\$10,651.58
	2020	\$2,081.18
	2019	\$19,253.73
	2018	\$1,288.93
	2017	\$136.77
	2016	(\$36.93)
	2015	(\$29.90)
	2014	\$3.18
	2013	\$1.69
	2012	\$2.95
	2011	\$0.05
	2010	\$0.32
	2009	\$3.34
	2008	\$21.60
	2007	\$0.55
	2006	\$18.63
	2003	\$24.66
	2001	\$7.02
	1999	\$1.49
	1994	\$82.21
	1993	\$94.34
	1992	\$104.62
	1991	\$85.87





District Fun	d Account	Description	Year	Period Revenue
LINCOLN CO	UNTY SCHOOL DISTRICT 143			
45-4	1143 LINCOLN COUNTY SCH	OOL DISTRICT		
	45-4143-27101	Revenue	2021	\$339.60
			2020	\$60.87
			2019	\$620.65
			2018	\$13.52
			2017	\$3.31
			2016	(\$0.90)
			2015	(\$0.71)
			2014	\$0.05
			2013	\$0.03
			2012	\$0.05
			2010	\$0.01
			2009	\$0.05
			2008	\$0.31
			2007	\$0.01
			2006	\$0.24
			2003	\$0.25
			2001	\$0.07
			1999	\$0.05
			1994	\$0.61
			1993	\$0.65
			1992	\$0.60
			1991	\$0.42
	45-4143-27102	Interest Revenue	2021	\$15.49
			2020	\$9.70
			2019	\$11.95
			2018	\$30.15
			2017	\$1.35
			2016	(\$0.37)
			2015	(\$0.33)
			2014	\$0.05
			2013	\$0.03
			2012	\$0.05 \$0.01
			2010	\$0.01 \$0.07
			2009	\$0.07
			2008	\$0.47 \$0.01
			2007 2006	\$0.01 \$0.41
			2003	\$0.41 \$0.52
			2003	\$0.52 \$0.17
			1994	\$0.17 \$1.88
			1993	\$2.08
			1993	\$2.06 \$1.97
			1991	\$1.42
	45-4143-27103	Refund Interest Revenue	2022	(\$28.98)
			Fund Total:	\$1,087.84
45-4	1165 LINCOLN COUNTY SCH	OOL DISTRICT 165	. and rotal.	ψ1,007.04
	45-4165-27101	Revenue	2003	\$0.03
			2001	\$0.01
			1994	\$0.09
			1993	\$0.08
			1992	\$0.09





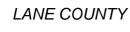
Fund Revenue Distribution For Period

From 07-01-2022 To 07-31-2022

strict Fund	Account	Description	Year	Period Revenue
	45-4165-27101	Revenue	1991	\$0.0
	45-4165-27102	Interest Revenue	2003	\$0.0
			2001	\$0.0
			1994	\$0.2
			1993	\$0.2
			1992	\$0.2
			1991	\$0.2
			Fund Total:	\$1.5
			District Total:	\$1,089.3
			Totals by Year: 2022	(\$28.9
			2021	\$355.0
			2020	\$70.
			2019	\$632.
			2018	\$43.
			2017	\$4.
			2016	(\$1.:
			2015	(\$1.
			2014	\$0.
			2013	\$0.
			2012	\$0.
			2010	\$0.
			2009	\$0.
			2008	\$0.
			2007	\$0.
			2006	\$0.
			2003	\$0.
			2001	\$0.:
			1999	\$0.0
			1994	\$2.8
			1993	\$3.0
			1992	\$2.9

\$2.19

1991





District	Fund	Account	Description	Year	Period Revenue
LINN-BE	ENTON-L	INCOLN ESD			
	45-417	0 LINN-BENTON-LINCOLN ESD			
		45-4170-27101	Revenue	2021	\$41.30
				2020	\$7.18
				2019	\$75.94
				2018	\$1.60
				2017	\$0.41
				2016	(\$0.12)
				2015	(\$0.09)
				2009	\$0.01
				2008	\$0.03
				2006	\$0.02
				2003	\$0.03
				2001	\$0.01
				1999	\$0.01
				1994	\$0.09
				1993	\$0.03
				1992	\$0.03
				1991	\$0.03
		45-4170-27102	Interest Revenue	2021	\$1.86
				2020	\$1.15
				2019	\$1.44
				2018	\$3.62
				2017	\$0.17
				2016	(\$0.05)
				2015	(\$0.04)
				2012	\$0.01
				2009	\$0.01
				2008	\$0.06
				2006	\$0.05
				2003	\$0.07
				2001	\$0.02
				1994	\$0.28
				1993	\$0.09
				1992	\$0.11
				1991	\$0.08
		45-4170-27103	Refund Interest Revenue	2022	(\$3.47)
				Fund Total:	\$131.97

LANE COUNTY

1000

Fund Revenue Distribution For Period From 07-01-2022 To 07-31-2022

District Fund Description Year **Period Revenue** Account **District Total:** \$131.97 Totals by Year: 2022 (\$3.47) 2021 \$43.16 2020 \$8.33 2019 \$77.38 2018 \$5.22 2017 \$0.58 2016 (\$0.17) 2015 (\$0.13)2012 \$0.01 2009 \$0.02 2008 \$0.09 2006 \$0.07 2003 \$0.10 2001 \$0.03 1999 \$0.01 1994 \$0.37

\$0.12

\$0.14

\$0.11

1993

1992

1991





District	Fund	Account	Description	Year	Period Revenue
LOWELI	L SCHOO	DL DISTRICT 71			_
	45-4071	LOWELL SCHOOL DISTRICT 71			
		45-4071-27101	Revenue	2021	\$2,090.19
				2020	\$353.62
				2019	\$3,725.37
				2018	\$78.10
				2017	\$15.69
				2016	(\$3.98)
				2015	(\$3.04)
				2014	\$0.25
				2013	\$0.12
				2012	\$0.22
				2010	\$0.02
				2009	\$0.22
				2008	\$1.32
				2007	\$0.03
				2006	\$1.06
				2003	\$1.32
				2001	\$0.36
				1999	\$0.24
				1994	\$2.87
				1993	\$2.96
				1992	\$3.18
				1991	\$2.80
		45-4071-27102	Interest Revenue	2021	\$95.41
				2020	\$56.44
				2019	\$71.68
				2018	\$173.91
				2017	\$6.39
				2016	(\$1.67)
				2015	(\$1.47)
				2014	\$0.22
				2013	\$0.12
				2012	\$0.24
				2010	\$0.03
				2009	\$0.30
				2008	\$2.04
				2007	\$0.05
				2006	\$1.82
				2003	\$2.71
				2001	\$0.83
				1994	\$8.78
				1993	\$9.38
				1992	\$10.45
				1991	\$9.46
		45-4071-27103	Refund Interest Revenue	2022	(\$167.08)
				Fund Total:	\$6,552.96

LANE COUNTY



Fund Revenue Distribution For Period From 07-01-2022 To 07-31-2022

District Fund Year **Period Revenue** Account Description **District Total:** \$6,552.96 Totals by Year: 2022 (\$167.08) 2021 \$2,185.60 2020 \$410.06 2019 \$3,797.05 2018 \$252.01 2017 \$22.08 2016 (\$5.65) 2015 (\$4.51) 2014 \$0.47 2013 \$0.24 2012 \$0.46 2010 \$0.05 2009 \$0.52 2008 \$3.36 2007 \$0.08 2006 \$2.88

\$4.03

\$1.19

\$0.24

\$11.65

\$12.34

\$13.63

\$12.26

2003

2001

1999

1994

1993

1992

1991





District	Fund	Account	Description	Year	Period Revenue
MAPLE	TON SCH	IOOL DISTRICT 32			
	45-403	2 MAPLETON SCHOOL DISTRICT 32			
		45-4032-27101	Revenue	2021	\$1,186.05
				2020	\$208.21
				2019	\$2,225.91
				2018	\$46.71
				2017	\$11.48
				2016	(\$3.05)
				2015	(\$1.86)
				2014	\$0.15
				2013	\$0.08
				2012	\$0.14
				2010	\$0.01
				2009	\$0.14
				2008	\$0.88
				2007	\$0.02
				2006	\$0.70
				2003	\$0.82
				2001	\$0.23
				1999	\$0.16
				1994	\$2.72
				1993	\$3.02
				1992	\$3.50
				1991	\$2.81
		45-4032-27102	Interest Revenue	2021	\$54.13
				2020	\$33.24
				2019	\$42.83
				2018	\$103.99
				2017	\$4.67
				2016	(\$1.30)
				2015	(\$0.90)
				2014	\$0.13
				2013	\$0.08
				2012	\$0.15
				2010	\$0.02
				2009	\$0.19
				2008	\$1.36
				2007	\$0.03
				2006	\$1.20
				2003	\$1.69
				2001	\$0.53
				1994	\$8.32
				1993	\$9.57
				1992	\$11.49
		45-4032-27103	Refund Interest Revenue	1991 2022	\$9.51 (\$99.93)
		70-7032-21 103	Merania miterest Mevende		-
				Fund Total:	\$3,869.83





District Fund Year **Period Revenue** Account Description **District Total:** \$3,869.83 Totals by Year: 2022 (\$99.93) 2021 \$1,240.18 2020 \$241.45 2019 \$2,268.74 2018 \$150.70 2017 \$16.15 2016 (\$4.35) 2015 (\$2.76)2014 \$0.28 2013 \$0.16 2012 \$0.29 2010 \$0.03 2009 \$0.33

2008

2007

2006

2003

2001

1999

1994

1993

1992

1991

\$2.24

\$0.05

\$1.90

\$2.51

\$0.76

\$0.16

\$11.04

\$12.59

\$14.99

\$12.32





District	Fund	Account	Description	Year	Period Revenue
MARCO	LA SCHO	OOL DISTRICT 79J			_
	45-4079	MARCOLA SCHOOL DISTRICT 79J			
		45-4079-27101	Revenue	2021	\$1,764.80
				2020	\$311.57
				2019	\$3,287.53
				2018	\$69.05
				2017	\$16.72
				2016	(\$4.53)
				2015	(\$3.49)
				2014	\$0.19
				2013	\$0.10
				2012	\$0.16
				2010	\$0.02
				2009	\$0.16
				2008	\$0.97
				2007	\$0.02
				2006	\$0.80
				2003	\$0.94
				2001	\$0.32
				1999	\$0.24
				1994	\$2.12
				1993	\$2.43
				1992	\$1.63
				1991	\$1.26
		45-4079-27102	Interest Revenue	2021	\$80.60
				2020	\$49.75
				2019	\$63.27
				2018	\$153.81
				2017	\$6.81
				2016	(\$1.90)
				2015	(\$1.69)
				2014	\$0.17
				2013	\$0.10
				2012	\$0.18
				2010	\$0.02
				2009	\$0.22
				2008	\$1.50
				2007	\$0.04
				2006	\$1.36
				2003	\$1.93
				2001	\$0.74
				1994	\$6.49
				1993	\$7.70
				1992	\$5.35 \$4.30
		45-4079-27103	Refund Interest Revenue	1991 2022	\$4.26 (\$147.78)
		.5 .5/5 2/ /55			
				Fund Total:	\$5,685.94





District Fund Account Description Year Period Revenue

District Total: \$5.685.94

Distric	t Total:	\$5,685.94
Totals by Year:	2022	(\$147.78)
	2021	\$1,845.40
	2020	\$361.32
	2019	\$3,350.80
	2018	\$222.86
	2017	\$23.53
	2016	(\$6.43)
	2015	(\$5.18)
	2014	\$0.36
	2013	\$0.20
	2012	\$0.34
	2010	\$0.04
	2009	\$0.38
	2008	\$2.47
	2007	\$0.06
	2006	\$2.16
	2003	\$2.87
	2001	\$1.06
	1999	\$0.24
	1994	\$8.61
	1993	\$10.13
	1992	\$6.98
	1991	\$5.52





District I	Fund	Account	Description	Year	Period Revenue
MCKENZI	E SCHO	OOL DISTRICT 68			
4	45-4068	MCKENZIE SCHOOL DISTRICT 68			
		45-4068-27101	Revenue	2021	\$2,177.12
				2020	\$444.68
				2019	\$4,680.15
				2018	\$99.76
				2017	\$24.25
				2016	(\$9.39)
				2015	(\$7.30)
				2014	\$0.62
				2013	\$0.32
				2012	\$0.53
				2011	\$0.01
				2010	\$0.05
				2009	\$0.50
				2008	\$3.08
				2007	\$0.08
				2006	\$2.52
				2003	\$2.91
				2001	\$0.83
				1999	\$0.57
				1994	\$5.47
				1993	\$6.17
				1992	\$6.99
				1991	\$4.44
		45-4068-27102	Interest Revenue	2021	\$99.40
				2020	\$70.99
				2019	\$90.06
				2018	\$222.19
				2017	\$9.89
				2016	(\$3.95)
				2015	(\$3.54)
				2014	\$0.54
				2013	\$0.31
				2012	\$0.57
				2011	\$0.01
				2010	\$0.06
				2009	\$0.69
				2008	\$4.78
				2007	\$0.13
				2006	\$4.29
				2003	\$5.99 \$1.03
				2001	\$1.92 \$16.77
				1994	\$16.77 \$10.56
				1993	\$19.56 \$33.06
				1992	\$22.96 \$15.04
		45-4068-27103	Refund Interest Revenue	1991 2022	\$15.04 (\$213.42)
		13 1330 Z1 100	TOTALIA INTOTOSE PROVOLINO		
				Fund Total:	\$7,809.60

LANE COUNTY



Fund Revenue Distribution For Period From 07-01-2022 To 07-31-2022

District Fund **Period Revenue** Account Description Year **District Total:** \$7,809.60 Totals by Year: 2022 (\$213.42) 2021 \$2,276.52 2020 \$515.67 2019 \$4,770.21 2018 \$321.95 2017 \$34.14 2016 (\$13.34)2015 (\$10.84)2014 \$1.16 2013 \$0.63 2012 \$1.10 2011 \$0.02 2010 \$0.11

2009

2008

2007

2006

2003

2001

1999

1994

1993

1992

1991

\$1.19

\$7.86

\$0.21

\$6.81

\$8.90

\$2.75


\$0.57

\$22.24

\$25.73

\$29.95

\$19.48





District Fund	Account	Description	Year	Period Revenue
MONROE SCHO	OL DISTRICT 1J			
45-4102	MONROE SCHOOL DISTRICT 1J			
	45-4102-27101	Revenue	2021	\$106.02
			2020	\$18.63
			2019	\$200.61
			2018	\$5.22
			2017	\$0.81
			2016	(\$0.22)
			2015	(\$0.17)
			2014	\$0.01
			2013	\$0.01
			2012	\$0.01
			2009	\$0.01
			2008	\$0.07
			2006	\$0.06
			2003	\$0.09
			2001	\$0.02
			1999	\$0.02
			1994	\$0.18
			1993	\$0.21
			1992	\$0.22
			1991	\$0.16
	45-4102-27102	Interest Revenue	2021	\$4.81
			2020	\$2.97
			2019	\$3.87
			2018	\$11.67
			2017	\$0.34
			2016	(\$0.10)
			2015	(\$0.08)
			2014	\$0.01
			2013	\$0.01
			2012	\$0.01
			2009	\$0.02
			2008	\$0.12
			2006	\$0.11
			2003	\$0.18
			2001	\$0.05
			1994	\$0.56
			1993	\$0.65
			1992	\$0.72
			1991	\$0.55
	45-4102-27103	Refund Interest Revenue	2022	(\$11.22)
			Fund Total:	\$347.22





District Fund Description Year **Period Revenue** Account **District Total:** \$347.22 Totals by Year: 2022 (\$11.22) 2021 \$110.83 2020 \$21.60 2019 \$204.48 2018 \$16.89 2017 \$1.15 2016 (\$0.32)2015 (\$0.25)2014 \$0.02 2013 \$0.02 2012 \$0.02 2009 \$0.03 2008 \$0.19 2006 \$0.17 2003 \$0.27 2001 \$0.07 1999 \$0.02 1994 \$0.74

\$0.86

\$0.94

\$0.71

1993

1992

1991





District	Fund	Account	Description	Year	Period Revenue
OAKRID	GE SCH	OOL DISTRICT 76			
	45-4076	OAKRIDGE SCHOOL DISTRICT 76			
		45-4076-27101	Revenue	2021	\$2,208.30
				2020	\$390.38
				2019	\$4,125.25
				2018	\$84.68
				2017	\$20.98
				2016	(\$5.71)
				2015	(\$4.36)
				2014	\$0.36
				2013	\$0.18
				2012	\$0.31
				2010	\$0.03
				2009	\$0.34
				2008	\$2.14
				2007	\$0.05
				2006	\$1.61
				2003	\$1.93
				2001	\$0.55
				1999	\$0.40
				1994	\$4.36
				1993	\$5.21
				1992	\$5.41
				1991	\$4.97
		45-4076-27102	Interest Revenue	2021	\$100.80
				2020	\$62.33
				2019	\$79.38
				2018	\$188.65
				2017	\$8.54
				2016	(\$2.40)
				2015	(\$2.11)
				2014	\$0.31
				2013	\$0.18
				2012	\$0.34
				2011	\$0.01
				2010	\$0.04
				2009	\$0.46
				2008	\$3.23
				2007	\$0.08
				2006	\$2.76
				2003	\$3.97
				2001	\$1.25
				1994	\$13.37
				1993	\$16.53
				1992	\$17.76
				1991	\$16.82
		45-4076-27103	Refund Interest Revenue	2022	(\$181.25)
				Fund Total:	\$7,178.42





District Fund Year **Period Revenue** Account Description **District Total:** \$7,178.42 Totals by Year: 2022 (\$181.25) 2021 \$2,309.10 2020 \$452.71 2019 \$4,204.63 2018 \$273.33 2017 \$29.52 2016 (\$8.11) 2015 (\$6.47)2014 \$0.67 2013 \$0.36 2012 \$0.65 2011 \$0.01 2010 \$0.07 2009 \$0.80 2008 \$5.37 2007 \$0.13 2006 \$4.37 2003 \$5.90 2001 \$1.80

\$0.40

\$17.73

\$21.74

\$23.17

\$21.79

1999

1994

1993

1992

1991





District	Fund	Account	Description	Year	Period Revenue
PLEASA	NT HILL	SCHOOL DISTRICT 1			
	45-400°	1 PLEASANT HILL SCHOOL DISTRICT	1		
		45-4001-27101	Revenue	2021	\$6,113.01
				2020	\$1,053.48
				2019	\$10,722.70
				2018	\$238.41
				2017	\$57.07
				2016	(\$15.20)
				2015	(\$11.60)
				2014	\$0.94
				2013	\$0.47
				2012	\$0.79
				2011	\$0.01
				2010	\$0.08
				2009	\$0.86
				2008	\$5.06
				2007	\$0.12
				2006	\$4.34
				2003	\$4.74
				2001	\$1.29
				1999	\$0.90
				1994	\$9.29
				1993	\$9.94
				1992	\$10.91
				1991	\$8.58
		45-4001-27102	Interest Revenue	2021	\$279.12
				2020	\$168.16
				2019	\$206.31
				2018	\$531.05
				2017	\$23.26
				2016	(\$6.37)
				2015	(\$5.62)
				2014	\$0.82 \$0.46
				2013 2012	\$0.46 \$0.83
				2012	\$0.03 \$0.01
				2010	\$0.10
				2009	\$0.10 \$1.16
				2009	\$7.82
				2007	\$0.20
				2006	\$7.45
				2003	\$9.74
				2003	\$2.99
				1994	\$28.46
				1993	\$31.51
				1992	\$35.82
				1991	\$29.03
		45-4001-27103	Refund Interest Revenue	2022	(\$510.20)
				Fund Total:	\$19,058.30

LANE COUNTY



Fund Revenue Distribution For Period From 07-01-2022 To 07-31-2022

District Fund Account Description Year Period Revenue

District Total: \$19,058.30

District Total:		\$19,058.30
Totals by Year:	2022	(\$510.20)
	2021	\$6,392.13
	2020	\$1,221.64
	2019	\$10,929.01
	2018	\$769.46
	2017	\$80.33
	2016	(\$21.57)
	2015	(\$17.22)
	2014	\$1.76
	2013	\$0.93
	2012	\$1.62
	2011	\$0.02
	2010	\$0.18
	2009	\$2.02
	2008	\$12.88
	2007	\$0.32
	2006	\$11.79
	2003	\$14.48
	2001	\$4.28
	1999	\$0.90
	1994	\$37.75
	1993	\$41.45
	1992	\$46.73
	1991	\$37.61





District	Fund	Account	Description	Year	Period Revenue
SIUSLA	w scho	OL DISTRICT 97J			
	45-4097	SIUSLAW SCHOOL DISTRICT 97J			
		45-4097-27101	Revenue	2021	\$12,101.38
				2020	\$2,111.01
				2019	\$22,232.03
				2018	\$555.49
				2017	\$136.96
				2016	(\$36.74)
				2015	(\$28.25)
				2014	\$2.41
				2013	\$1.23
				2012	\$2.08
				2011	\$0.03
				2010	\$0.22
				2009	\$2.15
				2008	\$11.56
				2007	\$0.28
				2006	\$9.26
				2003	\$10.96
				2001	\$2.88
				1999	\$2.14
				1994 1993	\$24.31 \$27.18
				1992	\$27.16 \$25.78
				1992	\$17.86
		45-4097-27102	Interest Revenue	2021	\$552.50
		43-4097-27 102	interest Nevertue	2020	\$337.00
				2019	\$427.77
				2018	\$1,237.46
				2017	\$55.86
				2016	(\$15.43)
				2015	(\$13.67)
				2014	\$2.09
				2013	\$1.19
				2012	\$2.19
				2011	\$0.04
				2010	\$0.27
				2009	\$2.92
				2008	\$17.73
				2007	\$0.46
				2006	\$15.87
				2003	\$22.53
				2001	\$6.66
				1994	\$74.48
				1993	\$86.18
				1992	\$84.63
				1991	\$60.45
		45-4097-27103	Refund Interest Revenue	2022	(\$1,188.63)
				Fund Total:	\$38,982.76





District Fund Account Description Year Period Revenue

District Total: \$38,982.76

District	t Total:	\$38,982.76
Totals by Year:	2022	(\$1,188.63)
	2021	\$12,653.88
	2020	\$2,448.01
	2019	\$22,659.80
	2018	\$1,792.95
	2017	\$192.82
	2016	(\$52.17)
	2015	(\$41.92)
	2014	\$4.50
	2013	\$2.42
	2012	\$4.27
	2011	\$0.07
	2010	\$0.49
	2009	\$5.07
	2008	\$29.29
	2007	\$0.74
	2006	\$25.13
	2003	\$33.49
	2001	\$9.54
	1999	\$2.14
	1994	\$98.79
	1993	\$113.36
	1992	\$110.41
	1991	\$78.31





District Fu	ınd Account	Description	Year	Period Revenue
	NE SCHOOL DISTRICT 45J			
45	-4045 SOUTH LANE SCHOOL D	DISTRICT 45J		
	45-4045-27101	Revenue	2021	\$13,896.19
			2020	\$2,445.02
			2019	\$24,291.75
			2018	\$542.71
			2017	\$133.49
			2016	(\$37.39)
			2015	(\$25.88)
			2014	\$2.19
			2013	\$1.15
			2012	\$1.87
			2011	\$0.03
			2010	\$0.19
			2009	\$1.91
			2008	\$11.41
			2007	\$0.28
			2006	\$9.27
			2003	\$10.71
			2001	\$2.94
			1999	\$1.49
			1994	\$21.30
			1993	\$24.52
			1992	\$26.49
	45, 40.45, 074.00	Laterant Decreases	1991	\$21.95
	45-4045-27102	Interest Revenue	2021	\$634.46
			2020	\$390.32
			2019	\$467.40
			2018 2017	\$1,209.06 \$54.41
			2016	(\$15.70)
			2015	(\$13.70)
			2013	\$1.90
			2014	\$1.11
			2013	\$1.97
			2012	\$0.03
			2010	\$0.24
			2009	\$2.59
			2008	\$17.65
			2007	\$0.46
			2006	\$15.88
			2003	\$22.02
			2001	\$6.80
			1994	\$65.27
			1993	\$77.75
			1992	\$86.96
			1991	\$74.31
	45-4045-27103	Refund Interest Revenue	2022	(\$1,161.52)
			Fund Total:	\$43,324.45





District Fund Account Description Year Period Revenue

| District Total: \$43,324.45 |

District	Total:	\$43,324.45
Totals by Year:	2022	(\$1,161.52)
	2021	\$14,530.65
	2020	\$2,835.34
	2019	\$24,759.15
	2018	\$1,751.77
	2017	\$187.90
	2016	(\$53.09)
	2015	(\$38.39)
	2014	\$4.09
	2013	\$2.26
	2012	\$3.84
	2011	\$0.06
	2010	\$0.43
	2009	\$4.50
	2008	\$29.06
	2007	\$0.74
	2006	\$25.15
	2003	\$32.73
	2001	\$9.74
	1999	\$1.49
	1994	\$86.57
	1993	\$102.27
	1992	\$113.45
	1991	\$96.26





District	Fund	Account	Description	Year	Period Revenue
SPRING	FIELD S	CHOOL DISTRICT 19			
	45-4019	SPRINGFIELD SCHOOL DISTRICT 1	9		
		45-4019-27101	Revenue	2021	\$46,083.31
				2020	\$8,200.90
				2019	\$86,494.65
				2018	\$1,821.71
				2017	\$449.94
				2016	(\$121.21)
				2015	(\$92.48)
				2014	\$7.79
				2013	\$3.81
				2012	\$6.48
				2011	\$0.10
				2010	\$0.63
				2009	\$6.25
				2008	\$37.92
				2007	\$0.93
				2006	\$30.49
				2003	\$35.79
				2001	\$9.65
				1999	\$7.13
				1994	\$93.04
				1993	\$87.61
				1992	\$99.46
				1991	\$80.71
		45-4019-27102	Interest Revenue	2021	\$2,104.02
				2020	\$1,309.19
				2019	\$1,664.24
				2018	\$4,058.19
				2017	\$183.38
				2016	(\$50.91)
				2015	(\$44.75)
				2014	\$6.76
				2013	\$3.69
				2012	\$6.84
				2011	\$0.12
				2010	\$0.79
				2009	\$8.50
				2008	\$58.54
				2007	\$1.53
				2006	\$52.23
				2003	\$73.55
				2001	\$22.30
				1994	\$285.10
				1993	\$277.75
				1992	\$326.54
				1991	\$273.20
		45-4019-27103	Refund Interest Revenue	2022	(\$3,898.57)
				Fund Total:	\$150,066.84





District Fund Account Description Year Period Revenue

Distric	t Total:	\$150,066.84
Totals by Year:	2022	(\$3,898.57)
	2021	\$48,187.33
	2020	\$9,510.09
	2019	\$88,158.89
	2018	\$5,879.90
	2017	\$633.32
	2016	(\$172.12)
	2015	(\$137.23)
	2014	\$14.55
	2013	\$7.50
	2012	\$13.32
	2011	\$0.22
	2010	\$1.42
	2009	\$14.75
	2008	\$96.46
	2007	\$2.46
	2006	\$82.72
	2003	\$109.34
	2001	\$31.95
	1999	\$7.13
	1994	\$378.14
	1993	\$365.36
	1992	\$426.00
	1991	\$353.91



District	Fund	Account	Description	Year	Period Revenue
LANE C	OUNTY N	METROPOLITAN WW SER DISTICT			
	81-8101	LC METROPOLITAN WW SERVICE D	ISTRICT		
		81-8101-27101	Revenue	2001	\$0.26
				1999	\$0.72
				1994	\$8.94
				1993	\$8.50
				1992	\$6.75
				1991	\$11.15
		81-8101-27102	Interest Revenue	2001	\$0.40
				1994	\$17.60
				1993	\$17.32
				1992	\$14.23
				1991	\$24.24
				Fund Total:	\$110.11
			1	District Total:	\$110.11
			Totals by	Year: 2001	\$0.66
				1999	\$0.72
				1994	\$26.54
				1993	\$25.82
				1992	\$20.98
				1991	\$35.39

LANE

LANE COUNTY

District	Fund	Account	Description	Year	Period Revenue
LANE C	OUNTY I	MWWSDIL			
	81-810	LANE COUNTY MET	TRO WASTEWATER IN LIEU OF		
		81-8102-27101	Revenue	2001	\$0.02
				1999	\$0.05
		81-8102-27102	Interest Revenue	2001	\$0.03
				Fund Total:	\$0.10
				District Total:	\$0.10
				Totals by Year: 2001	\$0.05
				1999	\$0.05





District	Fund	Account	Description	Year	Period Revenue
PORT C	F SIUSL	AW			
	75-000	0 PORT OF SIUSLAW			
		75-0000-27101	Revenue	2021	\$450.77
				2020	\$79.00
				2019	\$834.37
				2018	\$17.57
				2017	\$4.31
				2016	(\$1.17)
				2015	(\$0.92)
				2014	\$0.07
				2013	\$0.04
				2012	\$0.06
				2010	\$0.01
				2009	\$0.06
				2008	\$0.40
				2007	\$0.01
				2006	\$0.31
				2003	\$0.36
				2001	\$0.09
				1999	\$0.06
				1994	\$0.58
				1993	\$0.53
				1992	\$0.47
				1991	\$0.31
		75-0000-27102	Interest Revenue	2021	\$13.22
				2020	\$8.09
				2019	\$10.33
				2018	\$25.14
				2017	\$1.16
				2016	(\$0.29)
				2015	(\$0.25)
				2014	\$0.05
				2013	\$0.02
				2012	\$0.05
				2010	\$0.01
				2009	\$0.06
				2008	\$0.39
				2007	\$0.01
				2006	\$0.35
				2003	\$0.47
				2001	\$0.14
				1994	\$1.14
				1993	\$1.08 \$1.00
				1992	\$1.00 \$0.68
		75-0000-27103	Refund Interest Revenue	1991 2022	\$0.68 (\$37.60)
				Fund Total:	\$1,412.54





 District
 Fund
 Account
 Description
 Year
 Period Revenue

 District Total:
 \$1,412.54

 Totals by Year:
 2022
 (\$37.60)

 2021
 \$463.99

 2020
 \$87.09

2019

2018

2017

2016

2015

2014

2013

2012

2010

2009

2008

2007

2006

2003

2001

1999

1994

1993

1992

1991

\$844.70

\$42.71

\$5.47

(\$1.46)

(\$1.17)

\$0.12

\$0.06

\$0.11

\$0.02

\$0.12

\$0.79

\$0.02

\$0.66

\$0.83

\$0.23

\$0.06

\$1.72

\$1.61

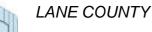
\$1.47

\$0.99





District	Fund	Account	Description	Year	Period Revenue
WESTE	RN LANE	AMBULANCE DISTRICT			
	65-0000	WESTERN LANE AMBULANCE DIST	RICT		
		65-0000-27101	Revenue	2021	\$2,178.22
				2020	\$381.42
				2019	\$4,025.31
				2018	\$84.71
				2017	\$20.72
				2016	(\$5.59)
				2015	(\$4.35)
				2014	\$0.37
				2013	\$0.19
				2012	\$0.31
				2010	\$0.02
				2009	\$0.23
				2008	\$1.40
				2007	\$0.02
				2006	\$0.81
				2003	\$0.70
				2001	\$0.18
				1999	\$0.13
				1994	\$1.24
				1993	\$1.11
				1992	\$1.00
				1991	\$0.57
		65-0000-27102	Interest Revenue	2021	\$63.88
				2020	\$39.09
				2019	\$49.85
				2018	\$121.22
				2017	\$5.53
				2016	(\$1.41)
				2015	(\$1.24)
				2014	\$0.22
				2013	\$0.12
				2012	\$0.21
				2010	\$0.02
				2009	\$0.20
				2008	\$1.26
				2007	\$0.03
				2006	\$0.90
				2003	\$0.93
				2001	\$0.27
				1994	\$2.44
				1993	\$2.27
				1992	\$2.10
				1991	\$1.24
		65-0000-27103	Refund Interest Revenue	2022	(\$181.27)
				Fund Total:	\$6,796.58





District Fund Year **Period Revenue** Account Description **District Total:** \$6,796.58 Totals by Year: 2022 (\$181.27) 2021 \$2,242.10 2020 \$420.51 2019 \$4,075.16 2018 \$205.93 2017 \$26.25 2016 (\$7.00) 2015 (\$5.59) 2014 \$0.59 2013 \$0.31 2012 \$0.52 2010 \$0.04 2009 \$0.43

2008

2007

2006

2003

2001

1999

1994

1993

1992

1991

\$2.66

\$0.05

\$1.71

\$1.63

\$0.45

\$0.13

\$3.68

\$3.38

\$3.10

\$1.81



A NEW YORK

District	Fund	Account	Description		Year	Period Revenue
DEARBO	ORN ISLA	AND WATER CONTROL DISTRICT				
	68-9010	DEARBORN ISLAND WATER CONTR	ROL DISTRICT			
		68-9010-27101	Revenue		2020	\$1.15
					2019	\$12.72
					2018	\$0.27
					2017	\$0.07
					2016	(\$0.03)
					2015	(\$0.02)
		68-9010-27102	Interest Revenue		2020	\$0.08
					2019	\$0.16
					2018	\$0.39
					2017	\$0.01
					2016	(\$0.02)
					2015	(\$0.02)
		68-9010-27103	Refund Interest Revenue		2022	(\$0.60)
				Fund	Total:	\$14.16
				District	Total:	\$14.16
				Totals by Year:	2022	(\$0.60)
					2020	\$1.23
					2019	\$12.88
					2018	\$0.66
					2017	\$0.08
					2016	(\$0.05)
					2015	(\$0.04)



LAND SELECTION OF THE PARTY OF

OMESSION			rom 07-01-2022 To 07-31-2022			
District	Fund	Account	Description		Year	Period Revenue
DEXTER	SANITA	RY DISTRICT				
	74-0000	DEXTER SANITARY DISTRICT				
		74-0000-27101	Revenue		2021	\$17.85
					2020	\$3.03
					2019	\$34.71
					2018	\$0.59
					2015	(\$0.03)
					2008	\$0.01
					2006	\$0.01
					1994	\$0.01
					1993	\$0.01
					1992	\$0.01
					1991	\$0.01
		74-0000-27102	Interest Revenue		2021	\$0.52
					2020	\$0.31
					2019	\$0.43
					2018	\$0.91
					2015	(\$0.02)
					2008	\$0.02
					2006	\$0.01
					1994	\$0.02
					1993	\$0.02
					1992	\$0.03
			56.44.		1991	\$0.01
		74-0000-27103	Refund Interest Revenue		2022	(\$1.36)
				Fund	d Total:	\$57.11
				Distric	t Total:	\$57.11
				Totals by Year:	2022	(\$1.36)
					2021	\$18.37
					2020	\$3.34
					2019	\$35.14
					2018	\$1.50
					2015	(\$0.05)
					2008	\$0.03
					2006	\$0.02
					1994	\$0.03
					1993	\$0.03
					1992	\$0.04
					1991	\$0.02
					1991	φυ.υ2



District	Fund	Account	Description		Year	Period Revenue
FERTILE	DISTRIC	CT IMPROVEMENT				
	68-6830	FERTILE DISTRICT IMPROVEMENT				
		68-6830-27101	Revenue		2021	\$1.98
					2020	\$0.37
					2019	\$4.05
					2018	\$0.08
					2017	\$0.02
					2016	(\$0.01)
					2015	(\$0.01)
		68-6830-27102	Interest Revenue		2021	\$0.02
					2019	\$0.03
					2018	\$0.10
					1992	\$0.01
					1991	\$0.01
		68-6830-27103	Refund Interest Revenue		2022	(\$0.19)
				Fund	Total:	\$6.46
				District	Total:	\$6.46
			Т	otals by Year:	2022	(\$0.19)
					2021	\$2.00
					2020	\$0.37
					2019	\$4.08
					2018	\$0.18
					2017	\$0.02
					2016	(\$0.01)
					2015	(\$0.01)
					1992	\$0.01
						\$3.01

\$0.01

1991





District	Fund	Account	Description	Year	Period Revenue
M S PAF	RK COM	MUNITY RELATIONS PROGR	АМ		
	57-0000	M S PARK COMMUNITY I	RELATIONS FEE		
		57-0000-27101	Revenue	2021	\$61.28
				2020	\$10.84
				2019	\$117.19
				2018	\$2.58
				2017	\$0.63
				2016	(\$0.18)
				2015	(\$0.15)
				2014	\$0.01
				2013	\$0.01
				2012	\$0.01
				2009	\$0.01
				2008	\$0.09
				2006	\$0.08
				2003	\$0.12
				2001	\$0.03
				1999	\$0.01
				1994	\$0.14
				1993	\$0.13
				1992	\$0.13
				1991	\$0.09
		57-0000-27102	Interest Revenue	2021	\$1.77
				2020	\$1.11
				2019	\$1.45
				2018	\$3.76
				2017	\$0.18
				2016	(\$0.05)
				2015	(\$0.04)
				2012	\$0.01
				2009	\$0.01
				2008	\$0.09
				2006	\$0.09
				2003	\$0.15
				2001	\$0.05
				1994	\$0.28
				1993	\$0.27
				1992	\$0.27
				1991	\$0.19
		57-0000-27103	Refund Interest Revenue	2022	(\$5.59)
				Fund Total:	\$197.05





District Fund Description Year **Period Revenue** Account **District Total:** \$197.05 Totals by Year: 2022 (\$5.59) 2021 \$63.05 2020 \$11.95 2019 \$118.64 2018 \$6.34 2017 \$0.81 2016 (\$0.23) 2015 (\$0.19)2014 \$0.01 2013 \$0.01 2012 \$0.02 2009 \$0.02 2008 \$0.18 2006 \$0.17 2003 \$0.27 2001 \$0.08 1999 \$0.01 \$0.42 1994

\$0.40

\$0.40

\$0.28

1993

1992

1991

LANE COUNTY



Fund Revenue Distribution For Period

From 07-01-2022 To 07-31-2022

District	Fund	Account	Description	Year	Period Revenue			
UPPER	UPPER WILLAMETTE SOIL & WATER							
	68-6885	UPPER WILLAMETTE SOIL & WATER	र					
		68-6885-27101	Revenue	2021	\$2,984.58			
		68-6885-27102	Interest Revenue	2021	\$87.53			
		68-6885-27103	Refund Interest Revenue	2022	(\$0.34)			
				Fund Total:	\$3,071.77			
				District Total:	\$3,071.77			
				Totals by Year: 2022	(\$0.34)			
				2021	\$3,072.11			





District	Fund	Account	Description	Year	Period Revenue
COBUR	G URBAI	N RENEWAL DISTRICT			
	50-500	6 COBURG URBAN RE	NEWAL AGENCY		
		50-5006-27101	Revenue	2021	\$484.10
				2020	\$93.53
				2019	\$1,003.37
				2018	\$21.78
				2017	\$5.21
				2016	(\$1.39)
				2015	(\$0.78)
				2014	\$0.09
				2013	\$0.03
				2012	\$0.08
				2010	\$0.01
				2009	\$0.09
				2008	\$0.60
				2007	\$0.01
				2006	\$0.45
				2003	\$0.60
		50-5006-27102	Interest Revenue	2021	\$14.19
				2020	\$9.60
				2019	\$12.44
				2018	\$31.17
				2017	\$1.38
				2016	(\$0.34)
				2015	(\$0.22)
				2014	\$0.06
				2013	\$0.02
				2012	\$0.05
				2010	\$0.01
				2009	\$0.08
				2008	\$0.60
				2007	\$0.02
				2006	\$0.50
				2003	\$0.79
		50-5006-27103	Refund Interest Revenue	2022	(\$46.61)
				Fund Total:	\$1,631.52

LANE COUNTY

Fund Revenue Distribution For Period From 07-01-2022 To 07-31-2022

Description District Fund Year **Period Revenue** Account **District Total:** \$1,631.52 Totals by Year: 2022 (\$46.61) 2021 \$498.29 2020 \$103.13 2019 \$1,015.81 2018 \$52.95 2017 \$6.59 2016 (\$1.73) 2015 (\$1.00) 2014 \$0.15 2013 \$0.05 2012 \$0.13 2010 \$0.02 2009 \$0.17 2008 \$1.20 2007 \$0.03

2006

2003

\$0.95

\$1.39



District	Fund	Account	Description		Year	Period Revenue			
COTTAC	COTTAGE GROVE URBAN RENEWAL								
	50-5011	COTTAGE GROVE URBAN RENEWA	AL .						
		50-5011-27101	Revenue		2003	\$1.10			
					2001	\$0.29			
					1999	\$0.16			
		50-5011-27102	Interest Revenue		2003	\$1.45			
					2001	\$0.44			
				Fund	Total:	\$3.44			
				District	Total:	\$3.44			
			•	Totals by Year:	2003	\$2.55			
					2001	\$0.73			
					1999	\$0.16			

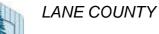
LANE COUNTY

District F	Fund	Account	Description	Year	Period Revenue
CRESWEL	LL URB	AN RENEWAL DISTRICT			
5	50-5160	CRESWELL URBAN RENEWAL			
		50-5160-27101	Revenue	2021	\$41.19
				2020	\$4.28
		50-5160-27102	Interest Revenue	2021	\$1.20
				2020	\$0.45
				Fund Total:	\$47.12
				District Total:	\$47.12
				Totals by Year: 2021	\$42.39
				2020	\$4.73





District	Fund	Account	Description	Year	Period Revenue
EUGENI	E URBAN	RENEWAL DOWNTOWN			
	50-503	1 EUGENE URBAN RENEWAL DOWNT	TOWN		
		50-5031-27101	Revenue	2021	\$3,329.85
				2020	\$599.03
				2019	\$6,255.84
				2018	\$140.00
				2017	\$30.88
				2016	(\$8.57)
				2015	(\$6.48)
				2014	\$0.54
				2013	\$0.28
				2012	\$0.45
				2011	\$0.01
				2010	\$0.05
				2009	\$0.45
				2008	\$2.99
				2007	\$0.08
				2006	\$2.59
				2003	\$3.88
				2001	\$1.07 \$0.72
				1999 1994	\$0.72 \$8.84
				1994	\$8.18
				1993	\$8.31
				1991	\$6.19
		50-5031-27102	Interest Revenue	2021	\$97.69
		30 3031-27 102	interest revenue	2020	\$61.44
				2019	\$77.47
				2018	\$200.33
				2017	\$8.26
				2016	(\$2.15)
				2015	(\$1.85)
				2014	\$0.32
				2013	\$0.17
				2012	\$0.31
				2011	\$0.01
				2010	\$0.04
				2009	\$0.40
				2008	\$3.03
				2007	\$0.08
				2006	\$2.84
				2003	\$5.13
				2001	\$1.59
				1994	\$17.41
				1993	\$16.65
				1992	\$17.53
				1991	\$13.47
		50-5031-27103	Refund Interest Revenue	2022	(\$299.56)
				Fund Total:	\$10,605.79



District	Fund	Account	Description	Year	Period Revenue
				District Total:	\$10,605.79
				Totals by Year: 2022	(\$299.56)
				2021	\$3,427.54
				2020	\$660.47
				2019	\$6,333.31
				2018	\$340.33
				2017	\$39.14
				2016	(\$10.72)
				2015	(\$8.33)
				2014	\$0.86
				2013	\$0.45
				2012	\$0.76
				2011	\$0.02
				2010	\$0.09
				2009	\$0.85
				2008	\$6.02
				2007	\$0.16
				2006	\$5.43
				2003	\$9.01
				2001	\$2.66
				1999	\$0.72
				1994	\$26.25
				1993	\$24.83

\$25.84

\$19.66

1992

1991





District	Fund	Account	Description	Year	Period Revenue
EUGEN	E URBAN	RENEWAL RIVERFRONT			
	50-503	3 EUGENE URBAN RENEW	AL RIVERFRONT		
		50-5033-27101	Revenue	2021	\$3,960.26
				2020	\$711.97
				2019	\$6,786.45
				2018	\$129.84
				2017	\$31.58
				2016	(\$7.97)
				2015	(\$4.89)
				2014	\$0.35
				2013	\$0.18
				2012	\$0.24
				2010	\$0.02
				2009	\$0.20
				2008	\$1.10
				2007	\$0.03
				2006	\$0.86
				2003	\$0.92
				2001	\$0.31
				1999	\$0.21
				1994	\$2.28
				1993	\$1.43
				1992	\$0.46
				1991	\$0.35
		50-5033-27102	Interest Revenue	2021	\$116.17
				2020	\$73.03
				2019	\$84.06
				2018	\$185.83
				2017	\$8.45
				2016	(\$1.99)
				2015	(\$1.38)
				2014	\$0.20
				2013	\$0.11
				2012	\$0.16
				2010	\$0.02
				2009	\$0.17
				2008	\$1.08
				2007	\$0.03
				2006	\$0.94
				2003	\$1.22
				2001	\$0.47
				1994	\$4.50
				1993	\$2.91
				1992	\$0.98
				1991	\$0.75
		50-5033-27103	Refund Interest Revenue	2022	(\$277.95)
				Fund Total:	\$11,815.94






District Fund Account Description Year Period Revenue

Distric	t Total:	\$11,815.94
Totals by Year:	2022	(\$277.95)
	2021	\$4,076.43
	2020	\$785.00
	2019	\$6,870.51
	2018	\$315.67
	2017	\$40.03
	2016	(\$9.96)
	2015	(\$6.27)
	2014	\$0.55
	2013	\$0.29
	2012	\$0.40
	2010	\$0.04
	2009	\$0.37
	2008	\$2.18
	2007	\$0.06
	2006	\$1.80
	2003	\$2.14
	2001	\$0.78
	1999	\$0.21
	1994	\$6.78
	1993	\$4.34
	1992	\$1.44
	1991	\$1.10





District Fund	Account	Description	Year	Period Revenue
SPRINGFIELD	ECONOMIC DEVELOPMENT A	GENCY		
50-50	56 SPRINGFIELD DOWNTOV	VN URBAN RENEWAL		
	50-5056-27101	Revenue	2021	\$1,108.45
			2020	\$195.53
			2019	\$1,980.72
			2018	\$42.25
			2017	\$7.41
			2016	(\$1.53)
			2015	(\$1.08)
			2014	\$0.11
			2013	\$0.04
			2012	\$0.04
			2009	\$0.06
			2008	\$0.24
	50-5056-27102	Interest Revenue	2021	\$32.54
			2020	\$20.06
			2019	\$24.50
			2018	\$60.48
			2017	\$1.97
			2016	(\$0.38)
			2015	(\$0.31)
			2014	\$0.07
			2013	\$0.02
			2012	\$0.03
			2009	\$0.05
			2008	\$0.15
	50-5056-27103	Refund Interest Revenue	2022	(\$90.46)
			Fund Total:	\$3,380.96
50-50				
	50-5057-27101	Revenue	2021	\$1,529.77
			2020	\$247.59
			2019	\$2,528.40
			2018	\$56.67
			2017	\$12.63
			2016	(\$3.56)
			2015	(\$2.70)
			2014	\$0.23
			2013	\$0.10
			2012	\$0.18
			2010	\$0.01
			2009	\$0.08
			2008 2007	\$0.57
				\$0.01
	EO EOEZ 27102	Interest Devenue	2006	\$0.29
	50-5057-27102	Interest Revenue	2021 2020	\$44.88 \$25.37
			2020	\$25.37 \$31.30
			2018 2017	\$81.06 \$3.36
			2017	
				(\$0.89) (\$0.77)
			2015	(\$0.77) \$0.13
			2014 2013	\$0.13 \$0.07
			2013	φυ.υ/





Fund Revenue Distribution For Period

From 07-01-2022 To 07-31-2022

District Fund	Account	Description	Year	Period Revenue
	50-5057-27102	Interest Revenue	2012	\$0.12
			2010	\$0.01
			2009	\$0.07
			2008	\$0.58
			2007	\$0.02
			2006	\$0.32
	50-5057-27103	Refund Interest Revenue	2022	(\$121.22)
			Fund Total:	\$4,434.68
			District Total:	\$7,815.64
			Totals by Year: 2022	(\$211.68)
			2021	\$2,715.64
			2020	\$488.55
			2019	\$4,564.92
			2018	\$240.46
			2017	\$25.37
			2016	(\$6.36)
			2015	(\$4.86)
			2014	\$0.54
			2013	\$0.23
			2012	\$0.37
			2010	\$0.02
			2009	\$0.26
			2008	\$1.54
			2007	\$0.03
			2006	\$0.61





District	Fund	Account	Description	Year	Period Revenue
URBAN	RENEWA	AL AGENCY OF CITY OF FLORENCE			
	50-5043	FLORENCE URBAN RENEWAL			
		50-5043-27101	Revenue	2021	\$782.88
				2020	\$131.13
				2019	\$1,368.06
				2018	\$28.55
				2017	\$6.21
				2016	(\$1.43)
				2015	(\$1.05)
				2014	\$0.09
				2013	\$0.04
				2012	\$0.06
				2010	\$0.01
				2009	\$0.06
			5	2008	\$0.30
		50-5043-27102	Interest Revenue	2021	\$22.96
				2020	\$13.47
				2019	\$16.91
				2018	\$40.84
				2017	\$1.66
				2016	(\$0.36)
				2015	(\$0.30)
				2014 2013	\$0.06 \$0.03
				2013	\$0.03 \$0.04
				2012	\$0.04 \$0.01
				2009	\$0.06
				2009	\$0.00 \$0.25
		50-5043-27103	Refund Interest Revenue	2022	(\$61.10)
		00 00 10 21 100	residing interest revenue	Fund Total:	\$2,349.44
				_	
				District Total:	\$2,349.44
				Totals by Year: 2022	(\$61.10)
				2021	\$805.84
				2020	\$144.60
				2019	\$1,384.97
				2018	\$69.39
				2017	\$7.87
				2016	(\$1.79)
				2015	(\$1.35)
				2014	\$0.15
				2013	\$0.07
				2012	\$0.10
				2010	\$0.02
				2009	\$0.02
				2009	
				2008	\$0.55





District I	Fund	Account	Description	Year	Period Revenue
VENETA L	JRBAN	RENEWAL AGENCY			
į	50-506 1	I VENETA URBAN RENEWAL	_ AGENCY		
		50-5061-27101	Revenue	2021	\$1,136.32
				2020	\$185.11
				2019	\$1,938.10
				2018	\$39.89
				2017	\$9.52
				2016	(\$2.61)
				2015	(\$2.14)
				2014	\$0.18
				2013	\$0.09
				2012	\$0.16
				2010	\$0.02
				2009	\$0.17
				2008	\$0.99
				2007	\$0.02
				2006	\$0.72
				2003	\$0.85
				2001	\$0.21
				1999	\$0.14
				1994	\$0.24
				1993	\$0.24
				1992	\$0.69
				1991	\$0.57
		50-5061-27102	Interest Revenue	2021	\$33.36
				2020	\$18.98
				2019	\$24.02
				2018	\$57.10
				2017	\$2.53
				2016	(\$0.65)
				2015	(\$0.62)
				2014	\$0.12
				2013	\$0.06
				2012	\$0.11
				2010	\$0.01
				2009	\$0.15
				2008	\$0.96
				2007	\$0.02
				2006	\$0.80
				2003	\$1.13
				2001	\$0.31
				1994	\$0.48
				1993	\$0.49
				1992	\$1.45
				1991	\$1.24
		50-5061-27103	Refund Interest Revenue	2022	(\$85.41)
				Fund Total:	\$3,366.12





District Fund Year **Period Revenue** Account Description **District Total:** \$3,366.12 Totals by Year: 2022 (\$85.41) 2021 \$1,169.68 2020 \$204.09 2019 \$1,962.12 2018 \$96.99 2017 \$12.05 2016 (\$3.26) 2015 (\$2.76)2014 \$0.30 2013 \$0.15 2012 \$0.27 2010 \$0.03 2009 \$0.32

2008

2007

2006

2003

2001

1999

1994

1993

1992

1991

\$1.95

\$0.04

\$1.52

\$1.98

\$0.52


\$0.14

\$0.72

\$0.73

\$2.14

\$1.81






District	Fund	Account	Description	Year	Period Revenue
CRESW	ELL WAT	ER CONTROL DISTRICT			
	67-6707	CRESWELL WATER CONTROL DIST	RICT		
		67-6707-27101	Revenue	2021	\$6.82
				2020	\$0.84
				2019	\$9.13
				2018	\$0.05
				2017	\$0.01
				2016	(\$0.01)
				2015	(\$0.01)
		67-6707-27102	Interest Revenue	2021	\$0.17
				2020	\$0.08
				2019	\$0.07
				2018	\$0.06
				1994	\$0.01
				1993	\$0.01
		67-6707-27103	Refund Interest Revenue	2022	(\$0.11)
			Fu	ind Total:	\$17.12
			Distr	rict Total:	\$17.12
			Totals by Year	r: 2022	(\$0.11)
				2021	\$6.99
				2020	\$0.92
				2019	\$9.20
				2018	\$0.11
				2017	\$0.01
				2016	(\$0.01)
				2015	(\$0.01)
				1994	\$0.01
					• • •


\$0.01

1993






District	Fund	Account	Description		Year	Period Revenue
JUNCTIO	ON CITY	WATER CONTROL-SPE	ECIAL			
	68-6836	5 JUNCTION CITY WA	ATER CONTROL - SPECIAL DISTRICT			
		68-6836-27101	Revenue		2021	\$46.00
					2020	\$8.33
					2019	\$91.55
					2018	\$2.06
					2017	\$0.51
					2016	(\$0.14)
					2015	(\$0.12)
					2009	\$0.01
					2008	\$0.04
					2006	\$0.04
					2003	\$0.08
					2001	\$0.02
					1999	\$0.02
		68-6836-27102	Interest Revenue		2021	\$1.35
					2020	\$0.85
					2019	\$1.13
					2018	\$3.00
					2017	\$0.14
					2016	(\$0.03)
					2015	(\$0.03)
					2009 2008	\$0.01 \$0.04
					2006	\$0.04 \$0.04
					2003	\$0.04
					2003	\$0.03
		68-6836-27103	Refund Interest Revenue		2022	(\$4.52)
		00-0030-27 103	ixelulia ilitelest ixevellae		_	
				Fund	Total:	\$150.51
				District	Total:	\$150.51
				Totals by Year:	2022	(\$4.52)
					2021	\$47.35
					2020	\$9.18
					2019	\$92.68
					2018	\$5.06
					2017	\$0.65
					2016	(\$0.17)
					2015	(\$0.15)
					2009	\$0.02
					2009	\$0.02
					2006	\$0.08
					2003	\$0.18
					2001	\$0.05
					1999	\$0.02





OMEGON			From 07-01-2022 To 07-31-2022		
District	Fund	Account	Description	Year	Period Revenue
RIVER R	ROAD WA	TER CONTROL SU	JBDISTRICT 1		
	68-6845		ATER CONTROL SUBDISTRICT 1		
		68-6845-27101	Revenue	2021	\$18.58
				2020	\$3.30
				2019	\$34.62
				2018	\$0.69
				2017	\$0.18
				2016	(\$0.06)
				2015	(\$0.05)
				2008	\$0.01
				2006	\$0.01 \$0.04
				2003	\$0.01
				1994	\$0.02
				1993	\$0.02 \$0.02
				1992	
		68-6845-27102	Interest Revenue	1991 2021	\$0.01 \$0.54
		00-0043-27 102	interest Revenue	2020	\$0.34 \$0.34
				2019	\$0.34 \$0.43
				2019	\$0.43 \$1.04
				2017	\$0.04
				2016	(\$0.02)
				2015	(\$0.01)
				2008	\$0.02
				2006	\$0.01
				2003	\$0.02
				2001	\$0.01
				1994	\$0.05
				1993	\$0.05
				1992	\$0.04
				1991	\$0.03
		68-6845-27103	Refund Interest Revenue	2022	(\$1.57)
				Fund Total:	\$58.38
				District Total:	\$58.38
				Totals by Year: 2022	(\$1.57)
				2021	\$19.12
				2020	\$3.64
				2019	\$35.05
				2018	\$1.73
				2017	\$0.22
				2016	(\$0.08)
				2015	(\$0.06)
				2008	\$0.03
				2006	\$0.03
				2008	\$0.02
					\$0.03
				2001	
				1994	\$0.07
				1993	\$0.07
				1992	\$0.06
				1991	\$0.04





District Fun	d Account	Description	Year	Period Revenue
BLUE RIVER	WATER DISTRICT			
67-6	6705 BLUE RIVER WATER DISTRICT			
	67-6705-27101	Revenue	2021	\$21.61
			2020	\$5.38
			2019	\$57.46
			2018	\$1.22
			2017	\$0.28
			2016	(\$0.08)
			2015	(\$0.06)
			2008	\$0.03
			2006	\$0.02
			2003	\$0.02
			2001	\$0.01
			1994	\$0.05
			1993	\$0.04
			1992	\$0.04
		_	1991	\$0.03
	67-6705-27102	Interest Revenue	2021	\$0.64
			2020	\$0.55
			2019	\$0.71
			2018	\$1.82
			2017	\$0.07
			2016	(\$0.01)
			2015	(\$0.01)
			2008	\$0.03
			2006	\$0.02
			2003	\$0.03
			2001	\$0.01
			1994	\$0.09
			1993 1992	\$0.09
			1992	\$0.09 \$0.07
	67-6705-27103	Refund Interest Revenue	2022	
	07-0705-27103	Refulid iliterest Revenue	-	(\$2.70)
			Fund Total:	\$87.55
			District Total:	\$87.55
			Totals by Year: 2022	(\$2.70)
			2021	\$22.25
			2020	\$5.93
			2019	\$58.17
			2018	\$3.04
			2017	\$0.35
			2016	(\$0.09)
			2015	(\$0.07)
			2008	\$0.06
			2006	\$0.04
			2003	\$0.05
			2001	\$0.02
			1994	\$0.02
			1993	\$0.13 \$0.13
			1992	\$0.13
			1991	\$0.10





District Fund	Account	Description	Year	Period Revenue
GLENWOOD WA	ATER DISTRICT			
67-6710	0 GLENWOOD WATER DISTRICT			
	67-6710-27101	Revenue	2021	\$230.90
			2020	\$42.21
			2019	\$459.53
			2018	\$10.09
			2017	\$2.57
			2016	(\$0.71)
			2015	(\$0.57)
			2014	\$0.05
			2013	\$0.03
			2012	\$0.05
			2009	\$0.05
			2008	\$0.31
			2007	\$0.01
			2006	\$0.28
			2003	\$0.31
			2001	\$0.12
			1999	\$0.10
			1994	\$0.76
			1993	\$0.69
			1992	\$0.62
		<u>-</u>	1991	\$0.43
	67-6710-27102	Interest Revenue	2021	\$6.76
			2020	\$4.35
			2019	\$5.71
			2018	\$14.45
			2017	\$0.67
			2016	(\$0.17)
			2015	(\$0.18)
			2014	\$0.02
			2013	\$0.02
			2012	\$0.04
			2009 2008	\$0.04 \$0.31
				\$0.31 \$0.01
			2007 2006	\$0.32
			2008	\$0.32 \$0.41
			2003	\$0.41
			1994	\$1.50
			1993	\$1.40
			1992	\$1.30
			1991	\$0.95
	67-6710-27103	Refund Interest Revenue	2022	(\$21.63)
			Fund Total:	\$764.29

LANE COUNTY



Fund Revenue Distribution For Period From 07-01-2022 To 07-31-2022

District Fund Description Year **Period Revenue** Account **District Total:** \$764.29 Totals by Year: 2022 (\$21.63) 2021 \$237.66 2020 \$46.56 2019 \$465.24 2018 \$24.54 2017 \$3.24 2016 (\$0.88)2015 (\$0.75)2014 \$0.07 2013 \$0.05 2012 \$0.09 2009 \$0.09 2008 \$0.62 2007 \$0.02 2006 \$0.60 2003 \$0.72 2001 \$0.30 1999 \$0.10 1994 \$2.26

\$2.09

\$1.92

\$1.38

1993

1992

1991






District	Fund	Account	Description		Year	Period Revenue
HECETA	WATER	PUD				
	67-671	5 HECETA WATER PUD				
		67-6715-27101	Revenue		2015	(\$0.28)
					2014	\$0.03
					2013	\$0.01
					2012	\$0.02
					2009	\$0.02
					2008	\$0.14
					2006	\$0.12
					2003	\$0.17
					2001	\$0.06
					1999	\$0.04
					1994	\$0.43
					1993	\$0.47
					1992	\$0.48
					1991	\$0.35
		67-6715-27102	Interest Revenue		2015	(\$0.07)
					2014	\$0.01
					2013	\$0.01
					2012	\$0.01
					2009	\$0.02
					2008	\$0.14
					2006	\$0.13
					2003	\$0.23
					2001	\$0.09
					1994	\$0.85
					1993	\$0.95
					1992	\$1.00
					1991	\$0.76
				Fund	d Total:	\$6.19
				Distric	t Total:	\$6.19
				Totals by Year:	2015	(\$0.35)
					2014	\$0.04
					2013	\$0.02
					2012	\$0.03
					2009	\$0.04
					2008	\$0.28
					2006	\$0.25
					2003	\$0.40
					2001	\$0.15
					1999	\$0.04
					1994	\$1.28
					1993	\$1.42
					1992	\$1.48
					1991	\$1.11





District	Fund	Account	Description	Year	Period Revenue
JUNCTI	ON CITY	WATER CONTROL DISTRICT			
	68-683	5 JUNCTION CITY WATER CONTROL	L DISTRICT		
		68-6835-27101	Revenue	2021	\$391.93
				2020	\$68.64
				2019	\$738.84
				2018	\$15.18
				2017	\$3.67
				2016	(\$0.94)
				2015	(\$0.74)
				2014	\$0.05
				2013	\$0.03
				2012	\$0.05
				2010	\$0.01
				2009	\$0.05
				2008	\$0.31
				2007	\$0.01
				2006	\$0.26
				2003	\$0.35
				2001	\$0.10
				1999	\$0.07
				1994	\$0.72
				1993	\$0.69
				1992	\$0.69
				1991	\$0.48
		68-6835-27102	Interest Revenue	2021	\$11.50
				2020	\$7.04
				2019	\$9.14
				2018	\$21.69
				2017	\$0.99
				2016	(\$0.24)
				2015	(\$0.20)
				2014	\$0.03
				2013	\$0.02
				2012	\$0.04
				2009	\$0.04
				2008	\$0.31
				2007	\$0.01
				2006	\$0.29
				2003	\$0.47
				2001	\$0.15
				1994	\$1.41
				1993	\$1.40
				1992	\$1.46
			5 5	1991	\$1.05
		68-6835-27103	Refund Interest Revenue	2022	(\$32.44)
				Fund Total:	\$1,244.61



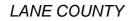


 District
 Fund
 Account
 Description
 Year
 Period Revenue

 District Total:
 \$1,244.61

 Totals by Year:
 2022
 (\$32.44)

Distric	t Total:	\$1,244.61
Totals by Year:	2022	(\$32.44)
	2021	\$403.43
	2020	\$75.68
	2019	\$747.98
	2018	\$36.87
	2017	\$4.66
	2016	(\$1.18)
	2015	(\$0.94)
	2014	\$0.08
	2013	\$0.05
	2012	\$0.09
	2010	\$0.01
	2009	\$0.09
	2008	\$0.62
	2007	\$0.02
	2006	\$0.55
	2003	\$0.82
	2001	\$0.25
	1999	\$0.07
	1994	\$2.13
	1993	\$2.09
	1992	\$2.15
	1991	\$1.53





### MARCOLA WATER DISTRICT 67-6725-27101 **Revenue**	District	Fund	Account	Description	Year	Period Revenue
67-6725-27101 Revenue 2021 \$17.35 2020 \$3.03 2019 \$32.00 2018 \$0.63 2017 \$0.16 2016 (\$0.00) 2016 (\$0.00) 2016 (\$0.00) 2006 \$0.01 2006 \$0.02 2009 \$0.02 1991 \$0.02 2019 \$0.02 2019 \$0.02 2019 \$0.02 2016 \$0.02 2016 \$0.02 2016 \$0.02 2016 \$0.02 2016 \$0.00 2006 \$0.01 2007 \$0.02 2015 \$1.02 2015 \$1.02 2016 \$1.02 2017 \$1.03 2019 \$1.03 201	MARCO	LA WATE	ER DISTRICT			
\$2,000 \$32,00 \$2019 \$32,00 \$2019 \$32,00 \$2019 \$32,00 \$2019 \$32,00 \$2019 \$32,00 \$2016 \$30,001 \$2016 \$30,001 \$2016 \$30,001 \$2015 \$30,002 \$2015 \$30,002 \$2015 \$30,002 \$2015 \$30,002 \$30,001 \$2006 \$30,001 \$2006 \$30,001 \$1994 \$30,002 \$1992 \$30,002 \$1992 \$30,002 \$30,001 \$30,001 \$30,002 \$30,001 \$30,002 \$30,001 \$30,002 \$30,001 \$30,002		67-6725	MARCOLA WATER DISTRICT			
\$20.00 \$3			67-6725-27101	Revenue	2021	\$17.35
2018 \$0.63 2017 \$0.16 (\$0.05) 2016 (\$0.05) 2008 \$0.01 2008 \$0.01 2009 \$0.01 2009 \$0.01 1994 \$0.03 1993 \$0.02 1992 \$0.02 \$0.03 \$0.01 1994 \$0.03 1993 \$0.02 1992 \$0.02 \$0.03 \$0.01 1994 \$0.03 1993 \$0.02 \$0.02 \$0.03 1993 \$0.02 \$0.02 \$0.03					2020	
2017 \$0.16					2019	
2016 (\$0.05) 2015 (\$0.03) 2008 \$0.01 2006 \$0.01 2003 \$0.01 1994 \$0.03 1993 \$0.02 1992 \$0.02 1991 \$0.02 67-6725-27102 Interest Revenue 2021 \$0.31 2016 (\$0.02) 2017 \$0.03 2018 \$0.95 2017 \$0.03 2016 (\$0.02) 2015 (\$0.02) 2015 (\$0.02) 2015 (\$0.02) 2016 \$0.01 2006 \$0.02 2007 \$0.01 2008 \$0.02 2008 \$0.03 2008 \$						
2015 (\$0.03)						
\$0.01 2008 \$0.01 2003 \$0.01 2003 \$0.01 2003 \$0.01 2004 \$0.03 2005 \$0.02 2006 \$0.02 2007 \$0.03 2008 \$0.02 2009 \$0.03 2019 \$0.39 2018 \$0.96 2017 \$0.03 2016 \$0.02 2015 \$0.02 2016 \$0.02 2016 \$0.02 2016 \$0.02 2016 \$0.02 2016 \$0.02 2016 \$0.02 2016 \$0.02 2016 \$0.02 2016 \$0.02 2016 \$0.02 2016 \$0.02 2016 \$0.02 2016 \$0.02 2016 \$0.02 2016 \$0.05 2008 \$0.01 2006 \$0.01 2006 \$0.01 2006 \$0.01 2007 \$0.03 2008 \$0.05 2009 \$0.05 2009 \$0.05 2009 \$0.05 2009 \$0.05 2009 \$0.05 2009 \$0.05 2009 \$0.05 2009 \$0.05 2009 \$0.05 2009 \$0.05 2009 \$0.05 2009 \$0.05 2009 \$0.05 2017 \$0.19 2016 \$0.07 2015 \$0.05 2008 \$0.02 2008 \$0.02 2008 \$0.02 2009 \$0.02 2009 \$0.00 2001 \$0.00 2001 \$0.00 2001 \$0.00 2003 \$0.00 2003 \$0.00 2003 \$0.00 2003 \$0.00 2003 \$0.00 2006 \$0.00 2007 \$0.00 2008 \$0.00 2009 \$0.00						
2006 \$0.01						
2003 \$0.01 1994 \$0.03 1992 \$0.02 1992 \$0.02 1991 \$0.02 1991 \$0.03 2010 \$0.39 2018 \$0.95 2017 \$0.03 2016 \$0.02) 2016 \$0.02) 2016 \$0.02) 2016 \$0.02) 2016 \$0.02) 2016 \$0.02) 2016 \$0.02) 2016 \$0.02) 2016 \$0.02) 2016 \$0.02) 2016 \$0.02) 2016 \$0.02) 2016 \$0.02) 2016 \$0.05 1993 \$0.05 1994 \$0.05 1994 \$0.05 1995 \$0.05 1996 \$0.05 1997 \$0.03 1998 \$0.05 1999 \$0.05 1991 \$0.03 1994 \$0.06 2008 \$0.02 2016 \$0.05 2017 \$0.19 2018 \$1.58 2017 \$0.19 2016 \$0.05 2008 \$0.02 2008 \$0.02 2008 \$0.02 2008 \$0.02 2008 \$0.02 2009 \$0.03 1994 \$0.08 1993 \$0.07 1993 \$0.07 1994 \$0.08 1993 \$0.07 1995 \$0.07 1995 \$0.07 1995 \$0.07 1995 \$0.07 1995 \$0.07 1995 \$0.07 1995 \$0.07 1995 \$0.07 1995 \$0.07 1995 \$0.07 1995 \$0.07 1995 \$0.07 1995 \$0.07 1995 \$0.07 1995 \$0.07 1995 \$0.07 1996 \$0.07 1996 \$0.07 1996 \$0.07 1996 \$0.07 1996 \$0.07 1996 \$0.07 1996 \$0.07 1996 \$0.07 1996 \$0.07 1997 \$0.07 1907 \$0.07 1907 \$0.07 1907 \$0.07 1907 \$0.07 1907 \$0.07 1907 \$0.07 1907 \$0.07 1907 \$0.07 1907 \$0.07 1907 \$0.07 1907 \$0.07 1907 \$						
1994 \$0.03 1997 \$0.02 1991 \$0.02 1991 \$0.02 1991 \$0.02 1991 \$0.02 1991 \$0.03 1993 \$0.52 1991 \$0.03 1991 \$0.03 1991 \$0.39 2019 \$0.39 2018 \$0.95 2017 \$0.03 2016 \$0.02) 2008 \$0.01 2006 \$0.01 2006 \$0.01 2006 \$0.01 2007 \$0.05 1991 \$0.05 1991 \$0.05 1991 \$0.05 1991 \$0.05 1991 \$0.05 1991 \$0.05 1991 \$0.05 1991 \$0.05 1991 \$0.03 1991 \$0.03 1991 \$0.03 1991 \$0.03 1991 \$0.03 1991 \$0.03 1991 \$0.05 1991 \$0.05 1991 \$0.05 1991 \$0.05 1991 \$0.05 1991 \$0.05 1991 \$0.05 1991 \$0.05 1991 \$0.05 1991 \$0.05 1991 \$0.05 2001 \$0.19 2015 \$0.07 2015 \$0.05 2006 \$0.02 2006 \$0.02 2007 \$0.05 2008 \$0.02 2008 \$0.02 2009 \$0.03 1994 \$0.08 1993 \$0.07 1992 \$0.07 1993 \$0.07 1995 \$0.07 190						
1993 \$0.02 1991 \$0.02 1991 \$0.02 1991 \$0.02 1991 \$0.02 1991 \$0.39 2019 \$0.39 2017 \$0.03 2016 \$(\$0.02) 2006 \$0.01 2006 \$0.01 2006 \$0.01 2006 \$0.01 2006 \$0.01 2006 \$0.01 2006 \$0.01 2006 \$0.01 2006 \$0.01 2006 \$0.05 1994 \$0.05 1992 \$0.05 1991 \$0.03 50.05 5991 \$54.17 Totals by Year 2022 \$14.20 2021 \$17.87 2020 \$3.34 2019 \$32.39 2018 \$1.58 2017 \$0.19 2016 \$0.07 2015 \$0.05 2008 \$0.02 2008 \$0.02 2008 \$0.02 2008 \$0.02 2008 \$0.02 2008 \$0.02 2008 \$0.02 2008 \$0.02 2008 \$0.02 2009 \$0.03 1994 \$0.08 1993 \$0.07 1994 \$0.08 1993 \$0.07 1994 \$0.08 1993 \$0.07 1994 \$0.08 1993 \$0.07 1994 \$0.08 1993 \$0.07 1992						
1992 \$0.02 1991 \$0.02 1991 \$0.02 2020 \$0.31 2019 \$0.39 2018 \$0.95 2017 \$0.03 2016 \$(50.02) 2006 \$0.01 2003 \$0.02 2006 \$0.01 2003 \$0.02 2008 \$0.01 2003 \$0.02 2008 \$0.01 2009 \$0.05 1992 \$0.05 1992 \$0.05 1992 \$0.05 1992 \$0.05 1992 \$0.05 1992 \$0.05 1992 \$0.05 1992 \$0.05 1992 \$0.05 1992 \$0.05 1993 \$0.05 1994 \$0.03 1994 \$0.05 2016 \$0.07 2016 \$0.07 2016 \$0.07 2016 \$0.07 2016 \$0.07 2016 \$0.07 2016 \$0.07 2016 \$0.02 2008 \$0.02 2008 \$0.02 2008 \$0.02 2009 \$0.02 2009 \$0.03 1994 \$0.08 1993 \$0.07 1992 \$0.07 1						
1991 \$0.02 \$0.52 \$0.52 \$0.52 \$0.52 \$0.33 \$0.03 \$0.03 \$0.04 \$0.05						
67-6725-27102 Interest Revenue 2021 \$0.52 \$0.31 \$0.95 \$0.39 \$0.31 \$0.95 \$0.95 \$0.07 \$0.03 \$0.02 \$0.31 \$0.05 \$0.00						
2020 \$0.31			67-6725-27102	Interest Revenue		
2019 \$0.39			0. 0.20 2. 102	interest Nevende		
2018 \$0.95 2017 \$0.03 2016 \$0.02 2015 \$0.02 2015 \$0.02 2008 \$0.01 2006 \$0.01 2003 \$0.02 2018 2003 \$0.02 2003 2003 2003 2005 2008 2005 2008 2005 2009						
2017 \$0.03						
2016 (\$0.02)						
2015 (\$0.02) 2008 \$0.01 2006 \$0.01 2003 \$0.02 2008 \$0.01 2003 \$0.02 1994 \$0.05 1992 \$0.05 1992 \$0.05 1991 \$0.03 \$0.02 \$0.05						
2008 \$0.01						
2003 \$0.02 1994 \$0.05 1993 \$0.05 1992 \$0.05 1991 \$0.03 1991 \$0.03 1991 \$0.03 1991 \$0.03 1991 \$0.03 1991 \$0.03 1991 \$0.03 1991 \$0.03 1991 \$0.03 1991 \$0.03 1991 \$0.03 1991 \$0.03 1991 \$0.03 1994 \$0.08 1993 \$0.07 1992					2008	
1994 \$0.05 1993 \$0.05 1992 \$0.05 1991 \$0.03 1991 \$0.03 1991 \$0.03 1991 \$0.03 1991 \$0.03 1991 \$54.17 Fund Total:					2006	\$0.01
\$\frac{1993}{1992}\$\$\$ \$0.05\$\$\$ 1992 \$0.05\$\$\$\$ 1992 \$0.05\$\$\$\$ 1991 \$0.03\$\$\$\$ 67-6725-27103\$\$ Refund Interest Revenue \$2022\$\$\$ \$(\$1.42)\$\$\$ \$\frac{1}{5}\$\$ \$\fr					2003	\$0.02
1992 \$0.05 1991 \$0.03 1992 \$0.05 1991 \$0.03 2022 \$(\$1.42)					1994	
Solid Soli						
Refund Interest Revenue 2022 (\$1.42)						
Fund Total: \$54.17 District Total: \$54.17 Totals by Year: 2022 (\$1.42) 2021 \$17.87 2020 \$3.34 2019 \$32.39 2018 \$1.58 2017 \$0.19 2016 (\$0.07) 2015 (\$0.05) 2008 \$0.02 2008 \$0.02 2006 \$0.02 2003 \$0.03 1994 \$0.08 1993 \$0.07 1992 \$0.07						
District Total: \$54.17			67-6725-27103	Refund Interest Revenue	2022	(\$1.42)
Totals by Year: 2022 (\$1.42) 2021 \$17.87 2020 \$3.34 2019 \$32.39 2018 \$1.58 2017 \$0.19 2016 (\$0.07) 2015 (\$0.05) 2008 \$0.02 2008 \$0.02 2006 \$0.02 2003 \$0.03 1994 \$0.08 1993 \$0.07					Fund Total:	\$54.17
2021 \$17.87 2020 \$3.34 2019 \$32.39 2018 \$1.58 2017 \$0.19 2016 (\$0.07) 2015 (\$0.05) 2008 \$0.02 2008 \$0.02 2003 \$0.03 1994 \$0.08 1993 \$0.07 1992 \$0.07					District Total:	\$54.17
2020 \$3.34 2019 \$32.39 2018 \$1.58 2017 \$0.19 2016 (\$0.07) 2015 (\$0.05) 2008 \$0.02 2006 \$0.02 2003 \$0.03 1994 \$0.08 1993 \$0.07 1992 \$0.07					Totals by Year: 2022	(\$1.42)
2019 \$32.39 2018 \$1.58 2017 \$0.19 2016 (\$0.07) 2015 (\$0.05) 2008 \$0.02 2006 \$0.02 2003 \$0.03 1994 \$0.08 1993 \$0.07 1992 \$0.07					2021	\$17.87
2019 \$32.39 2018 \$1.58 2017 \$0.19 2016 (\$0.07) 2015 (\$0.05) 2008 \$0.02 2006 \$0.02 2003 \$0.03 1994 \$0.08 1993 \$0.07 1992 \$0.07					2020	\$3.34
2017 \$0.19 2016 (\$0.07) 2015 (\$0.05) 2008 \$0.02 2006 \$0.02 2003 \$0.03 1994 \$0.08 1993 \$0.07 1992 \$0.07					2019	
2016 (\$0.07) 2015 (\$0.05) 2008 \$0.02 2006 \$0.02 2003 \$0.03 1994 \$0.08 1993 \$0.07 1992 \$0.07					2018	\$1.58
2015 (\$0.05) 2008 \$0.02 2006 \$0.02 2003 \$0.03 1994 \$0.08 1993 \$0.07 1992 \$0.07					2017	\$0.19
2015 (\$0.05) 2008 \$0.02 2006 \$0.02 2003 \$0.03 1994 \$0.08 1993 \$0.07 1992 \$0.07					2016	(\$0.07)
2008 \$0.02 2006 \$0.02 2003 \$0.03 1994 \$0.08 1993 \$0.07 1992 \$0.07					2015	(\$0.05)
2006 \$0.02 2003 \$0.03 1994 \$0.08 1993 \$0.07 1992 \$0.07						
2003 \$0.03 1994 \$0.08 1993 \$0.07 1992 \$0.07						
1994 \$0.08 1993 \$0.07 1992 \$0.07						
1993 \$0.07 1992 \$0.07						
1992 \$0.07						
1001 40.00					1991	\$0.05





	count	Description	Year	Period Revenue
MCKENZIE PALISAD	ES WATER SUPPLY CO	DRP		
67-6727 N	ICKENZIE PALISADES	WATER SUPPLY CORP		
67-	6727-27101	Revenue	2021	\$8.79
			2020	\$1.55
			2019	\$16.18
			2018	\$0.32
			2017	\$0.09
			2016	(\$0.02
			2015	(\$0.01)
			2006	\$0.01
			2003	\$0.01
			1994	\$0.02
			1993	\$0.02
			1992	\$0.01
			1991	\$0.01
67-	6727-27102	Interest Revenue	2021	\$0.24
			2020	\$0.12
			2019	\$0.20
			2018	\$0.50
			2017	\$0.02
			2016	(\$0.01)
			2015	(\$0.01)
			2006	\$0.01
			2003	\$0.01
			1994	\$0.03
			1993	\$0.03
			1992	\$0.03
			1991	\$0.02
67-	6727-27103	Refund Interest Revenue	2022	(\$0.75)
			Fund Total:	\$27.42
73-6727 V	VATER DISTRICT BONI	RETIREMENT		
73-	6727-27101	Revenue	1994	\$0.01
			1993	\$0.01
			1992	\$0.01
73-	6727-27102	Interest Revenue	1994	\$0.01
			1993	\$0.01
			1992	\$0.01
			1991	\$0.01
				

LANE COUNTY

Fund Revenue Distribution For Period From 07-01-2022 To 07-31-2022

istrict	Fund	Account	Description	Year	Period Revenue
			District	Total:	\$27.49
			Totals by Year:	2022	(\$0.75)
				2021	\$9.03
				2020	\$1.67
				2019	\$16.38
				2018	\$0.82
				2017	\$0.11
				2016	(\$0.03)
				2015	(\$0.02)
				2006	\$0.02
				2003	\$0.02
				1994	\$0.07
				1993	\$0.07
				1992	\$0.06
					·

1991

\$0.04





District	Fund	Account	Description	Year	Period Revenue
RAINBO	W WATE	R & FIRE DISTRICT			
	67-6735	RAINBOW WATER & FIRE DISTRICT			
		67-6735-27101	Revenue	2021	\$2,073.14
				2020	\$366.42
				2019	\$3,875.56
				2018	\$80.68
				2017	\$20.19
				2016	(\$5.54)
				2015	(\$4.35)
				2014	\$0.34
				2013	\$0.18
				2012	\$0.30
				2010	\$0.03
				2009	\$0.28
				2008	\$1.76
				2007	\$0.04
				2006	\$1.26
				2003	\$1.62
				2001	\$0.42
				1999	\$0.33
				1994	\$2.34
				1993	\$1.70
				1992	\$1.64
				1991	\$1.10
		67-6735-27102	Interest Revenue	2021	\$60.80
				2020	\$37.58
				2019	\$47.98
				2018	\$115.48
				2017	\$5.39
				2016	(\$1.38)
				2015	(\$1.25)
				2014	\$0.20
				2013	\$0.11
				2012	\$0.21
				2010	\$0.02
				2009	\$0.25
				2008	\$1.76
				2007	\$0.05
				2006	\$1.39
				2003	\$2.14
				2001	\$0.62
				1994	\$4.61
				1993	\$3.46 \$3.47
				1992	\$3.47 \$3.20
		67-6735-27103	Refund Interest Revenue	1991 2022	\$2.39 (\$172.72)
		5. 5. 60 27 166	residing interest revenue		-
				Fund Total:	\$6,532.00



District Fund Year **Period Revenue** Account Description **District Total:** \$6,532.00 Totals by Year: 2022 (\$172.72) 2021 \$2,133.94 2020 \$404.00 2019 \$3,923.54 2018 \$196.16 2017 \$25.58 2016 (\$6.92) 2015 (\$5.60) 2014 \$0.54 2013 \$0.29 2012 \$0.51 2010 \$0.05 2009 \$0.53 2008 \$3.52 2007 \$0.09 2006 \$2.65 2003 \$3.76

\$1.04

\$0.33

\$6.95

\$5.16

\$5.11

\$3.49

2001

1999

1994

1993

1992

1991





District	Fund	Account	Description	Year	Period Revenue
RIVER F	ROAD WA	ATER DISTRICT			
	67-6740	RIVER ROAD WATER DISTRICT			
		67-6740-27101	Revenue	2021	\$1,382.89
				2020	\$245.74
				2019	\$2,597.32
				2018	\$55.49
				2017	\$13.55
				2016	(\$3.68)
				2015	(\$2.86)
				2014	\$0.24
				2013	\$0.12
				2012	\$0.20
				2010	\$0.02
				2009	\$0.19
				2008	\$1.23
				2007	\$0.03
				2006	\$1.02
				2003	\$1.30
				2001	\$0.34
				1999	\$0.27
				1994	\$2.93
				1993	\$2.65
				1992	\$2.47
				1991	\$1.71
		67-6740-27102	Interest Revenue	2021	\$40.53
				2020	\$25.20
				2019	\$32.15
				2018	\$79.40
				2017	\$3.60
				2016	(\$0.93)
				2015	(\$0.81)
				2014	\$0.14
				2013	\$0.08
				2012	\$0.14
				2010	\$0.02
				2009	\$0.17
				2008	\$1.21
				2007	\$0.03
				2006	\$1.12
				2003	\$1.72
				2001	\$0.52
				1994	\$5.77
				1993	\$5.39
				1992	\$5.21
				1991	\$3.73
		67-6740-27103	Refund Interest Revenue	2022	(\$118.77)
				Fund Total:	\$4,388.79

LANE COUNTY



Fund Revenue Distribution For Period From 07-01-2022 To 07-31-2022

District Fund Year **Period Revenue** Account Description **District Total:** \$4,388.79 Totals by Year: 2022 (\$118.77) 2021 \$1,423.42 2020 \$270.94 2019 \$2,629.47 2018 \$134.89 2017 \$17.15 2016 (\$4.61) 2015 (\$3.67)2014 \$0.38 2013 \$0.20 2012 \$0.34 2010 \$0.04 2009 \$0.36 2008 \$2.44 2007 \$0.06 2006 \$2.14

\$3.02

\$0.86

\$0.27

\$8.70

\$8.04

\$7.68

\$5.44

2003

2001

1999

1994

1993

1992

1991





District	Fund	Account	Description		Year	Period Revenue
SHANGE	RI LA WA	TER DISTRICT				
	67-6900	SHANGRI LA WATER DISTRICT				
		67-6900-27101	Revenue		2021	\$74.42
					2020	\$13.15
					2019	\$140.21
					2018	\$2.98
					2017	\$0.72
					2016	(\$0.21)
					2015	(\$0.16)
					2014	\$0.01
					2013	\$0.01
					2012	\$0.01
		67-6900-27102	Interest Revenue		2021	\$2.16
					2020	\$1.36
					2019	\$1.76
					2018	\$4.27
					2017	\$0.19
					2016 2015	(\$0.06) (\$0.04)
					2013	\$0.01
		67-6900-27103	Refund Interest Revenue		2012	(\$6.36)
		07-0900-27 103	Refulld litterest Revenue			
				Fund	Total:	\$234.43
				District	Total:	\$234.43
				Totals by Year:	2022	(\$6.36)
					2021	\$76.58
					2020	\$14.51
					2019	\$141.97
					2018	\$7.25
					2017	\$0.91
					2016	(\$0.27)
					2015	(\$0.20)
					2014	\$0.01
					2013	\$0.01
					2012	\$0.02

Account



District Fund

Fund Revenue Distribution For Period

From 07-01-2022 To 07-31-2022

Description

Repor	t Total:	\$1,473,276.34
Totals by Year:	2022	(\$1,148,534.95)
	2021	\$833,557.39
	2020	\$168,302.31
	2019	\$1,461,387.92
	2018	\$123,527.55
	2017	\$11,154.08
	2016	(\$2,977.82)
	2015	(\$2,492.76)
	2014	\$683.53
	2013	\$150.00
	2012	\$250.00
	2011	\$72.14
	2010	\$27.86
	2009	\$300.00
	2008	\$1,968.47
	2007	\$63.72
	2006	\$1,697.95
	2003	\$2,261.16
	2001	\$637.29
	1999	\$100.00
	1994	\$5,383.09
	1993	\$5,534.82
	1992	\$5,696.19
	1991	\$4,526.40

Year

Period Revenue

(End of Report)